

Tertiary Education Commission Te Amorangi Mātauranga Matua

### All Private Training Establishments

### Year: 2009



# Successful Completion of **Courses**

Level 1-2	* %
Level 3-4	69%
Level 5-6	73%
Level 7-8	84%

nformation not available at this level

This measure shows the proportion of courses in a given year that are successfully completed.

About Private Training Establishments

#### Completion of Qualifications

Level 1-2	* %
Level 3-4	65%
Level 5-6	69%
Level 7-8	91%
Level 9-10	95%
*Information not av	ailable at this level

This measure shows the proportion of students in a given year who complete a qualification.

	ogression to Level Study
Level 1 Level 2 Level 3	* % * % 30%
Level 4	21%

\*Information not available at this level

This measure shows the proportion of students in a given year who progress to study at a higher level after completing a qualification at levels 1-4.

Students <b>Retained</b>	in Study
Level 1-2	* %
Level 3-4	52%
Level 5-6	68%
Level 7-8	73%
Level 9-10	73%
*Information not available	at this level

This measure shows the proportion of students in a given year who complete a qualification or re-enrol at the same tertiary education organisation in the following year.

	ì
The TEC funds 199 individual Private Training Establishments	
through its Student Achievement Component fund. These	
organisations range in size from those receiving funding for fewer	
than 20 to those receiving funding for over 1,500 equivalent	
full-time student places. The details in this document are only about	
Student Achievement Component funded provision.	

In many cases, Private Training Establishments also receive other TEC or Government funding. This, along with the differences in size means that meaningful comparison between Private Training Establishments can be difficult.

The type of students at a specific Private Training Establishment will influence its performance as well as the quality of the provision. For example, part-time and extra-mural students often have work or family commitments and cannot devote as much time and energy to their studies. They may also have different study goals.

### Government expectations of Private Training Establishments

The Government expects Private Training Establishments to:

- Enable students to complete high-quality qualifications that lead to employment or higher-level education
- Deliver tailored learning opportunities, such as marae and iwibased provision and Pasifika learning environments
- Provide specialised qualifications and training

#### **Tertiary Education Strategy**

The Tertiary Education Strategy calls for better performance from the tertiary education sector as well as raising achievement for all learners under 25, and for Māori and Pacific learners.

Context					
Number of students in	total:		47,715		
Number of equivalent full- time student places:			27,878		
Student ethnicity*		Level of study			
European	52%	Level 1-2	0%		
Māori	26%	Level 3-4	58%		
Pacific	17%	Level 5-6	28%		
Asian	11%	Level 7-8	11%		
Other	4%	Level 9-10	1%		

\*Total may exceed 100% as some students identify with more than one ethnicity.



www.tec.govt.nz

Year: 2009

**Organisation Type: Private Training Establishment** 

### Ecumenical Board of Theological Studies



This measure shows the proportion of courses in a given year that are successfully completed.

This measure shows the proportion of students in a given year who complete a qualification.

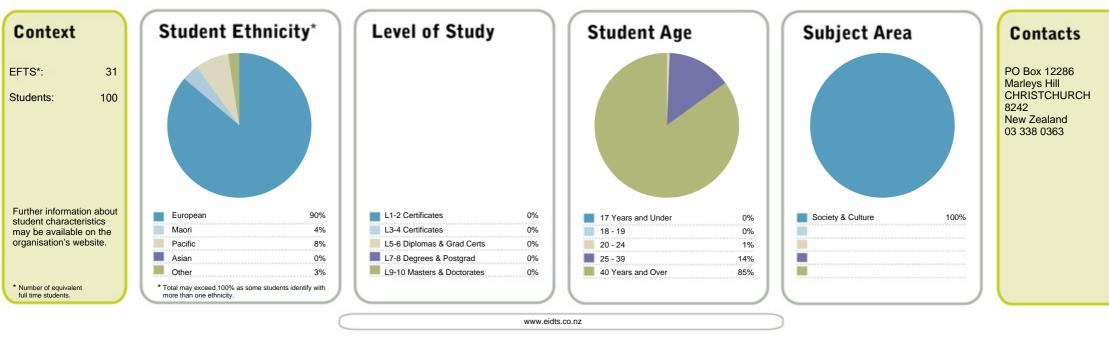
myne	r Level S	Juan
Level 1 - 4 Study	Level 1	
	Level 2	
	Level 3	*
	Level 4	

dant Duanuant

This measure shows the proportion of students in a given year who progress to study at a higher level after completing a qualification at levels 1 - 4.

Student Retai	ts i <b>ned in S</b> i	tudy
All Levels of Study	Level 1-2	
	Level 3-4	
<b>2C</b> 0/	Level 5-6	
35%	Level 7-8	

This measure shows the proportion of students in a given year that complete a qualification or re-enrol at the same tertiary education organisation in the following year.



Completion of

This measure shows the proportion of students in a given year

who complete a qualification.

Qualifications



www.tec.govt.nz

### **Ecumenical Board of Theological Studies**

Successful Completion of Courses

of

Median: 74%

This measure shows the proportion of courses in a given year that are successfully completed.

		iouiun.	1470		
1	EDENZ Colleges Ltd		100%	1	A
1	Manaakitanga Aotearoa Charitable Trust		100%	1	A
5	South Pacific Bible College		99%	1	A
6	Land Based Training Ltd		98%	1	A
7	Tipu Ora Charitable Trust		98%	1	A
8	College of Law New Zealand Limited		98%	1	С
9	Eastwest College of Intercultural Studie		97%	1	E
10	Peter Minturn Goldsmith School Limited		97%	1	Н
11	New Zealand College of Chiropractic		97%	1	L
12	NZ Training Centre		97%	1	Ν
13	NZ School of Outdoor Studies Limited		96%	1	Ν
14	The New Zealand Film & Television School		95%	1	Ν
15	Occupational Safety Management (NZ) Ltd		95%	1	Ρ
16	South Seas Film and Television School		94%	1	S
17	Rangi Ruru Early Childhood College		93%	1	Т
18	Blueprint Centre For Learning		93%	1	Т
19	Air New Zealand Ltd (People Devt & Trng)		92%	1	Т
20	Mr Barber Ltd		92%	1	Т
21	NZ Inst of Electrolysis & Beauty Therapy		92%	1	V
22	ACTS Auckland City Training School		92%	21	A
23	Good Shepherd College - Te Hepara Pai		92%	22	Р



# Organisation Type: Private Training Establishment

Median: 20%

Year: 2009



This measure shows the proportion of students in a given year who progress to study at a higher level after completing a qualification at levels 1 - 4.

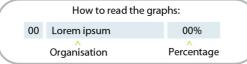
1	Pacific Training Institute	100%	
1	Peter Minturn Goldsmith School Limited	100%	
3	AMES Training & Resource Centre Limited	85%	
4	Manaakitanga Aotearoa Charitable Trust	83%	
5	Hungry Creek Art And Crafts School	73%	
6	Natcoll Design Technology	71%	
7	Whitecliffe College of Arts and Design	69%	
8	Hair to Train	67%	
8	Palmerston North School of Design	67%	
10	Alphacrucis Limited	66%	
11	New Zealand Tertiary College	65%	
12	Learning Post Limited	62%	
13	Martin-Hautus Pacific Peoples Inst	60%	
14	Taranaki Educare Training Trust	57%	
15	Te Wananga Takiura	56%	
16	International Travel College of NZ	53%	
17	Sir George Seymour College	50%	
18	AIS St Helens	50%	
18	Laidlaw College	50%	
18	Te Kura Motuhake O Te Ataarangi	50%	
21	Fairview Educational Services Limited	47%	



This measure shows the proportion of students in a given year that complete a qualification or re-enrol at the same tertiary education organisation in the following year.

Median: 66%

0%	1	Manaakitanga Aotearoa Charitable Trust	100%
0%	1	RuralTec Ltd	100%
5%	1	Taranaki Educare Training Trust	100%
3%	5	Trade Education	97%
3%	6	The New Zealand Film & Television School	96%
1%	7	Elliott Hairdressing Training Centre	96%
9%	8	Peter Minturn Goldsmith School Limited	95%
7%	9	Air New Zealand Ltd (People Devt & Trng)	94%
7%	10	EDENZ Colleges Ltd	94%
6%	11	Faith Bible College	93%
5%	12	Excel Ministries Schl of Performing Arts	92%
2%	13	South Pacific Bible College	92%
0%	14	The New Zealand School of Radio	91%
7%	15	South Seas Film and Television School	91%
6%	16	Wellington School of Beauty 2005 Ltd	90%
3%	17	New Zealand College of Chiropractic	90%
0%	18	Computer Power Institute	89%
0%	19	Te Kura Motuhake O Te Ataarangi	88%
0%	20	Sir Edmund Hillary Outdoor Pursuits	88%
0%	21	Blueprint Centre For Learning	87%
7%	22	College of Law New Zealand Limited	87%





www.tec.govt.nz

### **Ecumenical Board of Theological Studies**

Madian. 740/

#### Successful Completion of Courses

This measure shows the proportion of courses in a given year that are successfully completed.

	Med	ian: 7	4%		
24	New Zealand College of Chinese Medicine	g	1%	23	Ma
25	Pacific Intl Hotel Mgmt School	g	1%	24	Mr
26	New Zealand Institute of Education 2007	g	1%	25	Th
27	Te Ata Hou Trust	g	0%	26	NZ
28	Kyrewood Equestrian Centre	g	0%	27	Ru
29	Sir Edmund Hillary Outdoor Pursuits	g	0%	28	Ne
30	Carey Baptist College	g	0%	29	Ne
31	Advance Training Centres Limited	g	0%	30	De
32	Travel Careers and Training Limited	8	9%	31	Co
33	Alpha Training and Development Centre	8	9%	32	Blu
34	Mahurangi Technical Institute	8	9%	33	Life
35	Airways Training Centre	8	8%	34	Ky
36	ACE Training Limited	8	8%	35	Ea
37	Ellipse Institute	8	8%	36	AC
38	WellCare Education Ltd	8	8%	37	Ne
39	The New Zealand School of Radio	8	8%	38	Ph
40	New Zealand Tertiary College	8	7%	39	So
41	Design and Arts College of New Zealand	8	7%	40	Inte
42	Sir George Seymour College	8	7%	41	We
43	Whitecliffe College of Arts and Design	8	6%	42	Fa
44	National School of Aesthetics	8	6%	43	Elli



#### Completion of Qualifications

This measure shows the proportion of students in a given year who complete a qualification.

		Median:	71%
23	Manaakitanga Aotearoa Charitable Trust		98%
24	Mr Barber Ltd		98%
25	The New Zealand Film & Television School		98%
26	NZ Inst of Electrolysis & Beauty Therapy		96%
27	RuralTec Ltd		95%
28	Nelson Technical Institute Ltd		94%
29	New Zealand School of Education Limited		94%
30	Design and Arts College of New Zealand		94%
31	Corporate Academy Group		93%
32	Blueprint Centre For Learning		93%
33	Lifeway College		93%
34	Kyrewood Equestrian Centre		93%
35	Eastwest College of Intercultural Studie		92%
36	ACTS Auckland City Training School		92%
37	New Zealand Radio Training School		92%
38	Phlair International College		91%
39	South Seas Film and Television School		91%
40	International Pacific College		90%
41	WellCare Education Ltd		89%
42	Faith Bible College		89%
43	Elliott Hairdressing Training Centre		89%

# Organisation Type: Private Training Establishment

Year: 2009



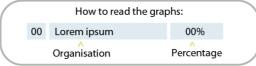
This measure shows the proportion of students in a given year who progress to study at a higher level after completing a qualification at levels 1 - 4.

		moulain	2070		
22	Design and Arts College of New Zealand		44%	23	Pacific Ir
24	ATC New Zealand		42%	25	Sir Geor
25	Rapu Ki Rua Institute		42%	26	Corporat
26	Academy of Diving Trust		42%	27	The Hair
27	Ministry Training College of NZ		41%	28	AMES T
28	BEST Pacific Institute of Education		40%	29	Samala I
29	Mara Marketing Ltd		40%	30	Wellingto
30	New Zealand Welding School		39%	31	New Zea
31	Servilles Academy of Hairdressing		39%	32	Rangi Ru
32	NZ Institute of Sport		38%	33	Natcoll D
33	Agriculture New Zealand		38%	34	Travel C
34	Cut Above Academy		36%	35	New Zea
35	Turanga Ararau		34%	36	Ardmore
36	New Zealand Management Academies Ltd		34%	36	New Zea
37	Workforce Development Limited		34%	38	NZ Scho
38	Advance Training Centres Limited		33%	39	Internatio
38	Education & Training Consultants		33%	39	NZ Train
38	The Professional Bar & Restaurant School		33%	41	Media D
42	Academy New Zealand - Group		33%	42	CPS Tra
43	Waikato School of Hairdressing Limited		32%	43	Horowhe
44	Training For You Ltd		31%	44	Kyrewoo



This measure shows the proportion of students in a given year that complete a qualification or re-enrol at the same tertiary education organisation in the following year.

Median:	20%			Median:	66%
	44%	23	Pacific Intl Hotel Mgmt School		86%
	42%	25	Sir George Seymour College		86%
	42%	26	Corporate Academy Group		86%
	42%	27	The Hairdressing College		85%
	41%	28	AMES Training & Resource Centre Limited		85%
	40%	29	Samala Robinson Academy		85%
	40%	30	Wellington Nannies College Limited		85%
	39%	31	New Zealand College of Chinese Medicine		85%
	39%	32	Rangi Ruru Early Childhood College		85%
	38%	33	Natcoll Design Technology		84%
	38%	34	Travel Careers and Training Limited		84%
	36%	35	New Zealand Tertiary College		84%
	34%	36	Ardmore Flying School Ltd		84%
	34%	36	New Zealand Skydiving School Ltd		84%
	34%	38	NZ School of Acupuncture & TCM		84%
	33%	39	International Pacific College		83%
	33%	39	NZ Training Centre		83%
	33%	41	Media Design School Limited		83%
	33%	42	CPS Training		83%
	32%	43	Horowhenua Learning Centre		82%
	31%	44	Kyrewood Equestrian Centre		82%



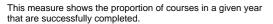


www.tec.govt.nz

### **Ecumenical Board of Theological Studies**

Madian, 740/

Successful Completion of Courses



	Median	: 74%		
45	Whitireia Performing Arts Company	86%	44	Inter
46	New Zealand Radio Training School	86%	45	Pete
47	Porse ECE Training (NZ) Ltd	86%	45	The
48	Solomon Group	86%	47	New
49	Excel Ministries Schl of Performing Arts	86%	48	The
50	North Shore International Academy	85%	49	Coll
51	Queenstown Resort College	85%	50	Nati
52	Bethlehem Tertiary Institute	85%	51	Wail
53	NZ School of Acupuncture & TCM	85%	52	Solo
54	South Pacific College of Natural Therapy	85%	53	Com
55	Wellington Nannies College Limited	84%	54	ACE
56	New Zealand Institute of Fashion Tech	84%	55	Ash
57	Faith Bible College	83%	56	Te A
58	Pathways College of Bible & Mission	83%	57	Airw
59	Taranaki Educare Training Trust	83%	58	Tect
60	Phlair International College	82%	59	Pors
61	Ashton Warner Nanny Academy	82%	60	Ran
62	Te Wananga Takiura	82%	61	Med
63	Academy New Zealand - Group	82%	62	Well
64	Aperfield Montessori Trust	82%	63	Aca
65	Canterbury College of Natural Medicine	82%	64	Alph



# Completion of **Qualifications**

This measure shows the proportion of students in a given year who complete a qualification.

		meulan.	/ 1 /0
44	International College of Camille		89%
45	Peter Minturn Goldsmith School Limited		88%
45	The New Zealand School of Radio		88%
47	New Zealand Career College Limited		87%
48	The Hairdressing College		87%
49	College of Law New Zealand Limited		86%
50	National School of Aesthetics		86%
51	Waikato Centre for Herbal Medicine Ltd		86%
52	Solomon Group		86%
53	Community Colleges New Zealand Ltd		85%
54	ACE Training Limited		85%
55	Ashton Warner Nanny Academy		84%
56	Te Ata Hou Trust		83%
57	Airways Training Centre		83%
58	Tectra Limited		83%
59	Porse ECE Training (NZ) Ltd		83%
60	Rangi Ruru Early Childhood College		83%
61	Media Design School Limited		82%
62	Wellington Nannies College Limited		82%
63	Academy New Zealand - Group		82%
64	Alpha Training and Development Centre		82%

### Organisation Type: Private Training Establishment

Year: 2009



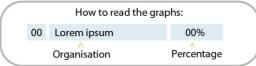
This measure shows the proportion of students in a given year who progress to study at a higher level after completing a qualification at levels 1 - 4.

		noulain	2070		
45	ACTS Auckland City Training School		31%	44	Land Based
46	New Zealand Institute of Fashion Tech		31%	44	NZ Inst of Ele
47	Going Places		31%	47	Whitecliffe C
48	Winters the School of Hairdressing		30%	48	Queenstown
49	Advanced Training Academy Limited		29%	49	Advanced Tr
50	Practical Education Institute Ltd		29%	50	Eastwest Co
51	Anamata		29%	51	The Nanny C
52	Action Adventure		28%	52	Academy Ne
53	Phlair International College		28%	53	ACE Training
55	Quality Education		28%	54	Design and A
56	Excel Ministries Schl of Performing Arts		27%	55	Lotus Holistic
57	Corporate Academy Group		27%	56	New Zealand
58	Agribusiness Training Limited		26%	57	Ministry Train
59	Waikato Institute of Education		26%	58	National Sch
60	EOS Computer Training Limited		26%	59	New Zealand
61	Directions Appearance Technology Trng		25%	60	Phlair Interna
61	IT Training Limited		25%	61	Ashton Warn
61	Metro Training Services Limited		25%	62	Agriculture N
61	The New Zealand School of Radio		25%	63	Tipu Ora Cha
65	Naturopathic College of N Z Ltd		25%	64	Gestalt Instit
65	Polyethnic Institute of Studies		25%	65	Hungry Cree



This measure shows the proportion of students in a given year that complete a qualification or re-enrol at the same tertiary education organisation in the following year.

Median:	20%		N	ledian:	66%
	31%	44	Land Based Training Ltd		82%
	31%	44	NZ Inst of Electrolysis & Beauty Therapy		82%
	31%	47	Whitecliffe College of Arts and Design		82%
	30%	48	Queenstown Resort College		82%
	29%	49	Advanced Training Academy Limited		81%
	29%	50	Eastwest College of Intercultural Studie		81%
	29%	51	The Nanny Centre New Zealand Limited		81%
	28%	52	Academy New Zealand - Group		80%
	28%	53	ACE Training Limited		80%
	28%	54	Design and Arts College of New Zealand		80%
	27%	55	Lotus Holistic Centre		80%
	27%	56	New Zealand Radio Training School		79%
	26%	57	Ministry Training College of NZ		78%
	26%	58	National School of Aesthetics		78%
	26%	59	New Zealand School of Education Limited		78%
	25%	60	Phlair International College		78%
	25%	61	Ashton Warner Nanny Academy		78%
	25%	62	Agriculture New Zealand		78%
	25%	63	Tipu Ora Charitable Trust		77%
	25%	64	Gestalt Institute of NZ		76%
	25%	65	Hungry Creek Art And Crafts School		75%



Median: 71%



www.tec.govt.nz

### **Ecumenical Board of Theological Studies**

#### Successful Completion of nurses

Median: 74%

This measure shows the proportion of courses in a given year that are successfully completed.

		wedian:	74%		
66	Ardmore Flying School Ltd		82%	65	s
67	Techtorium NZ Institute of Info Tech		81%	66	R
68	Samala Robinson Academy		81%	67	s
69	Horowhenua Learning Centre		81%	68	Е
70	Taruna College		81%	69	Ν
71	Media Design School Limited		81%	70	Е
72	Wellpark College of Natural Therapies		80%	71	A
73	Corporate Academy Group		80%	72	Т
74	Tectra Limited		80%	73	н
75	Pacific Training Institute		80%	74	Ν
76	AMES Training & Resource Centre Limited		80%	75	Т
77	Agriculture New Zealand		79%	76	Т
78	DAS Training Solutions Limited		79%	77	т
79	Lotus Holistic Centre		79%	78	Ν
80	AIS St Helens		79%	79	С
81	Hungry Creek Art And Crafts School		79%	80	Ν
82	Freelance Animation School Limited		79%	81	Ν
83	Laidlaw College		79%	82	т
84	Sues Unlimited		78%	83	Ν
85	New Zealand School of Education Limited		78%	84	н
86	Academy of Diving Trust		78%	85	A



#### Completion of Qualifications

This measure shows the proportion of students in a given year who complete a qualification.

		meulan.	/ 1 /0
65	Sir George Seymour College		82%
66	Rapu Ki Rua Institute		81%
67	Samala Robinson Academy		81%
68	Excel Ministries Schl of Performing Arts		80%
69	Netcor Campus (NZ Education & Tourism)		80%
70	Eastbay Rural Ed Activities Prog (REAP)		80%
71	Advance Training Centres Limited		80%
72	The New Zealand College of Massage		80%
73	Hungry Creek Art And Crafts School		80%
74	Ministry Training College of NZ		80%
75	The College of Future Learning NZ		79%
76	Taruna College		79%
77	Training For You Ltd		78%
78	New Zealand Tertiary College		78%
79	Computer Power Institute		78%
80	Natcoll Design Technology		77%
81	New Zealand Institute of Fashion Tech		77%
82	Travel Careers and Training Limited		77%
83	New Zealand Institute of Education 2007		76%
84	Hair to Train		76%
85	Agriculture New Zealand		76%

# Organisation Type: Private Training Establishment

Year: 2009



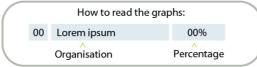
This measure shows the proportion of students in a given year who progress to study at a higher level after completing a qualification at levels 1 - 4.

		Median:	20%		
67	Tectra Limited		24%	66	Sc
68	Quantum Learning NZ Ltd		23%	67	Alp
69	Aronui Technical Training Centre		22%	68	Pc
70	Northern Business College (Head Office)		22%	69	Mr
71	Raffles College of Design and Commerce		21%	70	W
72	The Hairdressing College		21%	71	NZ
73	Sir Edmund Hillary Outdoor Pursuits		21%	72	Ca
74	National College of Security Personnel		20%	73	BE
74	Solomon Group		20%	74	Ac
74	The Hairdressing Academy Ltd		20%	75	NZ
78	Avonmore Tertiary Academy		19%	76	Al
79	The Nanny Centre New Zealand Limited		19%	77	Lif
80	Electec National College of Technology		18%	78	W
80	Te Ata Hou Trust		18%	79	Ne
82	EDENZ Colleges Ltd		17%	80	He
83	Ashton Warner Nanny Academy		17%	81	Vir
83	Eastbay Rural Ed Activities Prog (REAP)		17%	82	No
85	RuralTec Ltd		16%	83	Ma
86	Mahurangi Technical Institute		16%	84	Ca
87	Stotts Cengage Education		16%	85	Tu
88	DAS Training Solutions Limited		16%	86	NZ



This measure shows the proportion of students in a given year that complete a qualification or re-enrol at the same tertiary education organisation in the following year.

6			Median:	66%
ó	66	South Pacific College of Natural Therapy		75%
ó	67	Alpha Training and Development Centre		75%
ó	68	Porse ECE Training (NZ) Ltd		75%
ó	69	Mr Barber Ltd		75%
ó	70	WellCare Education Ltd		74%
ó	71	NZ School of Food & Wine		74%
ó	72	Canterbury College of Natural Medicine		74%
ó	73	BEST Pacific Institute of Education		73%
ó	74	Academy of Diving Trust		73%
ó	75	NZ Graduate School of Education		72%
ó	76	AIS St Helens		72%
ó	77	Lifeway College		72%
ó	78	Wellpark College of Natural Therapies		72%
ó	79	Netcor Campus (NZ Education & Tourism)		72%
ó	80	Headquarters Hairdressing Academy		71%
ó	81	Vineyard College		71%
ó	82	Northern Business College (Head Office)		71%
ó	83	Mahurangi Technical Institute		71%
ó	84	Carey Baptist College		71%
ó	85	Turanga Ararau		70%
ó	86	NZ College of Early Childhood Education		70%



Median: 71%



www.tec.govt.nz

### **Ecumenical Board of Theological Studies**

Median: 74%

Successful Completion of nurses

This measure shows the proportion of courses in a given year that are successfully completed.

	Media	an: 74%	<i>/</i> o		
87	Anamata	789	%	86	The N
88	Ministry Training College of NZ	789	%	87	NZ So
89	Rapu Ki Rua Institute	779	%	88	New 2
90	Hair to Train	779	%	89	DAS
91	Lifeway College	779	6	90	Aroma
92	Premier Hairdressing College	779	%	91	New 2
93	RuralTec Ltd	779	6	92	South
94	NZ College of Early Childhood Education	779	%	93	Premi
95	Martin-Hautus Pacific Peoples Inst	769	6	94	Viney
96	Natcoll Design Technology	769	%	95	Turan
97	Electec National College of Technology	769	6	96	Auckl
98	MSL Training Limited	769	%	97	Aronu
99	ATC New Zealand	75%	%	98	Aperfi
100	Community Colleges New Zealand Ltd	75%	%	99	MSL -
101	Aronui Technical Training Centre	749	6 1	00	Electe
102	Agribusiness Training Limited	749	6 1	01	Acade
103	Alphacrucis Limited	749	6 1	02	Head
104	NZ Institute of Sport	749	% 1	03	NZ G
105	The Learning Connexion Ltd	749	6 1	04	NZ So
106	Raffles College of Design and Commerce	749	6 1	05	Sues
107	Palmerston North School of Design	749	6 1	06	Intern



#### Completion of Qualifications

This measure shows the proportion of students in a given year who complete a qualification.

		wedian:	71%
86	The Nanny Centre New Zealand Limited		75%
87	NZ School of Outdoor Studies Limited		75%
88	New Zealand Management Academies Ltd		75%
89	DAS Training Solutions Limited		75%
90	Aromaflex International Aromatherapy Sch		74%
91	New Zealand College of Chinese Medicine		74%
92	South Pacific College of Natural Therapy		74%
93	Premier Hairdressing College		73%
94	Vineyard College		73%
95	Turanga Ararau		73%
96	Auckland Hotel & Chefs Training School		72%
97	Aronui Technical Training Centre		72%
98	Aperfield Montessori Trust		72%
99	MSL Training Limited		71%
100	Electec National College of Technology		71%
101	Academy of Diving Trust		71%
102	Headquarters Hairdressing Academy		70%
103	NZ Graduate School of Education		70%
104	NZ School of Food & Wine		70%
105	Sues Unlimited		70%
106	International Travel College of NZ		69%

#### Organisation Type: Private Training Establishment Year: 2009



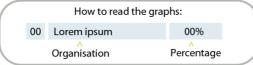
This measure shows the proportion of students in a given year who progress to study at a higher level after completing a qualification at levels 1 - 4.

	Wod	an.	2070		
89	Vineyard College		16%	87	Aron
90	Adventure Education Limited		15%	88	Te W
91	Aromaflex International Aromatherapy Sch		14%	89	Rapu
91	Crown Institute of Studies		14%	90	New
91	Institute of Applied Learning Limited		14%	91	Taru
94	The New Zealand College of Massage		14%	92	North
95	Occupational Safety Management (NZ) Ltd		14%	93	The I
96	Horowhenua Learning Centre		14%	94	Bethl
97	Headquarters Hairdressing Academy		13%	95	Hair
97	NZ School of Food & Wine		13%	96	G an
99	Tipu Ora Charitable Trust		13%	97	Freel
100	Lifeway College		13%	98	Cut A
100	Te Roopu a lwi o Te Arawa		13%	98	Solor
102	MSL Training Limited		12%	100	NZ S
103	Waikato Institute for Leisure & Sport		12%	101	New
104	New Zealand Institute of Education 2007		12%	102	Elect
105	Netcor Campus (NZ Education & Tourism)		11%	103	Interr
106	Auckland Hotel & Chefs Training School		11%	104	New
106	Wellington Nannies College Limited		11%	105	Fairv
108	Ag Challenge Ltd		11%	106	Laid
109	Samala Robinson Academy		11%	107	ATC



This measure shows the proportion of students in a given year that complete a qualification or re-enrol at the same tertiary education organisation in the following year.

Median:	20%			Median:	66%
	16%	87	Aronui Technical Training Centre		70%
	15%	88	Te Wananga Takiura		70%
	14%	89	Rapu Ki Rua Institute		70%
	14%	90	New Zealand Institute of Fashion Tech		69%
	14%	91	Taruna College		69%
	14%	92	Northland Hairdressing Training School		68%
	14%	93	The New Zealand College of Massage		67%
	14%	94	Bethlehem Tertiary Institute		67%
	13%	95	Hair to Train		67%
	13%	96	G and H Training Limited		67%
	13%	97	Freelance Animation School Limited		67%
	13%	98	Cut Above Academy		67%
	13%	98	Solomon Group		67%
	12%	100	NZ School of Outdoor Studies Limited		66%
	12%	101	New Zealand Institute of Education 2007		66%
	12%	102	Electec National College of Technology		66%
	11%	103	International Travel College of NZ		66%
	11%	104	New Zealand Career College Limited		65%
	11%	105	Fairview Educational Services Limited		65%
	11%	106	Laidlaw College		65%
	11%	107	ATC New Zealand		65%



Median: 71%



www.tec.govt.nz

### **Ecumenical Board of Theological Studies**

Successful Completion of



This measure shows the proportion of courses in a given year that are successfully completed.

	Med	dian:	74%		
108	The Nanny Centre New Zealand Limited		73%	107	IT Training
109	Waikato Centre for Herbal Medicine Ltd		73%	108	NZ Institute
110	Vineyard College		73%	109	Lotus Holis
111	Headquarters Hairdressing Academy		73%	110	Queenstow
112	Eastbay Rural Ed Activities Prog (REAP)		73%	112	Cut Above
113	Elite International		73%	113	Techtorium
114	NZ Graduate School of Education		72%	114	Elite Intern
115	International Pacific College		72%	115	BEST Paci
116	Auckland Hotel & Chefs Training School		72%	116	Northland I
117	Turanga Ararau		72%	116	Te Kura M
118	Education & Training Consultants		72%	118	Te Wanang
119	Target Education		72%	119	Maata Wal
120	Ag Challenge Ltd		72%	120	New Zeala
121	New Zealand Management Academies Ltd		72%	121	Quantum L
122	International College of Camille		71%	122	Alphacruci
123	Wellington Catholic Education Centre		71%	123	Servilles A
124	Te Wananga Whare Tapere O Takitimu		71%	124	Adventure
125	SAE Institute		71%	125	Anamata
126	New Zealand Career College Limited		71%	126	Pacific Tra
127	IT Training Limited		71%	127	SAE Institu
128	New Zealand Career College (2010) Ltd		71%	128	Canterbury



This measure shows the proportion of students in a given year who complete a qualification.

0			weatan.	/ 1 /0	
6	107	IT Training Limited		69%	1
6	108	NZ Institute of Sport		69%	
6	109	Lotus Holistic Centre		68%	1
6	110	Queenstown Resort College		68%	1
6	112	Cut Above Academy		67%	1
6	113	Techtorium NZ Institute of Info Tech		67%	1
6	114	Elite International		67%	1
6	115	BEST Pacific Institute of Education		67%	1
6	116	Northland Hairdressing Training School		67%	
6	116	Te Kura Motuhake O Te Ataarangi		67%	1
6	118	Te Wananga Whare Tapere O Takitimu		67%	
6	119	Maata Waka Enterprises		66%	
6	120	New Zealand Welding School		66%	
6	121	Quantum Learning NZ Ltd		66%	
6	122	Alphacrucis Limited		65%	
6	123	Servilles Academy of Hairdressing		64%	
6	124	Adventure Education Limited		63%	
6	125	Anamata		63%	•
6	126	Pacific Training Institute		62%	
6	127	SAE Institute		62%	•
6	128	Canterbury College of Natural Medicine		62%	

#### Organisation Type: Private Training Establishment Year: 2009



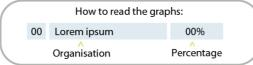
This measure shows the proportion of students in a given year who progress to study at a higher level after completing a qualification at levels 1 - 4.

110	Air New Zealand Ltd (People Devt & Trng)	10%	108	Wo
111	Elliott Hairdressing Training Centre	10%	110	Alp
112	Wellington School of Beauty 2005 Ltd	10%	111	Au
113	Porse ECE Training (NZ) Ltd	10%	112	Те
114	ILP Education & Training Ltd	10%	113	Ea
115	Computer Power Institute	9%	114	No
116	New Zealand Radio Training School	9%	115	Int
117	Travel Careers and Training Limited	8%	116	NZ
118	North Shore International Academy	8%	117	DA
119	Mr Barber Ltd	8%	118	AC
120	Ruben Blades Hairdressing Academy	7%	119	Se
121	G and H Training Limited	7%	120	Ma
122	Taruna College	7%	121	Av
123	Ellipse Institute	7%	122	Ne
124	WellCare Education Ltd	6%	123	SA
125	Northland Hairdressing Training School	6%	124	Ma
126	Premier Hairdressing College	6%	125	Ed
127	Chubb New Zealand Limited	5%	126	Wa
128	Framework Solutions Ltd	5%	127	Pre
129	New Zealand College of Chinese Medicine	5%	128	Ell
130	Community Colleges New Zealand Ltd	4%	129	Eli



This measure shows the proportion of students in a given year that complete a qualification or re-enrol at the same tertiary education organisation in the following year.

Median:	20%			Median:	66%
	10%	108	Workforce Development Limited		65%
	10%	110	Alphacrucis Limited		64%
	10%	111	Auckland Hotel & Chefs Training School		64%
	10%	112	Te Ata Hou Trust		64%
	10%	113	Eastbay Rural Ed Activities Prog (REAP)		63%
	9%	114	North Shore International Academy		63%
	9%	115	International College of Camille		63%
	8%	116	NZ Institute of Sport		62%
	8%	117	DAS Training Solutions Limited		62%
	8%	118	ACTS Auckland City Training School		62%
	7%	119	Servilles Academy of Hairdressing		62%
	7%	120	Maata Waka Enterprises		62%
	7%	121	Avonmore Tertiary Academy		61%
	7%	122	New Zealand Management Academies Ltd		61%
	6%	123	SAE Institute		61%
	6%	124	Martin-Hautus Pacific Peoples Inst		61%
	6%	125	Education & Training Consultants		60%
	5%	126	Waikato Centre for Herbal Medicine Ltd		60%
	5%	127	Premier Hairdressing College		60%
	5%	128	Ellipse Institute		60%
	4%	129	Elite International		60%



Median: 71%



www.tec.govt.nz

### **Ecumenical Board of Theological Studies**

Successful Completion of Courses

Modian: 74%

This measure shows the proportion of courses in a given year that are successfully completed.

		Median:	74%		
129	Cut Above Academy		71%	129	Polyethnic
130	Tumahaurangi Trust		71%	130	G and H T
131	G and H Training Limited		70%	131	National C
132	CPS Training		70%	132	Laidlaw Co
133	Northland Hairdressing Training School		69%	133	CPS Train
134	Ecumenical Board of Theological Studies		69%	133	Palmersto
135	The College of Future Learning NZ		69%	135	Quality Ed
136	Netcor Campus (NZ Education & Tourism)		69%	136	North Sho
137	National College of Security Personnel		68%	137	Avonmore
138	Fairview Educational Services Limited		68%	138	Fairview E
139	School of Business Limited		68%	139	Going Pla
140	NZ School of Food & Wine		68%	140	AMS Grou
141	Quantum Learning NZ Ltd		68%	141	Bethlehem
142	Maata Waka Enterprises		67%	142	ATC New
143	International College of Auckland		67%	143	Waikato In
144	Trade Education		67%	144	EOS Com
146	Te Kura Motuhake O Te Ataarangi		67%	145	Ag Challer
147	The Professional Bar & Restaurant School		66%	146	Waikato S
148	Waikato Institute for Leisure & Sport		66%	147	Raffles Co
149	New Zealand Welding School		66%	148	Freelance
150	Workforce Development Limited		66%	149	Waikato In



# Completion of **Qualifications**

This measure shows the proportion of students in a given year who complete a qualification.

		Median:	71%
129	Polyethnic Institute of Studies		61%
130	G and H Training Limited		61%
131	National College of Security Personnel		61%
132	Laidlaw College		61%
133	CPS Training		60%
133	Palmerston North School of Design		60%
135	Quality Education		59%
136	North Shore International Academy		59%
137	Avonmore Tertiary Academy		59%
138	Fairview Educational Services Limited		58%
139	Going Places		58%
140	AMS Group Training		58%
141	Bethlehem Tertiary Institute		57%
142	ATC New Zealand		56%
143	Waikato Institute of Education		55%
144	EOS Computer Training Limited		55%
145	Ag Challenge Ltd		55%
146	Waikato School of Hairdressing Limited		55%
147	Raffles College of Design and Commerce		54%
148	Freelance Animation School Limited		52%
149	Waikato Institute for Leisure & Sport		51%

### Organisation Type: Private Training Establishment

Year: 2009




This measure shows the proportion of students in a given year who progress to study at a higher level after completing a qualification at levels 1 - 4.

		wedian:	20%
131	Elite International		4%
132	AMS Group Training		3%
133	Alpha Training and Development Centre		0%
133	Blueprint Centre For Learning		0%
133	International College of Auckland		0%
133	International College of Camille		0%
133	Kyrewood Equestrian Centre		0%
133	Land Based Training Ltd		0%
133	National School of Aesthetics		0%
133	Nelson Technical Institute Ltd		0%
133	NZ Inst of Electrolysis & Beauty Therapy		0%
133	NZ School of Acupuncture & TCM		0%
133	NZ School of Outdoor Studies Limited		0%
133	Plant and Food Research		0%
133	School of Business Limited		0%
133	Success Maker Education Centre		0%
133	The College of Future Learning NZ		0%
133	The NZ School of Travel & Tourism		0%
133	Trade Education		0%
133	Tumahaurangi Trust		0%



This measure shows the proportion of students in a given year that complete a qualification or re-enrol at the same tertiary education organisation in the following year.

Median:	20%		Med	an:	66%
	4%	130	Airways Training Centre		59%
	3%	131	Nelson Technical Institute Ltd		59%
	0%	132	Tectra Limited		59%
	0%	133	Te Whare Wananga O Te Pihopatanga		59%
	0%	134	IT Training Limited		58%
	0%	135	Waikato Institute of Education		57%
	0%	136	Training For You Ltd		57%
	0%	137	Waikato Institute for Leisure & Sport		57%
	0%	138	Waikato School of Hairdressing Limited		57%
	0%	139	Sues Unlimited		57%
	0%	140	Anamata		56%
	0%	141	Good Shepherd College - Te Hepara Pai		56%
	0%	142	New Zealand Welding School		56%
	0%	143	Bay of Plenty College of Homeopathy		55%
	0%	144	Community Colleges New Zealand Ltd		55%
	0%	145	AMS Group Training		55%
	0%	146	Pacific Training Institute		55%
	0%	147	National College of Security Personnel		53%
	0%	148	Agribusiness Training Limited		52%
	0%	149	Metro Training Services Limited		52%
		150	Te Wananga Whare Tapere O Takitimu		51%



Disclaimer: The results in this report are generated from data submitted by Tertiary Education Organisations. While efforts have been made to verify the information, the Tertiary Education Commission does not attest to the accuracy or completeness of the results.

Report Name: Ecumenical Board of Theological Studies Report Version: 3



www.tec.govt.nz

### **Ecumenical Board of Theological Studies**

#### Successful Completion of ourses

This measure shows the proportion of courses in a given year that are successfully completed.

	Λ	ledian:	74%		
151	Servilles Academy of Hairdressing		65%	150	Workforce De
152	Nelson Technical Institute Ltd		64%	151	New Zealand
153	The Hairdressing College		64%	152	Wellington C
154	Going Places		64%	153	Patrick's Hair
155	Adventure Education Limited		64%	154	Martin-Hautu
156	EOS Computer Training Limited		64%	155	Ruben Blade
157	Waikato Institute of Education		64%	156	Gestalt Institu
158	New Zealand Skydiving School Ltd		63%	157	Advanced Tr
159	Success Maker Education Centre		63%	158	Royal Busine
160	Quality Education		63%	159	Te Roopu a I
161	Patrick's Hairdressing Training School		62%	160	School of Bu
162	Training For You Ltd		62%	161	Metro Trainin
163	Waikato School of Hairdressing Limited		62%	162	Good Sheph
164	The NZ School of Travel & Tourism		62%	163	Chubb New 2
165	Avonmore Tertiary Academy		62%	164	The Hairdres
166	BEST Pacific Institute of Education		62%	165	Wellpark Col
167	AMS Group Training		62%	166	Winters the S
168	Action Adventure		60%	167	Success Mak
169	International Travel College of NZ		60%	168	Te Wananga
170	Auckland College of Classical Homeopathy		60%	169	The Profession
171	Aromaflex International Aromatherapy Sch		59%	170	NZ Training (



#### Completion of Qualifications

This measure shows the proportion of students in a given year who complete a qualification.

%			wedian:	71%
%	150	Workforce Development Limited		51%
%	151	New Zealand Skydiving School Ltd		50%
%	152	Wellington Catholic Education Centre		50%
%	153	Patrick's Hairdressing Training School		50%
%	154	Martin-Hautus Pacific Peoples Inst		49%
%	155	Ruben Blades Hairdressing Academy		48%
%	156	Gestalt Institute of NZ		46%
%	157	Advanced Training Academy Limited		46%
%	158	Royal Business College		45%
%	159	Te Roopu a Iwi o Te Arawa		45%
%	160	School of Business Limited		45%
%	161	Metro Training Services Limited		44%
%	162	Good Shepherd College - Te Hepara Pai		43%
%	163	Chubb New Zealand Limited		42%
%	164	The Hairdressing Academy Ltd		42%
%	165	Wellpark College of Natural Therapies		40%
%	166	Winters the School of Hairdressing		40%
%	167	Success Maker Education Centre		39%
%	168	Te Wananga Takiura		39%
%	169	The Professional Bar & Restaurant School		39%
%	170	NZ Training Centre		38%

# Organisation Type: Private Training Establishment

Year: 2009



This measure shows the proportion of students in a given year who progress to study at a higher level after completing a qualification at levels 1 - 4.

Median: 20%



This measure shows the proportion of students in a given year that complete a qualification or re-enrol at the same tertiary education organisation in the following year.

		Median:	66%
151	Palmerston North School of Design		50%
152	The Learning Connexion Ltd		50%
153	Polyethnic Institute of Studies		48%
154	Action Adventure		48%
155	Advance Training Centres Limited		46%
156	Crown Institute of Studies		46%
157	Royal Business College		44%
157	Te Roopu a lwi o Te Arawa		44%
159	Raffles College of Design and Commerce		44%
160	Chubb New Zealand Limited		43%
161	Going Places		43%
162	Aperfield Montessori Trust		43%
162	The Hairdressing Academy Ltd		43%
164	Ag Challenge Ltd		43%
165	Mara Marketing Ltd		43%
166	Techtorium NZ Institute of Info Tech		42%
167	Tumahaurangi Trust		42%
168	Quality Education		41%
169	MSL Training Limited		41%
170	Quantum Learning NZ Ltd		40%
171	Adventure Education Limited		40%

	How to read the gra	ohs:
00	Lorem ipsum	00%
	^ Organisation	^ Percentage

Median: 71%



www.tec.govt.nz

### **Ecumenical Board of Theological Studies**

#### Successful Completion of nurses

This measure shows the proportion of courses in a given year that are successfully completed.

Naturopathic College of N Z Ltd		57%	171	Naturopathic College
Trinity Methodist Theological College		56%	172	Mara Marketing Ltd
The New Zealand College of Massage		55%	173	Bay of Plenty Colleg
Ruben Blades Hairdressing Academy		55%	174	Tumahaurangi Trust
Polyethnic Institute of Studies		55%	175	Framework Solution
Bay of Plenty College of Homeopathy		54%	176	Plant and Food Res
Elliott Hairdressing Training Centre		54%	177	Stotts Cengage Edu
Metro Training Services Limited		53%	178	Crown Institute of St
Computer Power Institute		53%	179	ILP Education & Tra
Royal Business College		52%	180	Practical Education
Winters the School of Hairdressing		52%	181	Sir Edmund Hillary
Practical Education Institute Ltd		49%	182	Target Education
Gestalt Institute of NZ		49%	183	The NZ School of Tr
Te Roopu a Iwi o Te Arawa		48%	184	New Zealand Colleg
Te Whare Wananga O Te Pihopatanga		48%	185	Ellipse Institute
Plant and Food Research		47%	186	Ecumenical Board of
The Hairdressing Academy Ltd		47%	187	Institute of Applied L
Framework Solutions Ltd		43%	188	Learning Post Limite
Learning Post Limited		42%	189	Auckland College of
ILP Education & Training Ltd		42%	190	Education & Training
Crown Institute of Studies		39%	191	Whitireia Performing
	Trinity Methodist Theological CollegeThe New Zealand College of MassageRuben Blades Hairdressing AcademyPolyethnic Institute of StudiesBay of Plenty College of HomeopathyElliott Hairdressing Training CentreMetro Training Services LimitedComputer Power InstituteRoyal Business CollegeWinters the School of HairdressingPractical Education Institute LtdGestalt Institute of NZTe Roopu a Iwi o Te ArawaPlant and Food ResearchThe Hairdressing Academy LtdFramework Solutions LtdLearning Post LimitedILP Education & Training Ltd	Trinity Methodist Theological CollegeThe New Zealand College of MassageRuben Blades Hairdressing AcademyPolyethnic Institute of StudiesBay of Plenty College of HorneopathyElliott Hairdressing Training CentreMetro Training Services LimitedComputer Power InstituteRoyal Business CollegeWinters the School of HairdressingPractical Education Institute LtdGestalt Institute of NZTe Roopu a Iwi o Te ArawaPlant and Food ResearchThe Hairdressing Academy LtdFramework Solutions LtdLearning Post LimitedILP Education & Training Ltd	Trinity Methodist Theological College56%The New Zealand College of Massage55%Ruben Blades Hairdressing Academy55%Polyethnic Institute of Studies55%Bay of Plenty College of Horneopathy54%Elliott Hairdressing Training Centre54%Metro Training Services Limited53%Computer Power Institute53%Royal Business College52%Winters the School of Hairdressing52%Practical Education Institute Ltd49%Gestalt Institute of NZ49%Te Noopu a Iwi o Te Arawa48%Plant and Food Research47%The Hairdressing Academy Ltd43%Learning Post Limited42%ILP Education & Training Ltd42%	Trinity Methodist Theological College56%172The New Zealand College of Massage55%173Ruben Blades Hairdressing Academy55%174Polyethnic Institute of Studies55%175Bay of Plenty College of Homeopathy54%176Elliott Hairdressing Training Centre54%177Metro Training Services Limited53%178Computer Power Institute53%179Royal Business College52%180Winters the School of Hairdressing52%181Practical Education Institute Ltd49%182Gestalt Institute of NZ49%183Te Roopu a lwi o Te Arawa48%184Te Whare Wananga O Te Pihopatanga48%186Plant and Food Research47%186The Hairdressing Academy Ltd47%188Learning Post Limited42%189ILP Education & Training Ltd42%190



#### Completion of Qualifications

This measure shows the proportion of students in a given year who complete a qualification.

74%			Median:	71%	
57%	171	Naturopathic College of N Z Ltd		38%	
56%	172	Mara Marketing Ltd		37%	
55%	173	Bay of Plenty College of Homeopathy		37%	
55%	174	Tumahaurangi Trust		35%	
55%	175	Framework Solutions Ltd		35%	
54%	176	Plant and Food Research		33%	
54%	177	Stotts Cengage Education		33%	
53%	178	Crown Institute of Studies		32%	
53%	179	ILP Education & Training Ltd		31%	
52%	180	Practical Education Institute Ltd		29%	
52%	181	Sir Edmund Hillary Outdoor Pursuits		26%	
19%	182	Target Education		25%	
19%	183	The NZ School of Travel & Tourism		25%	
18%	184	New Zealand College of Chiropractic		22%	
18%	185	Ellipse Institute		21%	
17%	186	Ecumenical Board of Theological Studies		19%	
17%	187	Institute of Applied Learning Limited		18%	
13%	188	Learning Post Limited		17%	
12%	189	Auckland College of Classical Homeopathy		17%	
12%	190	Education & Training Consultants		15%	
39%	191	Whitireia Performing Arts Company		14%	

### Organisation Type: Private Training Establishment

Year: 2009



This measure shows the proportion of students in a given year who progress to study at a higher level after completing a qualification at levels 1 - 4.

Median: 20%



This measure shows the proportion of students in a given year that complete a qualification or re-enrol at the same tertiary education organisation in the following year.

Median: 66%

		median.	00 /0
172	Aromaflex International Aromatherapy Sch		40%
173	Wellington Catholic Education Centre		39%
174	Winters the School of Hairdressing		38%
175	Institute of Applied Learning Limited		36%
176	ILP Education & Training Ltd		35%
177	Ecumenical Board of Theological Studies		35%
179	Naturopathic College of N Z Ltd		33%
180	Ruben Blades Hairdressing Academy		33%
181	The Professional Bar & Restaurant School		33%
182	Pathways College of Bible & Mission		32%
183	EOS Computer Training Limited		31%
184	Patrick's Hairdressing Training School		30%
185	Stotts Cengage Education		29%
186	The College of Future Learning NZ		25%
187	Practical Education Institute Ltd		25%
188	Success Maker Education Centre		23%
189	Framework Solutions Ltd		21%
190	Auckland College of Classical Homeopathy		20%
191	Directions Appearance Technology Trng		20%
192	Target Education		20%
193	Occupational Safety Management (NZ) Ltd		19%

	How to read the gra	phs:
00	Lorem ipsum	00%
	^ Organisation	^_ Percentage



www.tec.govt.nz

### **Ecumenical Board of Theological Studies**

Median: 74%

#### Organisation Type: Private Training Establishment Year: 2009

Successful Completion of Courses

This measure shows the proportion of courses in a given year that are successfully completed.

193	Stotts Cengage Education	33%	
194	Chubb New Zealand Limited	33%	•
195	Institute of Applied Learning Limited	31%	-
196	Advanced Training Academy Limited	26%	-
197	Mara Marketing Ltd	21%	
199	Directions Appearance Technology Trng	0%	



This measure shows the proportion of students in a given year who complete a gualification.

	Median:	71%
192	International College of Auckland	10%
193	Te Whare Wananga O Te Pihopatanga	3%
194	Directions Appearance Technology Trng	0%
194	New Zealand Career College (2010) Ltd	0%
194	Occupational Safety Management (NZ) Ltd	0%
194	Tipu Ora Charitable Trust	0%

### Student Progression to Higher Level Study

This measure shows the proportion of students in a given year who progress to study at a higher level after completing a qualification at levels 1 - 4.

Median: 20%



This measure shows the proportion of students in a given year that complete a qualification or re-enrol at the same tertiary education organisation in the following year.

	Media	n:	66%
195	Learning Post Limited		17%
196	The NZ School of Travel & Tourism		17%
197	International College of Auckland		17%
198	Plant and Food Research		13%
199	Beauty Therapy College of New Zealand		0%
199	ITTI Limited		0%
199	New Zealand Career College 2008 Ltd		0%
199	New Zealand Institute of Education		0%
199	NZ College of Early Childhood Education		0%
199	School of Business Limited		0%

How to read the graphs:			
00	Lorem ipsum	00%	
	^ Organisation	Percentage	