

All Private Training Establishments

Year: 2009



*Information not available at this level

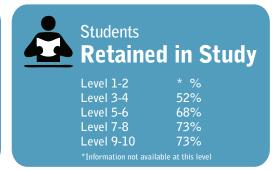
This measure shows the proportion of courses in a given year that are successfully completed.



This measure shows the proportion of students in a given year who complete a qualification.



This measure shows the proportion of students in a given year who progress to study at a higher level after completing a qualification at levels 1-4.



This measure shows the proportion of students in a given year who complete a qualification or re-enrol at the same tertiary education organisation in the following year.

About Private Training Establishments

The TEC funds 199 individual Private Training Establishments through its Student Achievement Component fund. These organisations range in size from those receiving funding for fewer than 20 to those receiving funding for over 1,500 equivalent full-time student places. The details in this document are only about Student Achievement Component funded provision.

In many cases, Private Training Establishments also receive other TEC or Government funding. This, along with the differences in size means that meaningful comparison between Private Training Establishments can be difficult.

The type of students at a specific Private Training Establishment will influence its performance as well as the quality of the provision. For example, part-time and extra-mural students often have work or family commitments and cannot devote as much time and energy to their studies. They may also have different study goals.

Government expectations of Private Training Establishments

The Government expects Private Training Establishments to:

- Enable students to complete high-quality qualifications that lead to employment or higher-level education
- Deliver tailored learning opportunities, such as marae and iwibased provision and Pasifika learning environments
- Provide specialised qualifications and training

Tertiary Education Strategy

The Tertiary Education Strategy calls for better performance from the tertiary education sector as well as raising achievement for all learners under 25, and for Māori and Pacific learners.

| Context | |
|--|--------|
| Number of students in total: | 47,715 |
| Number of equivalent full- time student places: | 27,878 |

| Student ethnicity* | | Level of study | |
|--------------------|-----|----------------|-----|
| European | 52% | Level 1-2 | 0% |
| Māori | 26% | Level 3-4 | 58% |
| Pacific | 17% | Level 5-6 | 28% |
| Asian | 11% | Level 7-8 | 11% |
| Other | 4% | Level 9-10 | 1% |

^{*}Total may exceed 100% as some students identify with more than one ethnicity.

Disclaimer: The results in this report are generated from data submitted by Tertiary Education Organisations. While efforts have been made to verify the information, the Tertiary Education Commission does not attest to the accuracy or completeness of the results.

Report Version: 3 Date Effective: 21 August, 2010



NZ School of Food & Wine


Organisation Type: Private Training Establishment Year: 2009




This measure shows the proportion of courses in a given year that are successfully completed.

| | etion of ification | s |
|---------------------|-----------------------|---|
| III Levels of Study | Level 1-2 | |
| | Level 3-4 | |
| 700/ | Level 5-6 | |
| 70% | Level 7-8 | |
| | Level 9-10 | |

This measure shows the proportion of students in a given year who complete a qualification.



This measure shows the proportion of students in a given year who progress to study at a higher level after completing a qualification at levels 1 - 4.



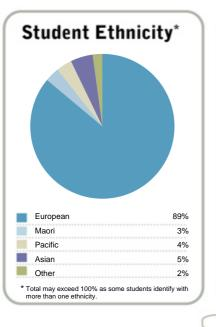
This measure shows the proportion of students in a given year that complete a qualification or re-enrol at the same tertiary education organisation in the following year.

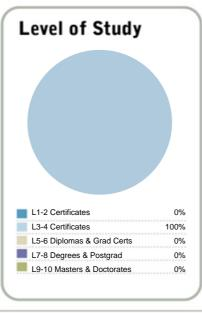
Context

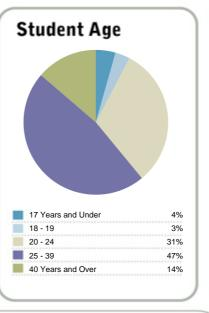
EFTS*: 26 Students:

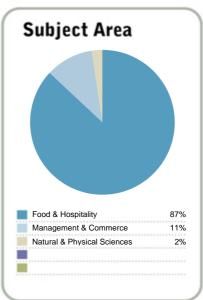
Further information about student characteristics may be available on the organisation's website.

* Number of equivalent full time students











Contacts

CHRISTCHURCH 8144 New Zealand 03 379 7501

www.foodandwine.co.nz

Disclaimer: The results in this report are generated from data submitted by Tertiary Education Organisations. While efforts have been made to verify the information, the Tertiary Education Commission does not attest to the accuracy or completeness of the results.

Report Name: ÞZÁÙ&@ [|Á ÁØ [åÁBÁ ð å ^

Report Version: 3

Date Effective: 1 September, 2010

Page Title: Educational Performance & Contextual Information

Date/Time Created: 03/09/2010 - 16:36



NZ School of Food & Wine

Organisation Type: Private Training Establishment Year: 2009



This measure shows the proportion of courses in a given year that are successfully completed.



Completion of **Q**ualifications

This measure shows the proportion of students in a given year who complete a qualification.



Student Progression to Higher Level Study

This measure shows the proportion of students in a given year who progress to study at a higher level after completing a qualification at levels 1 - 4.



This measure shows the proportion of students in a given year that complete a qualification or re-enrol at the same tertiary education organisation in the following year.

| | | Median: | 74% | | Med | ian: | 71% |
|----|--|---------|------|----|--|------|------|
| 1 | EDENZ Colleges Ltd | | 100% | 1 | Action Adventure | | 100% |
| 1 | Manaakitanga Aotearoa Charitable Trust | | 100% | 1 | Agribusiness Training Limited | | 100% |
| 5 | South Pacific Bible College | | 99% | 1 | Air New Zealand Ltd (People Devt & Trng) | | 100% |
| 6 | Land Based Training Ltd | | 98% | 1 | AMES Training & Resource Centre Limited | | 100% |
| 7 | Tipu Ora Charitable Trust | | 98% | 1 | Ardmore Flying School Ltd | | 100% |
| 8 | College of Law New Zealand Limited | | 98% | 1 | Carey Baptist College | | 100% |
| 9 | Eastwest College of Intercultural Studie | | 97% | 1 | EDENZ Colleges Ltd | | 100% |
| 10 | Peter Minturn Goldsmith School Limited | | 97% | 1 | Horowhenua Learning Centre | | 100% |
| 11 | New Zealand College of Chiropractic | | 97% | 1 | Land Based Training Ltd | | 100% |
| 12 | NZ Training Centre | | 97% | 1 | Mahurangi Technical Institute | | 100% |
| 13 | NZ School of Outdoor Studies Limited | | 96% | 1 | NZ College of Early Childhood Education | | 100% |
| 14 | The New Zealand Film & Television School | | 95% | 1 | NZ School of Acupuncture & TCM | | 100% |
| 15 | Occupational Safety Management (NZ) Ltd | | 95% | 1 | Pacific Intl Hotel Mgmt School | | 100% |
| 16 | South Seas Film and Television School | | 94% | 1 | South Pacific Bible College | | 100% |
| 17 | Rangi Ruru Early Childhood College | | 93% | 1 | Taranaki Educare Training Trust | | 100% |
| 18 | Blueprint Centre For Learning | | 93% | 1 | The Learning Connexion Ltd | | 100% |
| 19 | Air New Zealand Ltd (People Devt & Trng) | | 92% | 1 | Trade Education | | 100% |
| 20 | Mr Barber Ltd | | 92% | 1 | Trinity Methodist Theological College | | 100% |
| 21 | NZ Inst of Electrolysis & Beauty Therapy | | 92% | 1 | Whitecliffe College of Arts and Design | | 100% |
| 22 | ACTS Auckland City Training School | | 92% | 21 | AIS St Helens | | 99% |
| 23 | Good Shepherd College - Te Hepara Pai | | 92% | 22 | Pathways College of Bible & Mission | | 99% |
| | | | | | | | |

| 1 | Pacific Training Institute | 100% |
|----|---|------|
| 1 | Peter Minturn Goldsmith School Limited | 100% |
| 3 | AMES Training & Resource Centre Limited | 85% |
| 4 | Manaakitanga Aotearoa Charitable Trust | 83% |
| 5 | Hungry Creek Art And Crafts School | 73% |
| 6 | Natcoll Design Technology | 71% |
| 7 | Whitecliffe College of Arts and Design | 69% |
| 8 | Hair to Train | 67% |
| 8 | Palmerston North School of Design | 67% |
| 10 | Alphacrucis Limited | 66% |
| 11 | New Zealand Tertiary College | 65% |
| 12 | Learning Post Limited | 62% |
| 13 | Martin-Hautus Pacific Peoples Inst | 60% |
| 14 | Taranaki Educare Training Trust | 57% |
| 15 | Te Wananga Takiura | 56% |
| 16 | International Travel College of NZ | 53% |
| 17 | Sir George Seymour College | 50% |
| 18 | AIS St Helens | 50% |
| 18 | Laidlaw College | 50% |
| 18 | Te Kura Motuhake O Te Ataarangi | 50% |
| 21 | Fairview Educational Services Limited | 47% |

| | | Median: | 669 |
|----|---|--|---|
| 1 | Manaakitanga Aotearoa Charitable Trust | | 100% |
| 1 | RuralTec Ltd | | 100% |
| 1 | Taranaki Educare Training Trust | | 100% |
| 5 | Trade Education | | 97% |
| 6 | The New Zealand Film & Television School | | 96% |
| 7 | Elliott Hairdressing Training Centre | | 96% |
| 8 | Peter Minturn Goldsmith School Limited | | 95% |
| 9 | Air New Zealand Ltd (People Devt & Trng) | | 94% |
| 10 | EDENZ Colleges Ltd | | 94% |
| 11 | Faith Bible College | | 93% |
| 12 | Excel Ministries Schl of Performing Arts | | 92% |
| 13 | South Pacific Bible College | | 92% |
| 14 | The New Zealand School of Radio | | 91% |
| 15 | South Seas Film and Television School | | 91% |
| 16 | Wellington School of Beauty 2005 Ltd | | 90% |
| 17 | New Zealand College of Chiropractic | | 90% |
| 18 | Computer Power Institute | | 89% |
| 19 | Te Kura Motuhake O Te Ataarangi | | 88% |
| 20 | Sir Edmund Hillary Outdoor Pursuits | | 88% |
| 21 | Blueprint Centre For Learning | | 87% |
| 22 | College of Law New Zealand Limited | | 87% |
| | 1 1 5 6 7 8 9 10 11 12 13 14 15 16 17 18 19 20 21 | 1 RuralTec Ltd 1 Taranaki Educare Training Trust 5 Trade Education 6 The New Zealand Film & Television School 7 Elliott Hairdressing Training Centre 8 Peter Minturn Goldsmith School Limited 9 Air New Zealand Ltd (People Devt & Trng) 10 EDENZ Colleges Ltd 11 Faith Bible College 12 Excel Ministries Schl of Performing Arts 13 South Pacific Bible College 14 The New Zealand School of Radio 15 South Seas Film and Television School 16 Wellington School of Beauty 2005 Ltd 17 New Zealand College of Chiropractic 18 Computer Power Institute 19 Te Kura Motuhake O Te Ataarangi 20 Sir Edmund Hillary Outdoor Pursuits 21 Blueprint Centre For Learning | 1 Manaakitanga Aotearoa Charitable Trust 1 RuralTec Ltd 1 Taranaki Educare Training Trust 5 Trade Education 6 The New Zealand Film & Television School 7 Elliott Hairdressing Training Centre 8 Peter Minturn Goldsmith School Limited 9 Air New Zealand Ltd (People Devt & Trng) 10 EDENZ Colleges Ltd 11 Faith Bible College 12 Excel Ministries Schl of Performing Arts 13 South Pacific Bible College 14 The New Zealand School of Radio 15 South Seas Film and Television School 16 Wellington School of Beauty 2005 Ltd 17 New Zealand College of Chiropractic 18 Computer Power Institute 19 Te Kura Motuhake O Te Ataarangi 20 Sir Edmund Hillary Outdoor Pursuits 21 Blueprint Centre For Learning |

How to read the graphs: 00% 00 Lorem ipsum Organisation Percentage

Disclaimer: The results in this report are generated from data submitted by Tertiary Education Organisations. While efforts have been made to verify the information, the Tertiary Education Commission does not attest to the accuracy or completeness of the results

Report Name: ÞZÁÙ&@ [|Á ÁØ [åÁBÁ ð å ^

Date Effective: 1 September, 2010 Report Version: 3

Page Title: Comparative Educational Performance Date/Time Created: 03/09/2010 - 16:45



NZ School of Food & Wine

Organisation Type: Private Training Establishment Year: 2009



This measure shows the proportion of courses in a given year that are successfully completed.



Completion of Qualifications

This measure shows the proportion of students in a given year who complete a qualification.



Median: 71%

Student Progression to Higher Level Study

This measure shows the proportion of students in a given year who progress to study at a higher level after completing a qualification at levels 1 - 4.



This measure shows the proportion of students in a given year that complete a qualification or re-enrol at the same tertiary education organisation in the following year.

| | | Median: | 74% |
|----|---|---------|-----|
| 24 | New Zealand College of Chinese Medicine | | 91% |
| 25 | Pacific Intl Hotel Mgmt School | | 91% |
| 26 | New Zealand Institute of Education 2007 | | 91% |
| 27 | Te Ata Hou Trust | | 90% |
| 28 | Kyrewood Equestrian Centre | | 90% |
| 29 | Sir Edmund Hillary Outdoor Pursuits | | 90% |
| 30 | Carey Baptist College | | 90% |
| 31 | Advance Training Centres Limited | | 90% |
| 32 | Travel Careers and Training Limited | | 89% |
| 33 | Alpha Training and Development Centre | | 89% |
| 34 | Mahurangi Technical Institute | | 89% |
| 35 | Airways Training Centre | | 88% |
| 36 | ACE Training Limited | | 88% |
| 37 | Ellipse Institute | | 88% |
| 38 | WellCare Education Ltd | | 88% |
| 39 | The New Zealand School of Radio | | 88% |
| 40 | New Zealand Tertiary College | | 87% |
| 41 | Design and Arts College of New Zealand | | 87% |
| 42 | Sir George Seymour College | | 87% |
| 43 | Whitecliffe College of Arts and Design | | 86% |
| 44 | National School of Aesthetics | | 86% |

| | | iviedian: | 71% |
|----|--|-----------|-----|
| 23 | Manaakitanga Aotearoa Charitable Trust | | 98% |
| 24 | Mr Barber Ltd | | 98% |
| 25 | The New Zealand Film & Television School | | 98% |
| 26 | NZ Inst of Electrolysis & Beauty Therapy | | 96% |
| 27 | RuralTec Ltd | | 95% |
| 28 | Nelson Technical Institute Ltd | | 94% |
| 29 | New Zealand School of Education Limited | | 94% |
| 30 | Design and Arts College of New Zealand | | 94% |
| 31 | Corporate Academy Group | | 93% |
| 32 | Blueprint Centre For Learning | | 93% |
| 33 | Lifeway College | | 93% |
| 34 | Kyrewood Equestrian Centre | | 93% |
| 35 | Eastwest College of Intercultural Studie | | 92% |
| 36 | ACTS Auckland City Training School | | 92% |
| 37 | New Zealand Radio Training School | | 92% |
| 38 | Phlair International College | | 91% |
| 39 | South Seas Film and Television School | | 91% |
| 40 | International Pacific College | | 90% |
| 41 | WellCare Education Ltd | | 89% |
| 42 | Faith Bible College | | 89% |
| 43 | Elliott Hairdressing Training Centre | | 89% |
| | | | |

| | Wedian | 2076 |
|----|--|------|
| 22 | Design and Arts College of New Zealand | 44% |
| 24 | ATC New Zealand | 42% |
| 25 | Rapu Ki Rua Institute | 42% |
| 26 | Academy of Diving Trust | 42% |
| 27 | Ministry Training College of NZ | 41% |
| 28 | BEST Pacific Institute of Education | 40% |
| 29 | Mara Marketing Ltd | 40% |
| 30 | New Zealand Welding School | 39% |
| 31 | Servilles Academy of Hairdressing | 39% |
| 32 | NZ Institute of Sport | 38% |
| 33 | Agriculture New Zealand | 38% |
| 34 | Cut Above Academy | 36% |
| 35 | Turanga Ararau | 34% |
| 36 | New Zealand Management Academies Ltd | 34% |
| 37 | Workforce Development Limited | 34% |
| 38 | Advance Training Centres Limited | 33% |
| 38 | Education & Training Consultants | 33% |
| 38 | The Professional Bar & Restaurant School | 33% |
| 42 | Academy New Zealand - Group | 33% |
| 43 | Waikato School of Hairdressing Limited | 32% |
| 44 | Training For You Ltd | 31% |
| | | |

| oaa | battori organisation in the following year. | | |
|-----|---|---------|-----|
| | | Median: | 66% |
| 23 | Pacific Intl Hotel Mgmt School | | 86% |
| 25 | Sir George Seymour College | | 86% |
| 26 | Corporate Academy Group | | 86% |
| 27 | The Hairdressing College | | 85% |
| 28 | AMES Training & Resource Centre Limited | | 85% |
| 29 | Samala Robinson Academy | | 85% |
| 30 | Wellington Nannies College Limited | | 85% |
| 31 | New Zealand College of Chinese Medicine | | 85% |
| 32 | Rangi Ruru Early Childhood College | | 85% |
| 33 | Natcoll Design Technology | | 84% |
| 34 | Travel Careers and Training Limited | | 84% |
| 35 | New Zealand Tertiary College | | 84% |
| 36 | Ardmore Flying School Ltd | | 84% |
| 36 | New Zealand Skydiving School Ltd | | 84% |
| 38 | NZ School of Acupuncture & TCM | | 84% |
| 39 | International Pacific College | | 83% |
| 39 | NZ Training Centre | | 83% |
| 41 | Media Design School Limited | | 83% |
| 42 | CPS Training | | 83% |
| 43 | Horowhenua Learning Centre | | 82% |
| 44 | Kyrewood Equestrian Centre | | 82% |

How to read the graphs:

00 Lorem ipsum 00%
Organisation Percentage

Disclaimer: The results in this report are generated from data submitted by Tertiary Education Organisations. While efforts have been made to verify the information, the Tertiary Education Commission does not attest to the accuracy or completeness of the results.

Report Name: ÞZÁÙ&@[|Á; ÁØ[[åÁBÁY ¾^

Report Version: 3 Page Title: Comparative Educational Performance Date/Time Created: 03/09/2010 - 16:45

Date Effective: 1 September, 2010



NZ School of Food & Wine

Organisation Type: Private Training Establishment Year: 2009



This measure shows the proportion of courses in a given year that are successfully completed.



Completion of

This measure shows the proportion of students in a given year who complete a qualification.



Student Progression to Higher Level Study

This measure shows the proportion of students in a given year who progress to study at a higher level after completing a



Students Retained in Study

This measure shows the proportion of students in a given year that complete a qualification or re-enrol at the same tertiary

| UII | at are successfully completed. | | | | , , , | | | quali | fication at levels 1 - 4. | 3 | | edu | cation organisation in the following year. | | |
|-----|--|---------|-----|----|--|---------|-----|-------|--|---------|-----|-----|--|---------|-----|
| | | Median: | 74% | | | Median: | 71% | | I | Median: | 20% | | | Median: | 66% |
| 45 | Whitireia Performing Arts Company | | 86% | 44 | International College of Camille | | 89% | 45 | ACTS Auckland City Training School | | 31% | 44 | Land Based Training Ltd | | 82% |
| 46 | New Zealand Radio Training School | | 86% | 45 | Peter Minturn Goldsmith School Limited | | 88% | 46 | New Zealand Institute of Fashion Tech | | 31% | 44 | NZ Inst of Electrolysis & Beauty Therapy | | 82% |
| 47 | Porse ECE Training (NZ) Ltd | | 86% | 45 | The New Zealand School of Radio | | 88% | 47 | Going Places | | 31% | 47 | Whitecliffe College of Arts and Design | | 82% |
| 48 | 8 Solomon Group | | 86% | 47 | New Zealand Career College Limited | | 87% | 48 | Winters the School of Hairdressing | | 30% | 48 | Queenstown Resort College | | 82% |
| 49 | 9 Excel Ministries Schl of Performing Arts | | 86% | 48 | The Hairdressing College | | 87% | 49 | Advanced Training Academy Limited | | 29% | 49 | Advanced Training Academy Limited | | 81% |
| 50 | North Shore International Academy | | 85% | 49 | College of Law New Zealand Limited | | 86% | 50 | Practical Education Institute Ltd | | 29% | 50 | Eastwest College of Intercultural Studie | | 81% |
| 5′ | 1 Queenstown Resort College | | 85% | 50 | National School of Aesthetics | | 86% | 51 | Anamata | | 29% | 51 | The Nanny Centre New Zealand Limited | | 81% |
| 52 | 2 Bethlehem Tertiary Institute | | 85% | 51 | Waikato Centre for Herbal Medicine Ltd | | 86% | 52 | Action Adventure | | 28% | 52 | Academy New Zealand - Group | | 80% |
| 53 | NZ School of Acupuncture & TCM | | 85% | 52 | Solomon Group | | 86% | 53 | Phlair International College | | 28% | 53 | ACE Training Limited | | 80% |
| 54 | South Pacific College of Natural Therapy | | 85% | 53 | Community Colleges New Zealand Ltd | | 85% | 55 | Quality Education | | 28% | 54 | Design and Arts College of New Zealand | | 80% |
| 55 | 5 Wellington Nannies College Limited | | 84% | 54 | ACE Training Limited | | 85% | 56 | Excel Ministries Schl of Performing Arts | | 27% | 55 | Lotus Holistic Centre | | 80% |
| 56 | New Zealand Institute of Fashion Tech | | 84% | 55 | Ashton Warner Nanny Academy | | 84% | 57 | Corporate Academy Group | | 27% | 56 | New Zealand Radio Training School | | 79% |
| 57 | 7 Faith Bible College | | 83% | 56 | Te Ata Hou Trust | | 83% | 58 | Agribusiness Training Limited | | 26% | 57 | Ministry Training College of NZ | | 78% |
| 58 | B Pathways College of Bible & Mission | | 83% | 57 | Airways Training Centre | | 83% | 59 | Waikato Institute of Education | | 26% | 58 | National School of Aesthetics | | 78% |
| 59 | 9 Taranaki Educare Training Trust | | 83% | 58 | Tectra Limited | | 83% | 60 | EOS Computer Training Limited | | 26% | 59 | New Zealand School of Education Limited | | 78% |
| 60 | Phlair International College | | 82% | 59 | Porse ECE Training (NZ) Ltd | | 83% | 61 | Directions Appearance Technology Trng | | 25% | 60 | Phlair International College | | 78% |
| 6′ | 1 Ashton Warner Nanny Academy | | 82% | 60 | Rangi Ruru Early Childhood College | | 83% | 61 | IT Training Limited | | 25% | 61 | Ashton Warner Nanny Academy | | 78% |
| 62 | 2 Te Wananga Takiura | | 82% | 61 | Media Design School Limited | | 82% | 61 | Metro Training Services Limited | | 25% | 62 | Agriculture New Zealand | | 78% |
| 63 | 3 Academy New Zealand - Group | | 82% | 62 | Wellington Nannies College Limited | | 82% | 61 | The New Zealand School of Radio | | 25% | 63 | Tipu Ora Charitable Trust | | 77% |
| 64 | 4 Aperfield Montessori Trust | | 82% | 63 | Academy New Zealand - Group | | 82% | 65 | Naturopathic College of N Z Ltd | | 25% | 64 | Gestalt Institute of NZ | | 76% |
| 65 | 5 Canterbury College of Natural Medicine | | 82% | 64 | Alpha Training and Development Centre | | 82% | 65 | Polyethnic Institute of Studies | | 25% | 65 | Hungry Creek Art And Crafts School | | 75% |

How to read the graphs: 00% 00 Lorem ipsum Organisation Percentage

Disclaimer: The results in this report are generated from data submitted by Tertiary Education Organisations. While efforts have been made to verify the information, the Tertiary Education Commission does not attest to the accuracy or completeness of the results

Report Name: ÞZÁÙ&@ [|Á ÁØ [åÁBÁ ð å ^

Date Effective: 1 September, 2010 Report Version: 3

Page Title: Comparative Educational Performance Date/Time Created: 03/09/2010 - 16:45



NZ School of Food & Wine

Organisation Type: Private Training Establishment Year: 2009



This measure shows the proportion of courses in a given year that are successfully completed.



Completion of **Qualifications**

This measure shows the proportion of students in a given year who complete a qualification.



Student Progression to Higher Level Study

This measure shows the proportion of students in a given year who progress to study at a higher level after completing a qualification at levels 1 - 4.



This measure shows the proportion of students in a given year that complete a qualification or re-enrol at the same tertiary education organisation in the following year.

| | | Median: | 74% | | | Median: | 71% |
|----|---|---------|-----|----|--|---------|-----|
| 66 | Ardmore Flying School Ltd | | 82% | 65 | Sir George Seymour College | | 82% |
| 67 | Techtorium NZ Institute of Info Tech | | 81% | 66 | Rapu Ki Rua Institute | | 81% |
| 68 | Samala Robinson Academy | | 81% | 67 | Samala Robinson Academy | | 81% |
| 69 | Horowhenua Learning Centre | | 81% | 68 | Excel Ministries Schl of Performing Arts | | 80% |
| 70 | Taruna College | | 81% | 69 | Netcor Campus (NZ Education & Tourism) | | 80% |
| 71 | Media Design School Limited | | 81% | 70 | Eastbay Rural Ed Activities Prog (REAP) | | 80% |
| 72 | Wellpark College of Natural Therapies | | 80% | 71 | Advance Training Centres Limited | | 80% |
| 73 | Corporate Academy Group | | 80% | 72 | The New Zealand College of Massage | | 80% |
| 74 | Tectra Limited | | 80% | 73 | Hungry Creek Art And Crafts School | | 80% |
| 75 | Pacific Training Institute | | 80% | 74 | Ministry Training College of NZ | | 80% |
| 76 | AMES Training & Resource Centre Limited | | 80% | 75 | The College of Future Learning NZ | | 79% |
| 77 | Agriculture New Zealand | | 79% | 76 | Taruna College | | 79% |
| 78 | DAS Training Solutions Limited | | 79% | 77 | Training For You Ltd | | 78% |
| 79 | Lotus Holistic Centre | | 79% | 78 | New Zealand Tertiary College | | 78% |
| 80 | AIS St Helens | | 79% | 79 | Computer Power Institute | | 78% |
| 81 | Hungry Creek Art And Crafts School | | 79% | 80 | Natcoll Design Technology | | 77% |
| 82 | Freelance Animation School Limited | | 79% | 81 | New Zealand Institute of Fashion Tech | | 77% |
| 83 | Laidlaw College | | 79% | 82 | Travel Careers and Training Limited | | 77% |
| 84 | Sues Unlimited | | 78% | 83 | New Zealand Institute of Education 2007 | | 76% |
| 85 | New Zealand School of Education Limited | | 78% | 84 | Hair to Train | | 76% |
| 86 | Academy of Diving Trust | | 78% | 85 | Agriculture New Zealand | | 76% |

| | | Median: | 20% |
|----|---|---------|-----|
| 67 | Tectra Limited | | 24% |
| 68 | Quantum Learning NZ Ltd | | 23% |
| 69 | Aronui Technical Training Centre | | 22% |
| 70 | Northern Business College (Head Office) | | 22% |
| 71 | Raffles College of Design and Commerce | | 21% |
| 72 | The Hairdressing College | | 21% |
| 73 | Sir Edmund Hillary Outdoor Pursuits | | 21% |
| 74 | National College of Security Personnel | | 20% |
| 74 | Solomon Group | | 20% |
| 74 | The Hairdressing Academy Ltd | | 20% |
| 78 | Avonmore Tertiary Academy | | 19% |
| 79 | The Nanny Centre New Zealand Limited | | 19% |
| 80 | Electec National College of Technology | | 18% |
| 80 | Te Ata Hou Trust | | 18% |
| 82 | EDENZ Colleges Ltd | | 17% |
| 83 | Ashton Warner Nanny Academy | | 17% |
| 83 | Eastbay Rural Ed Activities Prog (REAP) | | 17% |
| 85 | RuralTec Ltd | | 16% |
| 86 | Mahurangi Technical Institute | | 16% |
| 87 | Stotts Cengage Education | | 16% |
| 88 | DAS Training Solutions Limited | | 16% |

| | odilori organiodilori in tro ronoming your | | |
|----|--|---------|-----|
| | | Median: | 66% |
| 66 | South Pacific College of Natural Therapy | | 75% |
| 67 | Alpha Training and Development Centre | | 75% |
| 68 | Porse ECE Training (NZ) Ltd | | 75% |
| 69 | Mr Barber Ltd | | 75% |
| 70 | WellCare Education Ltd | | 74% |
| 71 | NZ School of Food & Wine | | 74% |
| 72 | Canterbury College of Natural Medicine | | 74% |
| 73 | BEST Pacific Institute of Education | | 73% |
| 74 | Academy of Diving Trust | | 73% |
| 75 | NZ Graduate School of Education | | 72% |
| 76 | AIS St Helens | | 72% |
| 77 | Lifeway College | | 72% |
| 78 | Wellpark College of Natural Therapies | | 72% |
| 79 | Netcor Campus (NZ Education & Tourism) | | 72% |
| 80 | Headquarters Hairdressing Academy | | 71% |
| 81 | Vineyard College | | 71% |
| 82 | Northern Business College (Head Office) | | 71% |
| 83 | Mahurangi Technical Institute | | 71% |
| 84 | Carey Baptist College | | 71% |
| 85 | Turanga Ararau | | 70% |
| 86 | NZ College of Early Childhood Education | | 70% |

How to read the graphs:

00 Lorem ipsum 00%

Organisation Percentage

Disclaimer: The results in this report are generated from data submitted by Tertiary Education Organisations. While efforts have been made to verify the information, the Tertiary Education Commission does not attest to the accuracy or completeness of the results.

Report Name: ÞZÁÙ&@[|Á; ÁØ[[åÁBÁY ¾^

Report Version: 3 Page Title: Comparative Educational Performance Date/Time Created: 03/09/2010 - 16:45

Date Effective: 1 September, 2010



NZ School of Food & Wine

Organisation Type: Private Training Establishment Year: 2009



This measure shows the proportion of courses in a given year that are successfully completed.



Completion of **Qualifications**

This measure shows the proportion of students in a given year who complete a qualification.



Student Progression to Higher Level Study

This measure shows the proportion of students in a given year who progress to study at a higher level after completing a qualification at levels 1 - 4.



This measure shows the proportion of students in a given year that complete a qualification or re-enrol at the same tertiary education organisation in the following year.

| | | Median: | 74% |
|-----|---|---------|-----|
| 87 | Anamata | | 78% |
| 88 | Ministry Training College of NZ | | 78% |
| 89 | Rapu Ki Rua Institute | | 77% |
| 90 | Hair to Train | | 77% |
| 91 | Lifeway College | | 77% |
| 92 | Premier Hairdressing College | | 77% |
| 93 | RuralTec Ltd | | 77% |
| 94 | NZ College of Early Childhood Education | | 77% |
| 95 | Martin-Hautus Pacific Peoples Inst | | 76% |
| 96 | Natcoll Design Technology | | 76% |
| 97 | Electec National College of Technology | | 76% |
| 98 | MSL Training Limited | | 76% |
| 99 | ATC New Zealand | | 75% |
| 100 | Community Colleges New Zealand Ltd | | 75% |
| 101 | Aronui Technical Training Centre | | 74% |
| 102 | Agribusiness Training Limited | | 74% |
| 103 | Alphacrucis Limited | | 74% |
| 104 | NZ Institute of Sport | | 74% |
| 105 | The Learning Connexion Ltd | | 74% |
| 106 | Raffles College of Design and Commerce | | 74% |
| 107 | Palmerston North School of Design | | 74% |

| | Median: | 71% |
|-----|--|-----|
| 86 | The Nanny Centre New Zealand Limited | 75% |
| 87 | NZ School of Outdoor Studies Limited | 75% |
| 88 | New Zealand Management Academies Ltd | 75% |
| 89 | DAS Training Solutions Limited | 75% |
| 90 | Aromaflex International Aromatherapy Sch | 74% |
| 91 | New Zealand College of Chinese Medicine | 74% |
| 92 | South Pacific College of Natural Therapy | 74% |
| 93 | Premier Hairdressing College | 73% |
| 94 | Vineyard College | 73% |
| 95 | Turanga Ararau | 73% |
| 96 | Auckland Hotel & Chefs Training School | 72% |
| 97 | Aronui Technical Training Centre | 72% |
| 98 | Aperfield Montessori Trust | 72% |
| 99 | MSL Training Limited | 71% |
| 100 | Electec National College of Technology | 71% |
| 101 | Academy of Diving Trust | 71% |
| 102 | Headquarters Hairdressing Academy | 70% |
| 103 | NZ Graduate School of Education | 70% |
| 104 | NZ School of Food & Wine | 70% |
| 105 | Sues Unlimited | 70% |
| | | |

106 International Travel College of NZ

| | Median: | 20% |
|-----|--|-----|
| 89 | Vineyard College | 16% |
| 90 | Adventure Education Limited | 15% |
| 91 | Aromaflex International Aromatherapy Sch | 14% |
| 91 | Crown Institute of Studies | 14% |
| 91 | Institute of Applied Learning Limited | 14% |
| 94 | The New Zealand College of Massage | 14% |
| 95 | Occupational Safety Management (NZ) Ltd | 14% |
| 96 | Horowhenua Learning Centre | 14% |
| 97 | Headquarters Hairdressing Academy | 13% |
| 97 | NZ School of Food & Wine | 13% |
| 99 | Tipu Ora Charitable Trust | 13% |
| 100 | Lifeway College | 13% |
| 100 | Te Roopu a lwi o Te Arawa | 13% |
| 102 | MSL Training Limited | 12% |
| 103 | Waikato Institute for Leisure & Sport | 12% |
| 104 | New Zealand Institute of Education 2007 | 12% |
| 105 | Netcor Campus (NZ Education & Tourism) | 11% |
| 106 | Auckland Hotel & Chefs Training School | 11% |
| 106 | Wellington Nannies College Limited | 11% |
| 108 | Ag Challenge Ltd | 11% |
| 109 | Samala Robinson Academy | 11% |

| | 3 | | |
|-----|---|---------|-----|
| | | Median: | 66% |
| 87 | Aronui Technical Training Centre | | 70% |
| 88 | Te Wananga Takiura | | 70% |
| 89 | Rapu Ki Rua Institute | | 70% |
| 90 | New Zealand Institute of Fashion Tech | | 69% |
| 91 | Taruna College | | 69% |
| 92 | Northland Hairdressing Training School | | 68% |
| 93 | The New Zealand College of Massage | | 67% |
| 94 | Bethlehem Tertiary Institute | | 67% |
| 95 | Hair to Train | | 67% |
| 96 | G and H Training Limited | | 67% |
| 97 | Freelance Animation School Limited | | 67% |
| 98 | Cut Above Academy | | 67% |
| 98 | Solomon Group | | 67% |
| 100 | NZ School of Outdoor Studies Limited | | 66% |
| 101 | New Zealand Institute of Education 2007 | | 66% |
| 102 | Electec National College of Technology | | 66% |
| 103 | International Travel College of NZ | | 66% |
| 104 | New Zealand Career College Limited | | 65% |
| 105 | Fairview Educational Services Limited | | 65% |
| 106 | Laidlaw College | | 65% |
| 107 | ATC New Zealand | | 65% |

| How to read the graphs: | | | | | | | | | |
|-------------------------|--------------|------------|--|--|--|--|--|--|--|
| 00 | Lorem ipsum | 00% | | | | | | | |
| | Organisation | Percentage | | | | | | | |

Disclaimer: The results in this report are generated from data submitted by Tertiary Education Organisations. While efforts have been made to verify the information, the Tertiary Education Commission does not attest to the accuracy or completeness of the results.

Report Name: ÞZÁJ&@[|Á-ÁQ[å/BÁÝ ð]^

Report Version: 3 Page Title: Comparative Educational Performance Date/Time Created: 03/09/2010 - 16:45



NZ School of Food & Wine

Organisation Type: Private Training Establishment Year: 2009



This measure shows the proportion of courses in a given year that are successfully completed.



Completion of Qualifications

This measure shows the proportion of students in a given year who complete a qualification.



Student Progression to Higher Level Study

This measure shows the proportion of students in a given year who progress to study at a higher level after completing a



This measure shows the proportion of students in a given year that complete a qualification or re-enrol at the same tertiary

| tilat | are eaconomically completion. | | | | | | quali | fication at levels 1 - 4. | _ | | edu | cation organisation in the following year. | | |
|-------|---|-------|-----|--|---------|-----|-------|--|---------|-----|-----|--|---------|-----|
| | Median | : 74% | | | Median: | 71% | | | Median: | 20% | | | Median: | 66% |
| 108 | The Nanny Centre New Zealand Limited | 73% | 107 | IT Training Limited | | 69% | 110 | Air New Zealand Ltd (People Devt & Trng) | | 10% | 108 | Workforce Development Limited | | 65% |
| 109 | Waikato Centre for Herbal Medicine Ltd | 73% | 108 | NZ Institute of Sport | | 69% | 111 | Elliott Hairdressing Training Centre | | 10% | 110 | Alphacrucis Limited | | 64% |
| 110 | Vineyard College | 73% | 109 | Lotus Holistic Centre | | 68% | 112 | Wellington School of Beauty 2005 Ltd | | 10% | 111 | Auckland Hotel & Chefs Training School | | 64% |
| 111 | Headquarters Hairdressing Academy | 73% | 110 | Queenstown Resort College | | 68% | 113 | Porse ECE Training (NZ) Ltd | | 10% | 112 | Te Ata Hou Trust | | 64% |
| 112 | Eastbay Rural Ed Activities Prog (REAP) | 73% | 112 | Cut Above Academy | | 67% | 114 | ILP Education & Training Ltd | | 10% | 113 | Eastbay Rural Ed Activities Prog (REAP) | | 63% |
| 113 | Elite International | 73% | 113 | Techtorium NZ Institute of Info Tech | | 67% | 115 | Computer Power Institute | | 9% | 114 | North Shore International Academy | | 63% |
| 114 | NZ Graduate School of Education | 72% | 114 | Elite International | | 67% | 116 | New Zealand Radio Training School | | 9% | 115 | International College of Camille | | 63% |
| 115 | International Pacific College | 72% | 115 | BEST Pacific Institute of Education | | 67% | 117 | Travel Careers and Training Limited | | 8% | 116 | NZ Institute of Sport | | 62% |
| 116 | Auckland Hotel & Chefs Training School | 72% | 116 | Northland Hairdressing Training School | | 67% | 118 | North Shore International Academy | | 8% | 117 | DAS Training Solutions Limited | | 62% |
| 117 | Turanga Ararau | 72% | 116 | Te Kura Motuhake O Te Ataarangi | | 67% | 119 | Mr Barber Ltd | | 8% | 118 | ACTS Auckland City Training School | | 62% |
| 118 | Education & Training Consultants | 72% | 118 | Te Wananga Whare Tapere O Takitimu | | 67% | 120 | Ruben Blades Hairdressing Academy | | 7% | 119 | Servilles Academy of Hairdressing | | 62% |
| 119 | Target Education | 72% | 119 | Maata Waka Enterprises | | 66% | 121 | G and H Training Limited | | 7% | 120 | Maata Waka Enterprises | | 62% |
| 120 | Ag Challenge Ltd | 72% | 120 | New Zealand Welding School | | 66% | 122 | Taruna College | | 7% | 121 | Avonmore Tertiary Academy | | 61% |
| 121 | New Zealand Management Academies Ltd | 72% | 121 | Quantum Learning NZ Ltd | | 66% | 123 | Ellipse Institute | | 7% | 122 | New Zealand Management Academies Ltd | | 61% |
| 122 | International College of Camille | 71% | 122 | Alphacrucis Limited | | 65% | 124 | WellCare Education Ltd | | 6% | 123 | SAE Institute | | 61% |
| 123 | Wellington Catholic Education Centre | 71% | 123 | Servilles Academy of Hairdressing | | 64% | 125 | Northland Hairdressing Training School | | 6% | 124 | Martin-Hautus Pacific Peoples Inst | | 61% |
| 124 | Te Wananga Whare Tapere O Takitimu | 71% | 124 | Adventure Education Limited | | 63% | 126 | Premier Hairdressing College | | 6% | 125 | Education & Training Consultants | | 60% |
| 125 | SAE Institute | 71% | 125 | Anamata | | 63% | 127 | Chubb New Zealand Limited | | 5% | 126 | Waikato Centre for Herbal Medicine Ltd | | 60% |
| 126 | New Zealand Career College Limited | 71% | 126 | Pacific Training Institute | | 62% | 128 | Framework Solutions Ltd | | 5% | 127 | Premier Hairdressing College | | 60% |
| 127 | IT Training Limited | 71% | 127 | SAE Institute | | 62% | 129 | New Zealand College of Chinese Medicine | | 5% | 128 | Ellipse Institute | | 60% |
| 128 | New Zealand Career College (2010) Ltd | 71% | 128 | Canterbury College of Natural Medicine | | 62% | 130 | Community Colleges New Zealand Ltd | | 4% | 129 | Elite International | | 60% |
| | | | | | | | | | | | | | | |

How to read the graphs: 00% 00 Lorem ipsum Organisation Percentage

Disclaimer: The results in this report are generated from data submitted by Tertiary Education Organisations. While efforts have been made to verify the information, the Tertiary Education Commission does not attest to the accuracy or completeness of the results

Report Name: ÞZÁÙ&@ [|Á ÁØ [åÁBÁ ð å ^

Date Effective: 1 September, 2010 Report Version: 3 Page Title: Comparative Educational Performance

Date/Time Created: 03/09/2010 - 16:45



NZ School of Food & Wine

Organisation Type: Private Training Establishment Year: 2009



This measure shows the proportion of courses in a given year that are successfully completed.



Completion of

This measure shows the proportion of students in a given year who complete a qualification.



Student Progression to Higher Level Study

This measure shows the proportion of students in a given year who progress to study at a higher level after completing a qualification at levels 1 - 4.



This measure shows the proportion of students in a given year that complete a qualification or re-enrol at the same tertiary education organisation in the following year.

| | | Median: | 74% | | | Median: | 71% |
|-----|--|---------|-----|-----|--|---------|-----|
| 129 | Cut Above Academy | | 71% | 129 | Polyethnic Institute of Studies | | 61% |
| 130 | Tumahaurangi Trust | | 71% | 130 | G and H Training Limited | | 61% |
| 131 | G and H Training Limited | | 70% | 131 | National College of Security Personnel | | 61% |
| 132 | CPS Training | | 70% | 132 | Laidlaw College | | 61% |
| 133 | Northland Hairdressing Training School | | 69% | 133 | CPS Training | | 60% |
| 134 | Ecumenical Board of Theological Studies | | 69% | 133 | Palmerston North School of Design | | 60% |
| 135 | The College of Future Learning NZ | | 69% | 135 | Quality Education | | 59% |
| 136 | Netcor Campus (NZ Education & Tourism) | | 69% | 136 | North Shore International Academy | | 59% |
| 137 | National College of Security Personnel | | 68% | 137 | Avonmore Tertiary Academy | | 59% |
| 138 | Fairview Educational Services Limited | | 68% | 138 | Fairview Educational Services Limited | | 58% |
| 139 | School of Business Limited | | 68% | 139 | Going Places | | 58% |
| 140 | NZ School of Food & Wine | | 68% | 140 | AMS Group Training | | 58% |
| 141 | Quantum Learning NZ Ltd | | 68% | 141 | Bethlehem Tertiary Institute | | 57% |
| 142 | Maata Waka Enterprises | | 67% | 142 | ATC New Zealand | | 56% |
| 143 | International College of Auckland | | 67% | 143 | Waikato Institute of Education | | 55% |
| 144 | Trade Education | | 67% | 144 | EOS Computer Training Limited | | 55% |
| 146 | Te Kura Motuhake O Te Ataarangi | | 67% | 145 | Ag Challenge Ltd | | 55% |
| 147 | The Professional Bar & Restaurant School | | 66% | 146 | Waikato School of Hairdressing Limited | | 55% |
| 148 | Waikato Institute for Leisure & Sport | | 66% | 147 | Raffles College of Design and Commerce | | 54% |
| 149 | New Zealand Welding School | | 66% | 148 | Freelance Animation School Limited | | 52% |
| 150 | Workforce Development Limited | | 66% | 149 | Waikato Institute for Leisure & Sport | | 51% |

| | | Me | edian: | 20% |
|---|-----|--|--------|-----|
| , | 131 | Elite International | | 4% |
| | 132 | AMS Group Training | | 3% |
| , | 133 | Alpha Training and Development Centre | | 0% |
| | 133 | Blueprint Centre For Learning | | 0% |
| , | 133 | International College of Auckland | | 0% |
| | 133 | International College of Camille | | 0% |
| , | 133 | Kyrewood Equestrian Centre | | 0% |
| , | 133 | Land Based Training Ltd | | 0% |
| , | 133 | National School of Aesthetics | | 0% |
| | 133 | Nelson Technical Institute Ltd | | 0% |
| , | 133 | NZ Inst of Electrolysis & Beauty Therapy | | 0% |
| | 133 | NZ School of Acupuncture & TCM | | 0% |
| , | 133 | NZ School of Outdoor Studies Limited | | 0% |
| , | 133 | Plant and Food Research | | 0% |
| , | 133 | School of Business Limited | | 0% |
| , | 133 | Success Maker Education Centre | | 0% |
| , | 133 | The College of Future Learning NZ | | 0% |
| , | 133 | The NZ School of Travel & Tourism | | 0% |
| , | 133 | Trade Education | | 0% |
| , | 133 | Tumahaurangi Trust | | 0% |
| | | | | |

| | | Median: | 66% |
|-----|--|---------|-----|
| 130 | Airways Training Centre | | 59% |
| 131 | Nelson Technical Institute Ltd | | 59% |
| 132 | Tectra Limited | | 59% |
| 133 | Te Whare Wananga O Te Pihopatanga | | 59% |
| 134 | IT Training Limited | | 58% |
| 135 | Waikato Institute of Education | | 57% |
| 136 | Training For You Ltd | | 57% |
| 137 | Waikato Institute for Leisure & Sport | | 57% |
| 138 | Waikato School of Hairdressing Limited | | 57% |
| 139 | Sues Unlimited | | 57% |
| 140 | Anamata | | 56% |
| 141 | Good Shepherd College - Te Hepara Pai | | 56% |
| 142 | New Zealand Welding School | | 56% |
| 143 | Bay of Plenty College of Homeopathy | | 55% |
| 144 | Community Colleges New Zealand Ltd | | 55% |
| 145 | AMS Group Training | | 55% |
| 146 | Pacific Training Institute | | 55% |
| 147 | National College of Security Personnel | | 53% |
| 148 | Agribusiness Training Limited | | 52% |
| 149 | Metro Training Services Limited | | 52% |
| 150 | Te Wananga Whare Tanere O Takitimu | | 51% |

How to read the graphs: 00% 00 Lorem ipsum Organisation Percentage

Disclaimer: The results in this report are generated from data submitted by Tertiary Education Organisations. While efforts have been made to verify the information, the Tertiary Education Commission does not attest to the accuracy or completeness of the results

Report Name: ÞZÁÙ&@ [|Á ÁØ [åÁBÁ ð å ^

Report Version: 3 Page Title: Comparative Educational Performance Date/Time Created: 03/09/2010 - 16:45

Date Effective: 1 September, 2010



NZ School of Food & Wine

Organisation Type: Private Training Establishment Year: 2009



This measure shows the proportion of courses in a given year that are successfully completed.



Completion of **Q**ualifications

This measure shows the proportion of students in a given year who complete a qualification.



Student Progression to Higher Level Study

This measure shows the proportion of students in a given year who progress to study at a higher level after completing a qualification at levels 1 - 4.



Students **Retained in Study**

This measure shows the proportion of students in a given year that complete a qualification or re-enrol at the same tertiary

| | | Median: | 74% | | | Median: | 71% |
|-----|--|---------|-----|-----|--|---------|-----|
| 151 | Servilles Academy of Hairdressing | | 65% | 150 | Workforce Development Limited | | 51% |
| 152 | Nelson Technical Institute Ltd | | 64% | 151 | New Zealand Skydiving School Ltd | | 50% |
| 153 | The Hairdressing College | | 64% | 152 | Wellington Catholic Education Centre | | 50% |
| 154 | Going Places | | 64% | 153 | Patrick's Hairdressing Training School | | 50% |
| 155 | Adventure Education Limited | | 64% | 154 | Martin-Hautus Pacific Peoples Inst | | 49% |
| 156 | EOS Computer Training Limited | | 64% | 155 | Ruben Blades Hairdressing Academy | | 48% |
| 157 | Waikato Institute of Education | | 64% | 156 | Gestalt Institute of NZ | | 46% |
| 158 | New Zealand Skydiving School Ltd | | 63% | 157 | Advanced Training Academy Limited | | 46% |
| 159 | Success Maker Education Centre | | 63% | 158 | Royal Business College | | 45% |
| 160 | Quality Education | | 63% | 159 | Te Roopu a Iwi o Te Arawa | | 45% |
| 161 | Patrick's Hairdressing Training School | | 62% | 160 | School of Business Limited | | 45% |
| 162 | Training For You Ltd | | 62% | 161 | Metro Training Services Limited | | 44% |
| 163 | Waikato School of Hairdressing Limited | | 62% | 162 | Good Shepherd College - Te Hepara Pai | | 43% |
| 164 | The NZ School of Travel & Tourism | | 62% | 163 | Chubb New Zealand Limited | | 42% |
| 165 | Avonmore Tertiary Academy | | 62% | 164 | The Hairdressing Academy Ltd | | 42% |
| 166 | BEST Pacific Institute of Education | | 62% | 165 | Wellpark College of Natural Therapies | | 40% |
| 167 | AMS Group Training | | 62% | 166 | Winters the School of Hairdressing | | 40% |
| 168 | Action Adventure | | 60% | 167 | Success Maker Education Centre | | 39% |
| 169 | International Travel College of NZ | | 60% | 168 | Te Wananga Takiura | | 39% |
| 170 | Auckland College of Classical Homeopathy | | 60% | 169 | The Professional Bar & Restaurant School | | 39% |
| 171 | Aromaflex International Aromatherapy Sch | | 59% | 170 | NZ Training Centre | | 38% |
| | | | | | | | |

| edu | cation organisation in the following year. | | |
|-----|--|---------|-----|
| | | Median: | 669 |
| 151 | Palmerston North School of Design | | 50% |
| 152 | The Learning Connexion Ltd | | 50% |
| 153 | Polyethnic Institute of Studies | | 48% |
| 154 | Action Adventure | | 48% |
| 155 | Advance Training Centres Limited | | 46% |
| 156 | Crown Institute of Studies | | 46% |
| 157 | Royal Business College | | 44% |
| 157 | Te Roopu a Iwi o Te Arawa | | 44% |
| 159 | Raffles College of Design and Commerce | | 44% |
| 160 | Chubb New Zealand Limited | | 43% |
| 161 | Going Places | | 43% |
| 162 | Aperfield Montessori Trust | | 43% |
| 162 | The Hairdressing Academy Ltd | | 43% |
| 164 | Ag Challenge Ltd | | 43% |
| 165 | Mara Marketing Ltd | | 43% |
| 166 | Techtorium NZ Institute of Info Tech | | 42% |
| 167 | Tumahaurangi Trust | | 42% |
| 168 | Quality Education | | 41% |
| 169 | MSL Training Limited | | 41% |
| 170 | Quantum Learning NZ Ltd | | 40% |
| 171 | Adventure Education Limited | | 40% |

How to read the graphs: 00% 00 Lorem ipsum Organisation Percentage

Page Title: Comparative Educational Performance

Disclaimer: The results in this report are generated from data submitted by Tertiary Education Organisations. While efforts have been made to verify the information, the Tertiary Education Commission does not attest to the accuracy or completeness of the results

Report Name: ÞZÁÙ&@ [|Á ÁØ [åÁBÁ ð å ^ Report Version: 3

Date Effective: 1 September, 2010

Date/Time Created: 03/09/2010 - 16:45



NZ School of Food & Wine

Organisation Type: Private Training Establishment Year: 2009



This measure shows the proportion of courses in a given year that are successfully completed.



Completion of Qualifications

This measure shows the proportion of students in a given year who complete a qualification.



Student Progression to Higher Level Study

This measure shows the proportion of students in a given year who progress to study at a higher level after completing a qualification at levels 1 - 4.



Students Retained in Study

This measure shows the proportion of students in a given year that complete a qualification or re-enrol at the same tertiary education organisation in the following year.

| | | Median: | 66% |
|-----|--|---------|-----|
| 172 | Aromaflex International Aromatherapy Sch | | 40% |
| 173 | Wellington Catholic Education Centre | | 39% |
| 174 | Winters the School of Hairdressing | | 38% |
| 175 | Institute of Applied Learning Limited | | 36% |
| 176 | ILP Education & Training Ltd | | 35% |
| 177 | Ecumenical Board of Theological Studies | | 35% |
| 179 | Naturopathic College of N Z Ltd | | 33% |
| 180 | Ruben Blades Hairdressing Academy | | 33% |
| 181 | The Professional Bar & Restaurant School | | 33% |
| 182 | Pathways College of Bible & Mission | | 32% |
| 183 | EOS Computer Training Limited | | 31% |
| 184 | Patrick's Hairdressing Training School | | 30% |
| 185 | Stotts Cengage Education | | 29% |
| 186 | The College of Future Learning NZ | | 25% |
| 187 | Practical Education Institute Ltd | | 25% |
| 188 | Success Maker Education Centre | | 23% |
| 189 | Framework Solutions Ltd | | 21% |
| 190 | Auckland College of Classical Homeopathy | | 20% |
| 191 | Directions Appearance Technology Trng | | 20% |
| 192 | Target Education | | 20% |
| 193 | Occupational Safety Management (NZ) Ltd | | 19% |

| | | Median: | 74% | | | Median: | 71% |
|-----|---------------------------------------|---------|-----|-----|--|---------|-----|
| 172 | Naturopathic College of N Z Ltd | | 57% | 171 | Naturopathic College of N Z Ltd | | 38% |
| 173 | Trinity Methodist Theological College | | 56% | 172 | Mara Marketing Ltd | | 37% |
| 174 | The New Zealand College of Massage | | 55% | 173 | Bay of Plenty College of Homeopathy | | 37% |
| 175 | Ruben Blades Hairdressing Academy | | 55% | 174 | Tumahaurangi Trust | | 35% |
| 176 | Polyethnic Institute of Studies | | 55% | 175 | Framework Solutions Ltd | | 35% |
| 177 | Bay of Plenty College of Homeopathy | | 54% | 176 | Plant and Food Research | | 33% |
| 178 | Elliott Hairdressing Training Centre | | 54% | 177 | Stotts Cengage Education | | 33% |
| 179 | Metro Training Services Limited | | 53% | 178 | Crown Institute of Studies | | 32% |
| 180 | Computer Power Institute | | 53% | 179 | ILP Education & Training Ltd | | 31% |
| 181 | Royal Business College | | 52% | 180 | Practical Education Institute Ltd | | 29% |
| 182 | Winters the School of Hairdressing | | 52% | 181 | Sir Edmund Hillary Outdoor Pursuits | | 26% |
| 183 | Practical Education Institute Ltd | | 49% | 182 | Target Education | | 25% |
| 184 | Gestalt Institute of NZ | | 49% | 183 | The NZ School of Travel & Tourism | | 25% |
| 185 | Te Roopu a Iwi o Te Arawa | | 48% | 184 | New Zealand College of Chiropractic | | 22% |
| 186 | Te Whare Wananga O Te Pihopatanga | | 48% | 185 | Ellipse Institute | | 21% |
| 187 | Plant and Food Research | | 47% | 186 | Ecumenical Board of Theological Studies | | 19% |
| 188 | The Hairdressing Academy Ltd | | 47% | 187 | Institute of Applied Learning Limited | | 18% |
| 189 | Framework Solutions Ltd | | 43% | 188 | Learning Post Limited | | 17% |
| 190 | Learning Post Limited | | 42% | 189 | Auckland College of Classical Homeopathy | | 17% |
| 191 | ILP Education & Training Ltd | | 42% | 190 | Education & Training Consultants | | 15% |
| 192 | Crown Institute of Studies | | 39% | 191 | Whitireia Performing Arts Company | | 14% |

How to read the graphs: 00% 00 Lorem ipsum Organisation Percentage

Disclaimer: The results in this report are generated from data submitted by Tertiary Education Organisations. While efforts have been made to verify the information, the Tertiary Education Commission does not attest to the accuracy or completeness of the results

Report Name: ÞZÁÙ&@ [|Á ÁØ [åÁBÁ ð å ^ Date/Time Created: 03/09/2010 - 16:45

Report Version: 3 Page Title: Comparative Educational Performance



NZ School of Food & Wine

Organisation Type: Private Training Establishment Year: 2009



This measure shows the proportion of courses in a given year that are successfully completed.

| | | Median: | 74% |
|-----|---------------------------------------|---------|-----|
| 193 | Stotts Cengage Education | | 33% |
| 194 | Chubb New Zealand Limited | | 33% |
| 195 | Institute of Applied Learning Limited | | 31% |
| 196 | Advanced Training Academy Limited | | 26% |
| 197 | Mara Marketing Ltd | | 21% |
| 199 | Directions Appearance Technology Trng | | 0% |



This measure shows the proportion of students in a given year who complete a qualification.

| | | Median: | 71% |
|--|-----|---|-----|
| | 192 | International College of Auckland | 10% |
| | 193 | Te Whare Wananga O Te Pihopatanga | 3% |
| | 194 | Directions Appearance Technology Trng | 0% |
| | 194 | New Zealand Career College (2010) Ltd | 0% |
| | 194 | Occupational Safety Management (NZ) Ltd | 0% |
| | 194 | Tipu Ora Charitable Trust | 0% |



This measure shows the proportion of students in a given year who progress to study at a higher level after completing a qualification at levels 1 - 4.



This measure shows the proportion of students in a given year that complete a qualification or re-enrol at the same tertiary education organisation in the following year.

| | Median | 1: | 66% |
|-----|---|----|-----|
| 195 | Learning Post Limited | | 17% |
| 196 | The NZ School of Travel & Tourism | | 17% |
| 197 | International College of Auckland | | 17% |
| 198 | Plant and Food Research | | 13% |
| 199 | Beauty Therapy College of New Zealand | | 0% |
| 199 | ITTI Limited | | 0% |
| 199 | New Zealand Career College 2008 Ltd | | 0% |
| 199 | New Zealand Institute of Education | | 0% |
| 199 | NZ College of Early Childhood Education | | 0% |
| 199 | School of Business Limited | | 0% |
| | | | |

How to read the graphs: 00% 00 Lorem ipsum Organisation Percentage

Disclaimer: The results in this report are generated from data submitted by Tertiary Education Organisations. While efforts have been made to verify the information, the Tertiary Education Commission does not attest to the accuracy or completeness of the results

Report Name: ÞZÁÙ&@ [|Á ÁØ [åÁBÁ ð å ^ Date Effective: 1 September, 2010 Report Version: 3