

Tertiary Education Commission Te Amorangi Mātauranga Matua

## All Private Training Establishments

## Year: 2009



# Successful Completion of **Courses**

Level 1-2	* %
Level 3-4	69%
Level 5-6	73%
Level 7-8	84%

nformation not available at this level

This measure shows the proportion of courses in a given year that are successfully completed.

About Private Training Establishments

#### Completion of Qualifications

Level 1-2	* %
Level 3-4	65%
Level 5-6	69%
Level 7-8	91%
Level 9-10	95%
*Information not av	ailable at this level

This measure shows the proportion of students in a given year who complete a qualification.

	ogression to Level Study
Level 1 Level 2 Level 3	* % * % 30%
Level 4	21%

\*Information not available at this level

This measure shows the proportion of students in a given year who progress to study at a higher level after completing a qualification at levels 1-4.

Students <b>Retained</b>	in Study
Level 1-2	* %
Level 3-4	52%
Level 5-6	68%
Level 7-8	73%
Level 9-10	73%
*Information not available	at this level

This measure shows the proportion of students in a given year who complete a qualification or re-enrol at the same tertiary education organisation in the following year.

	ì
The TEC funds 199 individual Private Training Establishments	
through its Student Achievement Component fund. These	
organisations range in size from those receiving funding for fewer	
than 20 to those receiving funding for over 1,500 equivalent	
full-time student places. The details in this document are only about	
Student Achievement Component funded provision.	

In many cases, Private Training Establishments also receive other TEC or Government funding. This, along with the differences in size means that meaningful comparison between Private Training Establishments can be difficult.

The type of students at a specific Private Training Establishment will influence its performance as well as the quality of the provision. For example, part-time and extra-mural students often have work or family commitments and cannot devote as much time and energy to their studies. They may also have different study goals.

#### Government expectations of Private Training Establishments

The Government expects Private Training Establishments to:

- Enable students to complete high-quality qualifications that lead to employment or higher-level education
- Deliver tailored learning opportunities, such as marae and iwibased provision and Pasifika learning environments
- Provide specialised qualifications and training

#### **Tertiary Education Strategy**

The Tertiary Education Strategy calls for better performance from the tertiary education sector as well as raising achievement for all learners under 25, and for Māori and Pacific learners.

Context				
Number of students in	total:		47,715	
Number of equivalent time student places:	full-		27,878	
Student ethnicity* Level of study				
European	52%	Level 1-2	0%	
Māori	26%	Level 3-4	58%	
Pacific	17%	Level 5-6	28%	
Asian	11%	Level 7-8	11%	
Other	4%	Level 9-10	1%	

\*Total may exceed 100% as some students identify with more than one ethnicity.

#### The Performance of Tertiary Education Organisations www.tec.govt.nz

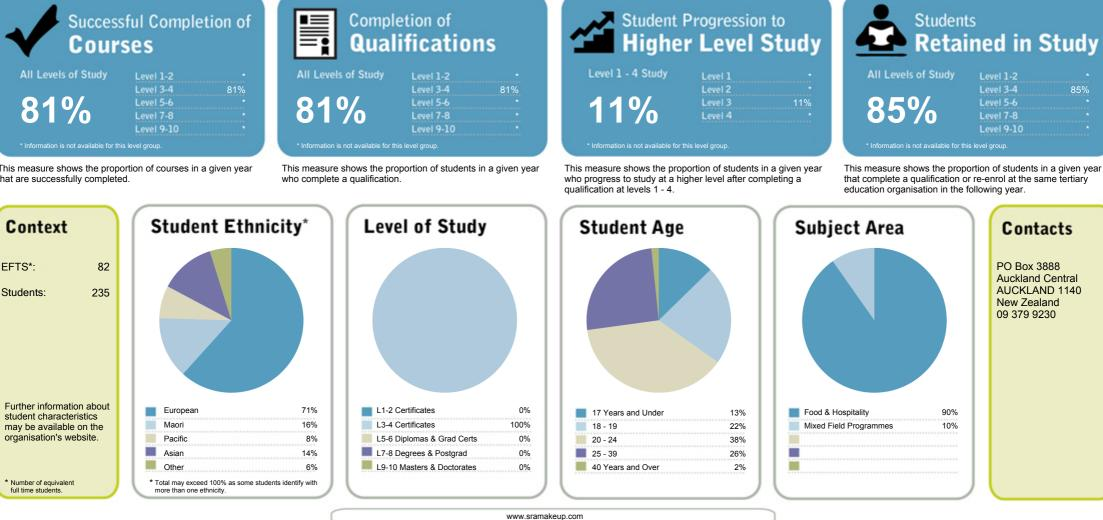


### Samala Robinson Academy



This measure shows the proportion of courses in a given year that are successfully completed.







www.tec.govt.nz

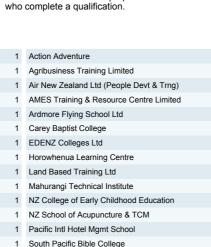
## Samala Robinson Academy

Successful Completion of nurses

Median: 74%

This measure shows the proportion of courses in a given year that are successfully completed.

	incut	. 1470		
1	EDENZ Colleges Ltd	100%	1	Action Adventure
1	Manaakitanga Aotearoa Charitable Trust	100%	1	Agribusiness Training Limited
5	South Pacific Bible College	99%	1	Air New Zealand Ltd (People Devt & Tr
6	Land Based Training Ltd	98%	1	AMES Training & Resource Centre Lim
7	Tipu Ora Charitable Trust	98%	1	Ardmore Flying School Ltd
8	College of Law New Zealand Limited	98%	1	Carey Baptist College
9	Eastwest College of Intercultural Studie	97%	1	EDENZ Colleges Ltd
10	Peter Minturn Goldsmith School Limited	97%	1	Horowhenua Learning Centre
11	New Zealand College of Chiropractic	97%	1	Land Based Training Ltd
12	NZ Training Centre	97%	1	Mahurangi Technical Institute
13	NZ School of Outdoor Studies Limited	96%	1	NZ College of Early Childhood Education
14	The New Zealand Film & Television School	95%	1	NZ School of Acupuncture & TCM
15	Occupational Safety Management (NZ) Ltd	95%	1	Pacific Intl Hotel Mgmt School
16	South Seas Film and Television School	94%	1	South Pacific Bible College
17	Rangi Ruru Early Childhood College	93%	1	Taranaki Educare Training Trust
18	Blueprint Centre For Learning	93%	1	The Learning Connexion Ltd
19	Air New Zealand Ltd (People Devt & Trng)	92%	1	Trade Education
20	Mr Barber Ltd	92%	1	Trinity Methodist Theological College
21	NZ Inst of Electrolysis & Beauty Therapy	92%	1	Whitecliffe College of Arts and Design
22	ACTS Auckland City Training School	92%	21	AIS St Helens
23	Good Shepherd College - Te Hepara Pai	92%	22	Pathways College of Bible & Mission



This measure shows the proportion of students in a given year

Qualifications

Completion of

### Organisation Type: Private Training Establishment

Median: 20%

Year: 2009



This measure shows the proportion of students in a given year who progress to study at a higher level after completing a qualification at levels 1 - 4.

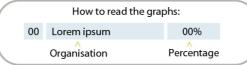
1	Pacific Training Institute	100%	
1	Peter Minturn Goldsmith School Limited	100%	
3	AMES Training & Resource Centre Limited	85%	
4	Manaakitanga Aotearoa Charitable Trust	83%	
Ę	Hungry Creek Art And Crafts School	73%	
e	Natcoll Design Technology	71%	
7	Whitecliffe College of Arts and Design	69%	
8	Hair to Train	67%	
8	Palmerston North School of Design	67%	
10	Alphacrucis Limited	66%	
11	New Zealand Tertiary College	65%	
12	Learning Post Limited	62%	
13	Martin-Hautus Pacific Peoples Inst	60%	
14	Taranaki Educare Training Trust	57%	
15	Te Wananga Takiura	56%	
16	International Travel College of NZ	53%	
17	Sir George Seymour College	50%	
18	AIS St Helens	50%	
18	Laidlaw College	50%	
18	Te Kura Motuhake O Te Ataarangi	50%	
21	Fairview Educational Services Limited	47%	



This measure shows the proportion of students in a given year that complete a gualification or re-enrol at the same tertiary education organisation in the following year.

Median: 66%

100%	1	Manaakitanga Aotearoa Charitable Trust	100%
100%	1	RuralTec Ltd	100%
85%	1	Taranaki Educare Training Trust	100%
83%	5	Trade Education	97%
73%	6	The New Zealand Film & Television School	96%
71%	7	Elliott Hairdressing Training Centre	96%
69%	8	Peter Minturn Goldsmith School Limited	95%
67%	9	Air New Zealand Ltd (People Devt & Trng)	94%
67%	10	EDENZ Colleges Ltd	94%
66%	11	Faith Bible College	93%
65%	12	Excel Ministries Schl of Performing Arts	92%
62%	13	South Pacific Bible College	92%
60%	14	The New Zealand School of Radio	91%
57%	15	South Seas Film and Television School	91%
56%	16	Wellington School of Beauty 2005 Ltd	90%
53%	17	New Zealand College of Chiropractic	90%
50%	18	Computer Power Institute	89%
50%	19	Te Kura Motuhake O Te Ataarangi	88%
50%	20	Sir Edmund Hillary Outdoor Pursuits	88%
50%	21	Blueprint Centre For Learning	87%
47%	22	College of Law New Zealand Limited	87%



Median: 71%

100%

100%

100%

100%

100%

100%

100%

100%

100%

100%

100%

100%

100%

100%

100%

100%

100%

100%

100%

99%

99%



Students

education organisation in the following year.

Retained in Study

Median: 66%

86%

86% 86%

85% 85%

85%

85% 85%

85% 84%

84% 84%

84%

84%

84%

83% 83%

83% 83% 82%

82%

This measure shows the proportion of students in a given year

that complete a gualification or re-enrol at the same tertiary

www.tec.govt.nz

## Samala Robinson Academy



This measure shows the proportion of courses in a given year that are successfully completed.

	Ν	Aedian:	74%		
24	New Zealand College of Chinese Medicine		91%	23	Ma
25	Pacific Intl Hotel Mgmt School		91%	24	M
26	New Zealand Institute of Education 2007		91%	25	Th
27	Te Ata Hou Trust		90%	26	NZ
28	Kyrewood Equestrian Centre		90%	27	Rı
29	Sir Edmund Hillary Outdoor Pursuits		90%	28	Ne
30	Carey Baptist College		90%	29	Ne
31	Advance Training Centres Limited		90%	30	De
32	Travel Careers and Training Limited		89%	31	С
33	Alpha Training and Development Centre		89%	32	BI
34	Mahurangi Technical Institute		89%	33	Lif
35	Airways Training Centre		88%	34	Ky
36	ACE Training Limited		88%	35	Ea
37	Ellipse Institute		88%	36	A
38	WellCare Education Ltd		88%	37	Ne
39	The New Zealand School of Radio		88%	38	Pł
40	New Zealand Tertiary College		87%	39	Sc
41	Design and Arts College of New Zealand		87%	40	Inf
42	Sir George Seymour College		87%	41	W
43	Whitecliffe College of Arts and Design		86%	42	Fa
44	National School of Aesthetics		86%	43	EI



Madian 740

#### Completion of Qualifications

This measure shows the proportion of students in a given year who complete a qualification.

		wiculari.	/ 1 /0
23	Manaakitanga Aotearoa Charitable Trust		98%
24	Mr Barber Ltd		98%
25	The New Zealand Film & Television School		98%
26	NZ Inst of Electrolysis & Beauty Therapy		96%
27	RuralTec Ltd		95%
28	Nelson Technical Institute Ltd		94%
29	New Zealand School of Education Limited		94%
30	Design and Arts College of New Zealand		94%
31	Corporate Academy Group		93%
32	Blueprint Centre For Learning		93%
33	Lifeway College		93%
34	Kyrewood Equestrian Centre		93%
35	Eastwest College of Intercultural Studie		92%
36	ACTS Auckland City Training School		92%
37	New Zealand Radio Training School		92%
38	Phlair International College		91%
39	South Seas Film and Television School		91%
40	International Pacific College		90%
41	WellCare Education Ltd		89%
42	Faith Bible College		89%
43	Elliott Hairdressing Training Centre		89%

### Organisation Type: Private Training Establishment

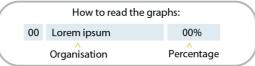
Median: 20%

Year: 2009



This measure shows the proportion of students in a given year who progress to study at a higher level after completing a qualification at levels 1 - 4.

/0		Would.	2070		
%	22	Design and Arts College of New Zealand	44%	23	Pacific Intl Hotel Mgmt School
%	24	ATC New Zealand	42%	25	Sir George Seymour College
%	25	Rapu Ki Rua Institute	42%	26	Corporate Academy Group
%	26	Academy of Diving Trust	42%	27	The Hairdressing College
%	27	Ministry Training College of NZ	41%	28	AMES Training & Resource Centre Limited
%	28	BEST Pacific Institute of Education	40%	29	Samala Robinson Academy
%	29	Mara Marketing Ltd	40%	30	Wellington Nannies College Limited
%	30	New Zealand Welding School	39%	31	New Zealand College of Chinese Medicine
%	31	Servilles Academy of Hairdressing	39%	32	Rangi Ruru Early Childhood College
%	32	NZ Institute of Sport	38%	33	Natcoll Design Technology
%	33	Agriculture New Zealand	38%	34	Travel Careers and Training Limited
%	34	Cut Above Academy	36%	35	New Zealand Tertiary College
%	35	Turanga Ararau	34%	36	Ardmore Flying School Ltd
%	36	New Zealand Management Academies Ltd	34%	36	New Zealand Skydiving School Ltd
%	37	Workforce Development Limited	34%	38	NZ School of Acupuncture & TCM
%	38	Advance Training Centres Limited	33%	39	International Pacific College
%	38	Education & Training Consultants	33%	39	NZ Training Centre
%	38	The Professional Bar & Restaurant School	33%	41	Media Design School Limited
%	42	Academy New Zealand - Group	33%	42	CPS Training
%	43	Waikato School of Hairdressing Limited	32%	43	Horowhenua Learning Centre
%	44	Training For You Ltd	31%	44	Kyrewood Equestrian Centre



Median: 71%



www.tec.govt.nz

## Samala Robinson Academy

Median: 74%

Successful Completion of Courses

This measure shows the proportion of courses in a given year that are successfully completed.

	Media	n: 74%		
45	Whitireia Performing Arts Company	86%	44	Inter
46	New Zealand Radio Training School	86%	45	Pete
47	Porse ECE Training (NZ) Ltd	86%	45	The
48	Solomon Group	86%	47	New
49	Excel Ministries Schl of Performing Arts	86%	48	The
50	North Shore International Academy	85%	49	Colle
51	Queenstown Resort College	85%	50	Natio
52	Bethlehem Tertiary Institute	85%	51	Wail
53	NZ School of Acupuncture & TCM	85%	52	Solo
54	South Pacific College of Natural Therapy	85%	53	Com
55	Wellington Nannies College Limited	84%	54	ACE
56	New Zealand Institute of Fashion Tech	84%	55	Asht
57	Faith Bible College	83%	56	Te A
58	Pathways College of Bible & Mission	83%	57	Airw
59	Taranaki Educare Training Trust	83%	58	Tect
60	Phlair International College	82%	59	Pors
61	Ashton Warner Nanny Academy	82%	60	Ran
62	Te Wananga Takiura	82%	61	Med
63	Academy New Zealand - Group	82%	62	Well
64	Aperfield Montessori Trust	82%	63	Acad
65	Canterbury College of Natural Medicine	82%	64	Alph



# Completion of **Qualifications**

This measure shows the proportion of students in a given year who complete a qualification.

		wiculari.	1170	
44	International College of Camille		89%	
45	Peter Minturn Goldsmith School Limited		88%	
45	The New Zealand School of Radio		88%	
47	New Zealand Career College Limited		87%	
48	The Hairdressing College		87%	
49	College of Law New Zealand Limited		86%	
50	National School of Aesthetics		86%	
51	Waikato Centre for Herbal Medicine Ltd		86%	
52	Solomon Group		86%	
53	Community Colleges New Zealand Ltd		85%	
54	ACE Training Limited		85%	
55	Ashton Warner Nanny Academy		84%	
56	Te Ata Hou Trust		83%	
57	Airways Training Centre		83%	
58	Tectra Limited		83%	
59	Porse ECE Training (NZ) Ltd		83%	
60	Rangi Ruru Early Childhood College		83%	
61	Media Design School Limited		82%	
62	Wellington Nannies College Limited		82%	
63	Academy New Zealand - Group		82%	
64	Alpha Training and Development Centre		82%	

### Organisation Type: Private Training Establishment

Year: 2009



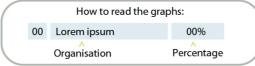
This measure shows the proportion of students in a given year who progress to study at a higher level after completing a qualification at levels 1 - 4.

45	ACTS Auckland City Training School	31%	44	Land B
46	New Zealand Institute of Fashion Tech	31%	44	NZ Inst
47	Going Places	31%	47	Whitec
48	Winters the School of Hairdressing	30%	48	Queen
49	Advanced Training Academy Limited	29%	49	Advand
50	Practical Education Institute Ltd	29%	50	Eastwe
51	Anamata	29%	51	The Na
52	Action Adventure	28%	52	Acader
53	Phlair International College	28%	53	ACE TI
55	Quality Education	28%	54	Design
56	Excel Ministries Schl of Performing Arts	27%	55	Lotus H
57	Corporate Academy Group	27%	56	New Ze
58	Agribusiness Training Limited	26%	57	Ministry
59	Waikato Institute of Education	26%	58	Nationa
60	EOS Computer Training Limited	26%	59	New Ze
61	Directions Appearance Technology Trng	25%	60	Phlair I
61	IT Training Limited	25%	61	Ashton
61	Metro Training Services Limited	25%	62	Agricul
61	The New Zealand School of Radio	25%	63	Tipu O
65	Naturopathic College of N Z Ltd	25%	64	Gestalt
65	Polyethnic Institute of Studies	25%	65	Hungry



This measure shows the proportion of students in a given year that complete a qualification or re-enrol at the same tertiary education organisation in the following year.

Median:	20%			Median:	66%
	31%	44	Land Based Training Ltd		82%
	31%	44	NZ Inst of Electrolysis & Beauty Therapy		82%
	31%	47	Whitecliffe College of Arts and Design		82%
	30%	48	Queenstown Resort College		82%
	29%	49	Advanced Training Academy Limited		81%
	29%	50	Eastwest College of Intercultural Studie		81%
	29%	51	The Nanny Centre New Zealand Limited		81%
	28%	52	Academy New Zealand - Group		80%
	28%	53	ACE Training Limited		80%
	28%	54	Design and Arts College of New Zealand		80%
	27%	55	Lotus Holistic Centre		80%
	27%	56	New Zealand Radio Training School		79%
	26%	57	Ministry Training College of NZ		78%
	26%	58	National School of Aesthetics		78%
	26%	59	New Zealand School of Education Limited		78%
	25%	60	Phlair International College		78%
	25%	61	Ashton Warner Nanny Academy		78%
	25%	62	Agriculture New Zealand		78%
	25%	63	Tipu Ora Charitable Trust		77%
	25%	64	Gestalt Institute of NZ		76%
	25%	65	Hungry Creek Art And Crafts School		75%



Median: 71%



www.tec.govt.nz

## Samala Robinson Academy

Median: 74%

Successful Completion of Courses

This measure shows the proportion of courses in a given year that are successfully completed.

		median:	74%		
66	Ardmore Flying School Ltd		82%	65	Si
67	Techtorium NZ Institute of Info Tech		81%	66	Ra
68	Samala Robinson Academy		81%	67	Sa
69	Horowhenua Learning Centre		81%	68	Ex
70	Taruna College		81%	69	Ne
71	Media Design School Limited		81%	70	Ea
72	Wellpark College of Natural Therapies		80%	71	Ac
73	Corporate Academy Group		80%	72	Th
74	Tectra Limited		80%	73	Ηι
75	Pacific Training Institute		80%	74	Mi
76	AMES Training & Resource Centre Limited		80%	75	Th
77	Agriculture New Zealand		79%	76	Та
78	DAS Training Solutions Limited		79%	77	Tr
79	Lotus Holistic Centre		79%	78	Ne
80	AIS St Helens		79%	79	Сс
81	Hungry Creek Art And Crafts School		79%	80	Na
82	Freelance Animation School Limited		79%	81	Ne
83	Laidlaw College		79%	82	Tr
84	Sues Unlimited		78%	83	Ne
85	New Zealand School of Education Limited		78%	84	Ha
86	Academy of Diving Trust		78%	85	Ag



# Completion of **Qualifications**

This measure shows the proportion of students in a given year who complete a qualification.

65	Sir George Seymour College	82%
66	Rapu Ki Rua Institute	81%
67	Samala Robinson Academy	81%
68	Excel Ministries Schl of Performing Arts	80%
69	Netcor Campus (NZ Education & Tourism)	80%
70	Eastbay Rural Ed Activities Prog (REAP)	80%
71	Advance Training Centres Limited	80%
72	The New Zealand College of Massage	80%
73	Hungry Creek Art And Crafts School	80%
74	Ministry Training College of NZ	80%
75	The College of Future Learning NZ	79%
76	Taruna College	79%
77	Training For You Ltd	78%
78	New Zealand Tertiary College	78%
79	Computer Power Institute	78%
80	Natcoll Design Technology	77%
81	New Zealand Institute of Fashion Tech	77%
82	Travel Careers and Training Limited	77%
83	New Zealand Institute of Education 2007	76%
84	Hair to Train	76%
85	Agriculture New Zealand	76%

### Organisation Type: Private Training Establishment

Median: 20%

Year: 2009



This measure shows the proportion of students in a given year who progress to study at a higher level after completing a qualification at levels 1 - 4.

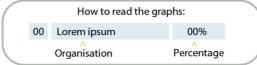
67	Tectra Limited	24%	66	ę
68	Quantum Learning NZ Ltd	23%	67	1
69	Aronui Technical Training Centre	22%	68	F
70	Northern Business College (Head Office)	22%	69	I
71	Raffles College of Design and Commerce	21%	70	۱
72	The Hairdressing College	21%	71	1
73	Sir Edmund Hillary Outdoor Pursuits	21%	72	(
74	National College of Security Personnel	20%	73	E
74	Solomon Group	20%	74	1
74	The Hairdressing Academy Ltd	20%	75	1
78	Avonmore Tertiary Academy	19%	76	1
79	The Nanny Centre New Zealand Limited	19%	77	L
80	Electec National College of Technology	18%	78	۱
80	Te Ata Hou Trust	18%	79	1
82	EDENZ Colleges Ltd	17%	80	ł
83	Ashton Warner Nanny Academy	17%	81	١
83	Eastbay Rural Ed Activities Prog (REAP)	17%	82	1
85	RuralTec Ltd	16%	83	I
86	Mahurangi Technical Institute	16%	84	(
87	Stotts Cengage Education	16%	85	
88	DAS Training Solutions Limited	16%	86	1



This measure shows the proportion of students in a given year that complete a qualification or re-enrol at the same tertiary education organisation in the following year.

Median: 66%

)		Med	dian:	66%
•	66	South Pacific College of Natural Therapy		75%
,	67	Alpha Training and Development Centre		75%
,	68	Porse ECE Training (NZ) Ltd		75%
,	69	Mr Barber Ltd		75%
,	70	WellCare Education Ltd		74%
,	71	NZ School of Food & Wine		74%
,	72	Canterbury College of Natural Medicine		74%
•	73	BEST Pacific Institute of Education		73%
,	74	Academy of Diving Trust		73%
•	75	NZ Graduate School of Education		72%
•	76	AIS St Helens		72%
	77	Lifeway College		72%
•	78	Wellpark College of Natural Therapies		72%
•	79	Netcor Campus (NZ Education & Tourism)		72%
•	80	Headquarters Hairdressing Academy		71%
•	81	Vineyard College		71%
	82	Northern Business College (Head Office)		71%
•	83	Mahurangi Technical Institute		71%
•	84	Carey Baptist College		71%
•	85	Turanga Ararau		70%
,	86	NZ College of Early Childhood Education		70%



Median: 71%



www.tec.govt.nz

## Samala Robinson Academy

Successful Completion of nurses



Median: 74%

This measure shows the proportion of courses in a given year that are successfully completed.

	Me	edian:	74%		
87	Anamata		78%	86	The N
88	Ministry Training College of NZ		78%	87	NZ Sc
89	Rapu Ki Rua Institute		77%	88	New Z
90	Hair to Train		77%	89	DAS T
91	Lifeway College		77%	90	Aroma
92	Premier Hairdressing College		77%	91	New Z
93	RuralTec Ltd		77%	92	South
94	NZ College of Early Childhood Education		77%	93	Premie
95	Martin-Hautus Pacific Peoples Inst		76%	94	Vineya
96	Natcoll Design Technology		76%	95	Turang
97	Electec National College of Technology		76%	96	Auckla
98	MSL Training Limited		76%	97	Aronui
99	ATC New Zealand		75%	98	Aperfie
100	Community Colleges New Zealand Ltd		75%	99	MSL T
101	Aronui Technical Training Centre		74%	100	Electe
102	Agribusiness Training Limited		74%	101	Acade
103	Alphacrucis Limited		74%	102	Heado
104	NZ Institute of Sport		74%	103	NZ Gr
105	The Learning Connexion Ltd		74%	104	NZ Sc
106	Raffles College of Design and Commerce		74%	105	Sues I
107	Palmerston North School of Design		74%	106	Interna



#### Completion of Qualifications

This measure shows the proportion of students in a given year who complete a qualification.

		Median:	71%	
86	The Nanny Centre New Zealand Limited		75%	
87	NZ School of Outdoor Studies Limited		75%	
88	New Zealand Management Academies Ltd		75%	
89	DAS Training Solutions Limited		75%	
90	Aromaflex International Aromatherapy Sch		74%	
91	New Zealand College of Chinese Medicine		74%	
92	South Pacific College of Natural Therapy		74%	
93	Premier Hairdressing College		73%	
94	Vineyard College		73%	
95	Turanga Ararau		73%	
96	Auckland Hotel & Chefs Training School		72%	
97	Aronui Technical Training Centre		72%	
98	Aperfield Montessori Trust		72%	
99	MSL Training Limited		71%	
100	Electec National College of Technology		71%	
101	Academy of Diving Trust		71%	
102	Headquarters Hairdressing Academy		70%	
103	NZ Graduate School of Education		70%	
104	NZ School of Food & Wine		70%	
105	Sues Unlimited		70%	
106	International Travel College of NZ		69%	

## Organisation Type: Private Training Establishment

Year: 2009



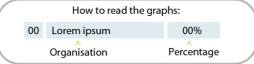
This measure shows the proportion of students in a given year who progress to study at a higher level after completing a qualification at levels 1 - 4.

		wicdian.	2070		
89	Vineyard College		16%	87	A
90	Adventure Education Limited		15%	88	Т
91	Aromaflex International Aromatherapy Sch		14%	89	R
91	Crown Institute of Studies		14%	90	N
91	Institute of Applied Learning Limited		14%	91	Т
94	The New Zealand College of Massage		14%	92	N
95	Occupational Safety Management (NZ) Ltd		14%	93	Т
96	Horowhenua Learning Centre		14%	94	В
97	Headquarters Hairdressing Academy		13%	95	Н
97	NZ School of Food & Wine		13%	96	G
99	Tipu Ora Charitable Trust		13%	97	F
100	Lifeway College		13%	98	С
100	Te Roopu a lwi o Te Arawa		13%	98	S
102	MSL Training Limited		12%	100	N
103	Waikato Institute for Leisure & Sport		12%	101	N
104	New Zealand Institute of Education 2007		12%	102	E
105	Netcor Campus (NZ Education & Tourism)		11%	103	Ir
106	Auckland Hotel & Chefs Training School		11%	104	N
106	Wellington Nannies College Limited		11%	105	F
108	Ag Challenge Ltd		11%	106	L
109	Samala Robinson Academy		11%	107	A



This measure shows the proportion of students in a given year that complete a qualification or re-enrol at the same tertiary education organisation in the following year.

Median:	20%		Ν	/ledian:	66%
	16%	87	Aronui Technical Training Centre		70%
	15%	88	Te Wananga Takiura		70%
	14%	89	Rapu Ki Rua Institute		70%
	14%	90	New Zealand Institute of Fashion Tech		69%
	14%	91	Taruna College		69%
	14%	92	Northland Hairdressing Training School		68%
	14%	93	The New Zealand College of Massage		67%
	14%	94	Bethlehem Tertiary Institute		67%
	13%	95	Hair to Train		67%
	13%	96	G and H Training Limited		67%
	13%	97	Freelance Animation School Limited		67%
	13%	98	Cut Above Academy		67%
	13%	98	Solomon Group		67%
	12%	100	NZ School of Outdoor Studies Limited		66%
	12%	101	New Zealand Institute of Education 2007		66%
	12%	102	Electec National College of Technology		66%
	11%	103	International Travel College of NZ		66%
	11%	104	New Zealand Career College Limited		65%
	11%	105	Fairview Educational Services Limited		65%
	11%	106	Laidlaw College		65%
	11%	107	ATC New Zealand		65%



Median: 71%



www.tec.govt.nz

## Samala Robinson Academy



This measure shows the proportion of courses in a given year that are successfully completed.

		Median:	74%		
108	The Nanny Centre New Zealand Limited		73%	107	IT Training I
109	Waikato Centre for Herbal Medicine Ltd		73%	108	NZ Institute
110	Vineyard College		73%	109	Lotus Holist
111	Headquarters Hairdressing Academy		73%	110	Queenstown
112	Eastbay Rural Ed Activities Prog (REAP)		73%	112	Cut Above A
113	Elite International		73%	113	Techtorium
114	NZ Graduate School of Education		72%	114	Elite Interna
115	International Pacific College		72%	115	BEST Pacifi
116	Auckland Hotel & Chefs Training School		72%	116	Northland H
117	Turanga Ararau		72%	116	Te Kura Mo
118	Education & Training Consultants		72%	118	Te Wanang
119	Target Education		72%	119	Maata Waka
120	Ag Challenge Ltd		72%	120	New Zealan
121	New Zealand Management Academies Ltd		72%	121	Quantum Le
122	International College of Camille		71%	122	Alphacrucis
123	Wellington Catholic Education Centre		71%	123	Servilles Ac
124	Te Wananga Whare Tapere O Takitimu		71%	124	Adventure E
125	SAE Institute		71%	125	Anamata
126	New Zealand Career College Limited		71%	126	Pacific Train
127	IT Training Limited		71%	127	SAE Institut
128	New Zealand Career College (2010) Ltd		71%	128	Canterbury



Completion of

6		N	ledian:	71%	
6	107	IT Training Limited		69%	
6	108	NZ Institute of Sport		69%	
6	109	Lotus Holistic Centre		68%	
6	110	Queenstown Resort College		68%	
6	112	Cut Above Academy		67%	
6	113	Techtorium NZ Institute of Info Tech		67%	
6	114	Elite International		67%	
6	115	BEST Pacific Institute of Education		67%	
6	116	Northland Hairdressing Training School		67%	
6	116	Te Kura Motuhake O Te Ataarangi		67%	
6	118	Te Wananga Whare Tapere O Takitimu		67%	
6	119	Maata Waka Enterprises		66%	
6	120	New Zealand Welding School		66%	
6	121	Quantum Learning NZ Ltd		66%	
6	122	Alphacrucis Limited		65%	
6	123	Servilles Academy of Hairdressing		64%	
6	124	Adventure Education Limited		63%	
6	125	Anamata		63%	
6	126	Pacific Training Institute		62%	
6	127	SAE Institute		62%	
6	128	Canterbury College of Natural Medicine		62%	

### Organisation Type: Private Training Establishment

Year: 2009



This measure shows the proportion of students in a given year who progress to study at a higher level after completing a qualification at levels 1 - 4.

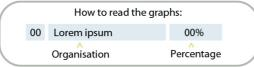
		Median:	20%		
110	Air New Zealand Ltd (People Devt & Trng)		10%	108	١
111	Elliott Hairdressing Training Centre		10%	110	1
112	Wellington School of Beauty 2005 Ltd		10%	111	1
113	Porse ECE Training (NZ) Ltd		10%	112	٦
114	ILP Education & Training Ltd		10%	113	E
115	Computer Power Institute		9%	114	1
116	New Zealand Radio Training School		9%	115	I
117	Travel Careers and Training Limited		8%	116	1
118	North Shore International Academy		8%	117	[
119	Mr Barber Ltd		8%	118	1
120	Ruben Blades Hairdressing Academy		7%	119	ŝ
121	G and H Training Limited		7%	120	I
122	Taruna College		7%	121	1
123	Ellipse Institute		7%	122	1
124	WellCare Education Ltd		6%	123	ŝ
125	Northland Hairdressing Training School		6%	124	I
126	Premier Hairdressing College		6%	125	E
127	Chubb New Zealand Limited		5%	126	۱
128	Framework Solutions Ltd		5%	127	F
129	New Zealand College of Chinese Medicine		5%	128	E
130	Community Colleges New Zealand Ltd		4%	129	E



This measure shows the proportion of students in a given year that complete a qualification or re-enrol at the same tertiary education organisation in the following year.

Median: 66%

%			Median:	66%
%	108	Workforce Development Limited		65%
%	110	Alphacrucis Limited		64%
%	111	Auckland Hotel & Chefs Training School		64%
%	112	Te Ata Hou Trust		64%
%	113	Eastbay Rural Ed Activities Prog (REAP)		63%
%	114	North Shore International Academy		63%
%	115	International College of Camille		63%
%	116	NZ Institute of Sport		62%
%	117	DAS Training Solutions Limited		62%
%	118	ACTS Auckland City Training School		62%
%	119	Servilles Academy of Hairdressing		62%
%	120	Maata Waka Enterprises		62%
%	121	Avonmore Tertiary Academy		61%
%	122	New Zealand Management Academies Ltd		61%
%	123	SAE Institute		61%
%	124	Martin-Hautus Pacific Peoples Inst		61%
%	125	Education & Training Consultants		60%
%	126	Waikato Centre for Herbal Medicine Ltd		60%
%	127	Premier Hairdressing College		60%
%	128	Ellipse Institute		60%
%	129	Elite International		60%





www.tec.govt.nz

## Samala Robinson Academy

Successful Completion of **Courses** 



## **E** Qualifications

This measure shows the proportion of courses in a given year that are successfully completed.

	Med	ian: 74%		
129	Cut Above Academy	71%	129	Polyethnic Institu
130	Tumahaurangi Trust	71%	130	G and H Training
131	G and H Training Limited	70%	131	National College
132	CPS Training	70%	132	Laidlaw College
133	Northland Hairdressing Training School	69%	133	CPS Training
134	Ecumenical Board of Theological Studies	69%	133	Palmerston Nort
135	The College of Future Learning NZ	69%	135	Quality Educatio
136	Netcor Campus (NZ Education & Tourism)	69%	136	North Shore Inte
137	National College of Security Personnel	68%	137	Avonmore Tertia
138	Fairview Educational Services Limited	68%	138	Fairview Educati
139	School of Business Limited	68%	139	Going Places
140	NZ School of Food & Wine	68%	140	AMS Group Trai
141	Quantum Learning NZ Ltd	68%	141	Bethlehem Tertia
142	Maata Waka Enterprises	67%	142	ATC New Zealar
143	International College of Auckland	67%	143	Waikato Institute
144	Trade Education	67%	144	EOS Computer
146	Te Kura Motuhake O Te Ataarangi	67%	145	Ag Challenge Lte
147	The Professional Bar & Restaurant School	66%	146	Waikato School
148	Waikato Institute for Leisure & Sport	66%	147	Raffles College
149	New Zealand Welding School	66%	148	Freelance Anima
150	Workforce Development Limited	66%	149	Waikato Institute



Completion of

6		Me	edian:	71%
6	129	Polyethnic Institute of Studies		61%
6	130	G and H Training Limited		61%
6	131	National College of Security Personnel		61%
6	132	Laidlaw College		61%
6	133	CPS Training		60%
6	133	Palmerston North School of Design		60%
6	135	Quality Education		59%
6	136	North Shore International Academy		59%
6	137	Avonmore Tertiary Academy		59%
Ď	138	Fairview Educational Services Limited		58%
Ď	139	Going Places		58%
6	140	AMS Group Training		58%
Ď	141	Bethlehem Tertiary Institute		57%
6	142	ATC New Zealand		56%
6	143	Waikato Institute of Education		55%
Ď	144	EOS Computer Training Limited		55%
b	145	Ag Challenge Ltd		55%
Ď	146	Waikato School of Hairdressing Limited		55%
Ď	147	Raffles College of Design and Commerce		54%
b	148	Freelance Animation School Limited		52%
6	149	Waikato Institute for Leisure & Sport		51%

### Organisation Type: Private Training Establishment

Year: 2009



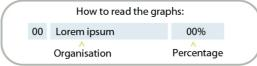
This measure shows the proportion of students in a given year who progress to study at a higher level after completing a qualification at levels 1 - 4.

		weatan.	20%
131	Elite International		4%
132	AMS Group Training		3%
133	Alpha Training and Development Centre		0%
133	Blueprint Centre For Learning		0%
133	International College of Auckland		0%
133	International College of Camille		0%
133	Kyrewood Equestrian Centre		0%
133	Land Based Training Ltd		0%
133	National School of Aesthetics		0%
133	Nelson Technical Institute Ltd		0%
133	NZ Inst of Electrolysis & Beauty Therapy		0%
133	NZ School of Acupuncture & TCM		0%
133	NZ School of Outdoor Studies Limited		0%
133	Plant and Food Research		0%
133	School of Business Limited		0%
133	Success Maker Education Centre		0%
133	The College of Future Learning NZ		0%
133	The NZ School of Travel & Tourism		0%
133	Trade Education		0%
133	Tumahaurangi Trust		0%



This measure shows the proportion of students in a given year that complete a qualification or re-enrol at the same tertiary education organisation in the following year.

Median:	20%			Median:	66%
	4%	130	Airways Training Centre		59%
	3%	131	Nelson Technical Institute Ltd		59%
	0%	132	Tectra Limited		59%
	0%	133	Te Whare Wananga O Te Pihopatanga		59%
	0%	134	IT Training Limited		58%
	0%	135	Waikato Institute of Education		57%
	0%	136	Training For You Ltd		57%
	0%	137	Waikato Institute for Leisure & Sport		57%
	0%	138	Waikato School of Hairdressing Limited		57%
	0%	139	Sues Unlimited		57%
	0%	140	Anamata		56%
	0%	141	Good Shepherd College - Te Hepara Pai		56%
	0%	142	New Zealand Welding School		56%
	0%	143	Bay of Plenty College of Homeopathy		55%
	0%	144	Community Colleges New Zealand Ltd		55%
	0%	145	AMS Group Training		55%
	0%	146	Pacific Training Institute		55%
	0%	147	National College of Security Personnel		53%
	0%	148	Agribusiness Training Limited		52%
	0%	149	Metro Training Services Limited		52%
		150	Te Wananga Whare Tapere O Takitimu		51%



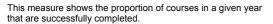
Median: 71%



www.tec.govt.nz

## Samala Robinson Academy

Successful Completion of ourses



	Median:	74%		
Servilles Academy of Hairdressing		65%	150	Workforce D
Nelson Technical Institute Ltd		64%	151	New Zealand
The Hairdressing College		64%	152	Wellington C
Going Places		64%	153	Patrick's Hair
Adventure Education Limited		64%	154	Martin-Hautu
EOS Computer Training Limited		64%	155	Ruben Blade
Waikato Institute of Education		64%	156	Gestalt Instit
New Zealand Skydiving School Ltd		63%	157	Advanced Tr
Success Maker Education Centre		63%	158	Royal Busine
Quality Education		63%	159	Te Roopu a l
Patrick's Hairdressing Training School		62%	160	School of Bu
Training For You Ltd		62%	161	Metro Trainin
Waikato School of Hairdressing Limited		62%	162	Good Sheph
The NZ School of Travel & Tourism		62%	163	Chubb New 2
Avonmore Tertiary Academy		62%	164	The Hairdres
BEST Pacific Institute of Education		62%	165	Wellpark Col
AMS Group Training		62%	166	Winters the S
Action Adventure		60%	167	Success Mal
International Travel College of NZ		60%	168	Te Wananga
Auckland College of Classical Homeopathy		60%	169	The Professi
Aromaflex International Aromatherapy Sch		59%	170	NZ Training
	Servilles Academy of Hairdressing Nelson Technical Institute Ltd The Hairdressing College Going Places Adventure Education Limited EOS Computer Training Limited Waikato Institute of Education New Zealand Skydiving School Ltd Success Maker Education Centre Quality Education Patrick's Hairdressing Training School Training For You Ltd Waikato School of Hairdressing Limited The NZ School of Travel & Tourism Avonmore Tertiary Academy BEST Pacific Institute of Education AMS Group Training Action Adventure International Travel College of NZ Auckland College of Classical Homeopathy	Nelson Technical Institute LtdThe Hairdressing CollegeGoing PlacesAdventure Education LimitedEOS Computer Training LimitedWaikato Institute of EducationNew Zealand Skydiving School LtdSuccess Maker Education CentreQuality EducationPatrick's Hairdressing Training SchoolTraining For You LtdWaikato School of Hairdressing LimitedAvonmore Tertiary AcademyBEST Pacific Institute of EducationAMS Group TrainingAction AdventureInternational Travel College of NZAuckland College of Classical Homeopathy	Servilles Academy of Hairdressing65%Nelson Technical Institute Ltd64%The Hairdressing College64%Going Places64%Adventure Education Limited64%EOS Computer Training Limited64%Waikato Institute of Education64%New Zealand Skydiving School Ltd63%Success Maker Education Centre63%Quality Education62%Patrick's Hairdressing Training School62%Training For You Ltd62%Waikato School of Hairdressing Limited62%Avonmore Tertiary Academy62%BEST Pacific Institute of Education62%AMS Group Training62%Action Adventure60%International Travel College of NZ60%Auckland College of Classical Homeopathy60%	Servilles Academy of Hairdressing65%150Nelson Technical Institute Ltd64%151The Hairdressing College64%152Going Places64%153Adventure Education Limited64%154EOS Computer Training Limited64%155Waikato Institute of Education64%156New Zealand Skydiving School Ltd63%157Success Maker Education Centre63%158Quality Education63%159Patrick's Hairdressing Training School62%160Training For You Ltd62%162Waikato School of Travel & Tourism62%163Avonmore Tertiary Academy62%166Attich Institute of Education62%166AMS Group Training62%166Action Adventure60%167International Travel College of NZ60%168Auckland College of Classical Homeopathy60%169



#### Completion of Qualifications

This measure shows the proportion of students in a given year who complete a qualification.

%			Median:	71%
%	150	Workforce Development Limited		51%
%	151	New Zealand Skydiving School Ltd		50%
%	152	Wellington Catholic Education Centre		50%
%	153	Patrick's Hairdressing Training School		50%
%	154	Martin-Hautus Pacific Peoples Inst		49%
%	155	Ruben Blades Hairdressing Academy		48%
%	156	Gestalt Institute of NZ		46%
%	157	Advanced Training Academy Limited		46%
%	158	Royal Business College		45%
%	159	Te Roopu a lwi o Te Arawa		45%
%	160	School of Business Limited		45%
%	161	Metro Training Services Limited		44%
%	162	Good Shepherd College - Te Hepara Pai		43%
%	163	Chubb New Zealand Limited		42%
%	164	The Hairdressing Academy Ltd		42%
%	165	Wellpark College of Natural Therapies		40%
%	166	Winters the School of Hairdressing		40%
%	167	Success Maker Education Centre		39%
%	168	Te Wananga Takiura		39%
%	169	The Professional Bar & Restaurant School		39%
%	170	NZ Training Centre		38%

### Organisation Type: Private Training Establishment

Year: 2009



This measure shows the proportion of students in a given year who progress to study at a higher level after completing a qualification at levels 1 - 4.

Median: 20%



This measure shows the proportion of students in a given year that complete a qualification or re-enrol at the same tertiary education organisation in the following year.

Median: 66%

		wiculari.	0070
151	Palmerston North School of Design		50%
152	The Learning Connexion Ltd		50%
153	Polyethnic Institute of Studies		48%
154	Action Adventure		48%
155	Advance Training Centres Limited		46%
156	Crown Institute of Studies		46%
157	Royal Business College		44%
157	Te Roopu a lwi o Te Arawa		44%
159	Raffles College of Design and Commerce		44%
160	Chubb New Zealand Limited		43%
161	Going Places		43%
162	Aperfield Montessori Trust		43%
162	The Hairdressing Academy Ltd		43%
164	Ag Challenge Ltd		43%
165	Mara Marketing Ltd		43%
166	Techtorium NZ Institute of Info Tech		42%
167	Tumahaurangi Trust		42%
168	Quality Education		41%
169	MSL Training Limited		41%
170	Quantum Learning NZ Ltd		40%
171	Adventure Education Limited		40%

	How to read the gra	phs:
00	Lorem ipsum	00%
	^ Organisation	^ Percentage



www.tec.govt.nz

## Samala Robinson Academy



This measure shows the proportion of courses in a given year that are successfully completed.

		Median:	74%		
172	Naturopathic College of N Z Ltd		57%	171	Naturopathic College of N
173	Trinity Methodist Theological College		56%	172	Mara Marketing Ltd
174	The New Zealand College of Massage		55%	173	Bay of Plenty College of H
175	Ruben Blades Hairdressing Academy		55%	174	Tumahaurangi Trust
176	Polyethnic Institute of Studies		55%	175	Framework Solutions Ltd
177	Bay of Plenty College of Homeopathy		54%	176	Plant and Food Research
178	Elliott Hairdressing Training Centre		54%	177	Stotts Cengage Education
179	Metro Training Services Limited		53%	178	Crown Institute of Studies
180	Computer Power Institute		53%	179	ILP Education & Training
181	Royal Business College		52%	180	Practical Education Institu
182	Winters the School of Hairdressing		52%	181	Sir Edmund Hillary Outdo
183	Practical Education Institute Ltd		49%	182	Target Education
184	Gestalt Institute of NZ		49%	183	The NZ School of Travel
185	Te Roopu a lwi o Te Arawa		48%	184	New Zealand College of (
186	Te Whare Wananga O Te Pihopatanga		48%	185	Ellipse Institute
187	Plant and Food Research		47%	186	Ecumenical Board of The
188	The Hairdressing Academy Ltd		47%	187	Institute of Applied Learni
189	Framework Solutions Ltd		43%	188	Learning Post Limited
190	Learning Post Limited		42%	189	Auckland College of Clas
191	ILP Education & Training Ltd		42%	190	Education & Training Con
192	Crown Institute of Studies		39%	191	Whitireia Performing Arts



This measure shows the proportion of students in a given year who complete a qualification.

74%			Median:	71%
57%	171	Naturopathic College of N Z Ltd		38%
56%	172	Mara Marketing Ltd		37%
55%	173	Bay of Plenty College of Homeopathy		37%
55%	174	Tumahaurangi Trust		35%
55%	175	Framework Solutions Ltd		35%
54%	176	Plant and Food Research		33%
54%	177	Stotts Cengage Education		33%
53%	178	Crown Institute of Studies		32%
53%	179	ILP Education & Training Ltd		31%
52%	180	Practical Education Institute Ltd		29%
52%	181	Sir Edmund Hillary Outdoor Pursuits		26%
49%	182	Target Education		25%
49%	183	The NZ School of Travel & Tourism		25%
48%	184	New Zealand College of Chiropractic		22%
48%	185	Ellipse Institute		21%
47%	186	Ecumenical Board of Theological Studies		19%
47%	187	Institute of Applied Learning Limited		18%
43%	188	Learning Post Limited		17%
42%	189	Auckland College of Classical Homeopathy		17%
42%	190	Education & Training Consultants		15%
39%	191	Whitireia Performing Arts Company		14%

### Organisation Type: Private Training Establishment

Year: 2009



This measure shows the proportion of students in a given year who progress to study at a higher level after completing a qualification at levels 1 - 4.

Median: 20%



This measure shows the proportion of students in a given year that complete a qualification or re-enrol at the same tertiary education organisation in the following year.

Median: 66%

172	Aromaflex International Aromatherapy Sch	40%
173	Wellington Catholic Education Centre	39%
174	Winters the School of Hairdressing	38%
175	Institute of Applied Learning Limited	36%
176	ILP Education & Training Ltd	35%
177	Ecumenical Board of Theological Studies	35%
179	Naturopathic College of N Z Ltd	33%
180	Ruben Blades Hairdressing Academy	33%
181	The Professional Bar & Restaurant School	33%
182	Pathways College of Bible & Mission	32%
183	EOS Computer Training Limited	31%
184	Patrick's Hairdressing Training School	30%
185	Stotts Cengage Education	29%
186	The College of Future Learning NZ	25%
187	Practical Education Institute Ltd	25%
188	Success Maker Education Centre	23%
189	Framework Solutions Ltd	21%
190	Auckland College of Classical Homeopathy	20%
191	Directions Appearance Technology Trng	20%
192	Target Education	20%
193	Occupational Safety Management (NZ) Ltd	19%

	How to read the gra	phs:
00	Lorem ipsum	00%
	^ Organisation	^ Percentage

Median: 71%



www.tec.govt.nz

## Samala Robinson Academy



This measure shows the proportion of courses in a given year that are successfully completed.

	N	ledian:	74%	
193	Stotts Cengage Education		33%	
194	Chubb New Zealand Limited		33%	
195	Institute of Applied Learning Limited		31%	
196	Advanced Training Academy Limited		26%	
197	Mara Marketing Ltd		21%	
199	Directions Appearance Technology Trng		0%	



This measure shows the proportion of students in a given year who complete a qualification.

	Median:	71%
192	International College of Auckland	10%
193	Te Whare Wānanga o Te Pihopatanga	3%
194	Directions Appearance Technology Trng	0%
194	New Zealand Career College (2010) Ltd	0%
194	Occupational Safety Management (NZ) Ltd	0%
194	Tipu Ora Charitable Trust	0%

#### Organisation Type: Private Training Establishment

Year: 2009



This measure shows the proportion of students in a given year who progress to study at a higher level after completing a qualification at levels 1 - 4.

Median: 20%



This measure shows the proportion of students in a given year that complete a qualification or re-enrol at the same tertiary education organisation in the following year.

		Median:	66%
195	Learning Post Limited		17%
196	The NZ School of Travel & Tourism		17%
197	International College of Auckland		17%
198	Plant and Food Research		13%
199	Beauty Therapy College of New Zealand		0%
199	ITTI Limited		0%
199	New Zealand Career College 2008 Ltd		0%
199	New Zealand Institute of Education		0%
199	NZ College of Early Childhood Education		0%
199	School of Business Limited		0%

How to read the graphs:			
00	Lorem ipsum	00%	
	^ Organisation	Percentage	

Madian, 710