



# **Quick Guide Tertiary Performance - ITR App**



This app allows you to explore all the data used to calculate the industry training sector educational performance indicators (EPIs):

- · cohort-based programme completion rate,
- · credit achievement rate, and
- first year retention rate for New Zealand Apprentices.

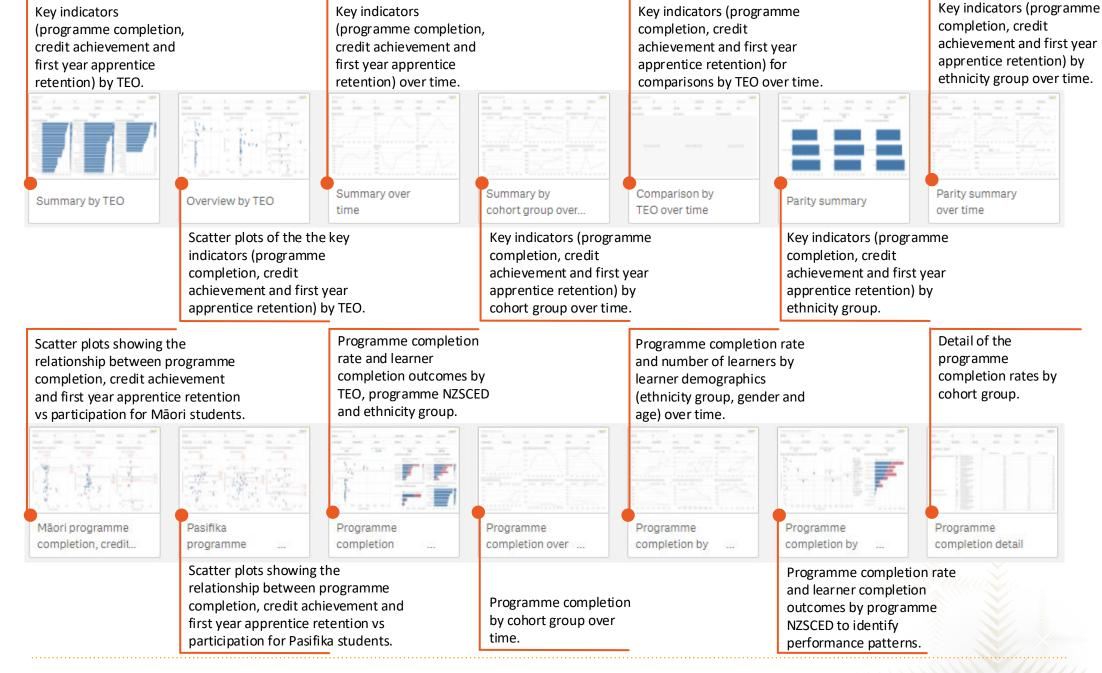
### Examples of what you can discover

- See trends in all EPI results over time.
- View EPIs broken down by learner demographics and programme NZSCED.
- Find participation rates by ethnicity and learners who are under 25 years old.
- View parity results.

#### Things to note

- Data in this app is from 2011 onwards up to latest year that EPIs have been published.
- Only industry training performance data is included in this app.
- The summary sheets provide a high level overview of performance. The detailed sheets allow you to carry out in-depth analysis.
- The latest submitted data is used to calculate the EPIs.
- If a learner reports two or more ethnicities, they will be counted once in each ethnicity. This means the total count by individual ethnicity may be greater than the total number of learners shown.
- All measures are suppressed if the values are below 5 for privacy reasons.
- The app provides a link to methodology and rules for calculating the EPIs.

#### Information provided by each sheet



For support contact TEC Customer Contact: phone 0800 601 301 or email: customerservice@tec.govt.nz



We ensure New Zealand's future success.





# **Quick Guide Tertiary Performance - ITR App**

## Information provided by each sheet (continued)

Credit achievement rate, achieved and expected credits by TEO, programme NZSCED and ethnicity group.



Credit achievement summary

Credit achievement over time

Credit achievement rate, achieved and expected credits by cohort group over time.

Credit achievement rate and expected credits by learner demographics (ethnicity group, gender and age) over time.



by learner

Credit achievement by programme

Credit achievement rate and achieved and expected credits by programme NZSCED to identify performance patterns.

First year apprentice retention rate and learner retention outcomes by TEO, programme NZSCED and ethnicity group.



Participation rate and

number of learners by


cohort group over time.

apprentice First year apprentice retention rate and

First year

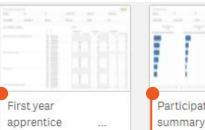
time.

First year apprentice retention rate and number of learners by learner demographics over time.



number of learners over

Detail of first year apprentice retention rates.



Participation

Participation

summary for all

Participation rate for Māori, Pasifika and non-Māori and non-Pasifika and number of learners with known ethnicity by programme NZQF level.

Participation rate for Māori, Pasifika, Asian, European, Middle Eastern Latin American or African and other by programme NZQF level.



Participation rate and

number of learners

over time.

Participation by cohort group over...

Participation by gender over time Participation rate and number of learners by age over time.



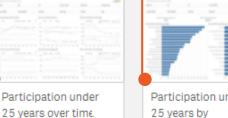
age over time

Participation rate and number of learners by gender over time.

Participation rate and number of learners under 25 years by programme NZQF level.



Participation under 25 years summary.



Participation rate and number of learners under 25 years over

Participation rate and number of learners under 25 years by industry.



#### **Data Definitions**

Take a look at the data definitions sheet in the app for more information on the following fields:

- Age
- Cohort group
- Eligible for funding
- Ethnicity

- Expected completion year
- Fund
- Gender
- Industry (ANZSIC)
- Iwi
- Number of learners
- Programme group
- Programme NZQF level
- Programme NZSCED
- Programme type
- Reporting year

For support contact TEC Customer Contact: phone 0800 601 301 or email: customerservice@tec.govt.nz



We ensure New Zealand's future success.