

Performance of Industry Training Organisations Educational Performance Indicators

Skills Active: 2018 Reporting Year

Content of this report

2018 rates for the three educational performance indicators

This report provides the 2018 rates for the educational performance indicators for Skills Active Aotearoa:

- · cohort-based programme completion rate (introduced in 2016)
- · credit achievement rate (existing methodology)
- first year retention rate for New Zealand Apprentices (introduced in 2016)

The cohort-based programme completion rate provides a more meaningful reflection of an industry training organisation's performance. Unlike the previous nominal credit-weighted programme completion rate, the cohort-based measure tracks individual enrolments in programmes. It is not susceptible to external factors such as fluctuations in enrolment patterns throughout the year.

The methodology for calculating the educational performance indicators can be found here.

Impact of the introduction of New Zealand Apprenticeships

Operational changes in 2014 means that some industry training organisations have unusually low cohort completion rates

Some industry training organisations with large numbers of apprentices will report low programme completion rates for level 4-7 industry trainees, which flows into the overall completion rate. This is because many of the trainees were withdrawn and re-enrolled as apprentices in 2014. Therefore these low rates do not necessarily reflect the organisation's true performance.

New Zealand Apprenticeships replaced Modern Apprenticeships in 2014

In 2014 we introduced New Zealand Apprenticeships, which replaced the Modern Apprenticeship scheme. Modern Apprenticeships were only open to apprentices aged under 21 years at the time they enrolled. Anyone over 21 years of age doing an apprenticeship was enrolled as an industry trainee.

New Zealand Apprenticeships introduced two significant changes: the age cap was lifted, and the funding rate increased.

As a result, industry trainees aged 21 and over could now be formally enrolled in an apprenticeship and be funded at a higher rate.

Subsequently, industry training at level 4 and above shows a large number of non-completions, as these learners have been withdrawn from the industry training cohort in 2013 and reenrolled into the apprenticeship cohort in 2014.

The effect will be noticeable through to 2019

The impact on the completion rate will be most significant for the 2016 reporting year due to the withdrawals from the 2013 industry training cohort. We may also see low apprentice numbers in apprenticeship cohorts from 2011 to 2013 until the New Zealand Apprenticeship cohort starts in 2014.

Other performance information will help build a clearer picture

We recommend you also refer to the credit achievement rate and <u>Education Counts > Retention and Achievement</u> (see *Achievement in industry training*) for other views of performance. We have also published separately the old version of the programme completion rate. Taken as a whole, these rates provide a clearer sense of an organisation's performance.

We are happy to take any questions

Please send your questions to us at SectorHelpdesk@tec.govt.nz or call us on 0800 601 301.


n/a values or blank fields indicate that there is no data for the indicator for this organisation.

ITO: Skills Active Aotearoa

^{*} indicates that the data has been suppressed as one or more of the values is less than 10.

Cohort-Based Programme Completion Rate

This measures the number of learners in a starting cohort who complete a programme at the same level after a given time-frame. The rate includes, based on level of training, learners who started in 2013, 2015 and 2016.

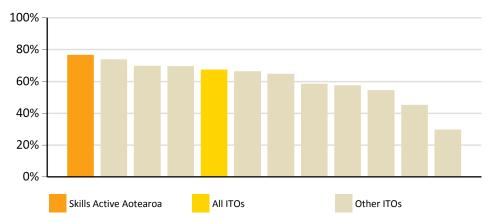


Overall ITO cohort-based programme completion rate

77%

Cohort Starting in **Programme Cohort-based** cohort completions programme completion rate Overall 4,674 3,587 77% Apprenticeships 88 15 17% 390 Industry training levels 4 and above 480 81% Industry training levels 1 to 3 4,106 3,182 77%

Comparative cohort-based programme completion rates results across ITOs




n/a values or blank fields indicate that there is no data for the indicator for this organisation.

ITO: Skills Active Aotearoa

^{*} indicates that the data has been suppressed as one or more of the values is less than 10.

Credit Achievement Rate

This measures the number of credits achieved as a proportion of the credits expected to be achieved. For publication purposes, all rates are capped at a maximum of 100%.

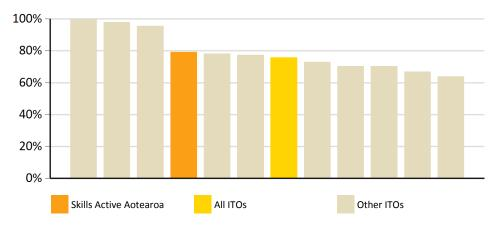


Overall ITO credit achievement rate

79%

Comparative credit achievement rates results across ITOs

Cohort	Credits expected	Credits achieved	Credit achievement rate
Overall	217,975	172,959	79%
Apprenticeships	12,409	7,073	57%
Industry training levels 4 and above	28,831	24,788	86%
Industry training levels 1 to 3	176,735	141,098	80%



n/a values or blank fields indicate that there is no data for the indicator for this organisation.

ITO: Skills Active Aotearoa

^{*} indicates that the data has been suppressed as one or more of the values is less than 10.

First Year Retention Rate

This measures the proportion of New Zealand Apprentices retained in their apprenticeship after their first 12 months of training.

First year retention rates of 2017 starting cohort by levels

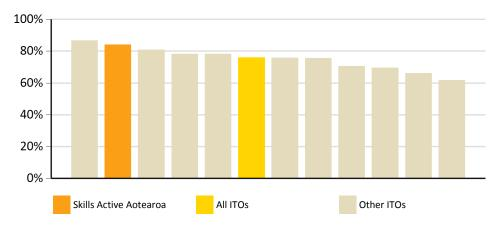


Overall TEO first year retention rate

84%

Cohort entriesTotal number retainedFirst year retention rateFirst year completionsFirst year completionsFirst year completion rate

Comparative first year retention rate results across ITOs



n/a values or blank fields indicate that there is no data for the indicator for this organisation.

ITO: Skills Active Aotearoa

Reporting year: 2018
Report as at: 01 Apr 2019

New Zealand Apprentices

^{*} indicates that the data has been suppressed as one or more of the values is less than 10.

Relative Results Across Educational Performance Indicators

Cohort-based programme completion

This measures the number of learners in a starting cohort who complete a programme at the same level after a given time-frame.

Credit achievement

This measures the number of credits achieved as a proportion of the credits expected to be achieved.

First year retention rate

This measures the proportion of New Zealand Apprentices retained in their apprenticeship after their first 12 months of training.

	Name	Rate			Name	Rate			Name	Rate	
	ITO sector		67%		ITO sector		76%		ITO sector		76%
1	Skills Active Aotearoa		77%	1	HITO		100%	1	The Skills Organisation		87%
2	The Skills Organisation		74%	2	MITO		98%	2	Skills Active Aotearoa		84%
3	Competenz		70%	3	BCITO		96%	3	Competenz		81%
4	ServiceIQ		70%	4	Skills Active Aotearoa		79%	4	MITO		78%
5	Careerforce		66%	5	NZMAC ITO		78%	5	ServiceIQ		78%
6	Primary ITO		65%	6	Connexis		77%	6	BCITO		76%
7	MITO		59%	7	Competenz		73%	7	NZMAC ITO		76%
8	Connexis		57%	8	ServiceIQ		70%	8	Connexis		71%
9	BCITO		55%	9	The Skills Organisation		70%	9	Careerforce		70%
10	HITO	45%	6	10	Careerforce		67%	10	HITO		66%
11	NZMAC ITO	30%		11	Primary ITO		64%	11	Primary ITO		62%

n/a values or blank fields indicate that there is no data for the indicator for this organisation.

ITO: Skills Active Aotearoa

^{*} indicates that the data has been suppressed as one or more of the values is less than 10.