www.tec.govt.nz





### The Private Training Establishment sector

Year: 2014

Fund: Student Achievement Component



 Level 1-2
 78%

 Level 3-4
 84%


 Level 5-6
 83%

 Level 7-8
 87%

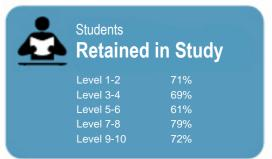
This measure shows the proportion of courses in a given year that are successfully completed.



This measure shows the proportion of students in a given year who complete a qualification.



This measure shows the proportion of students in a given year who progress to study at a higher level after completing a qualification at levels 1 - 4.



This measure shows the proportion of students in a given year that complete a qualification or re-enrol at the same tertiary education organisation in the following year.

## About the Private Training Establishment sector Government expectations of the Private Training Establishment sector

In 2014 the TEC funded 244 Private Training Establishments (PTEs) through its Student Achievement Component fund and/or Youth Guarantee fund.

The size and characteristics of PTEs vary. Smaller specialised PTEs may offer a single qualification for fewer than 20 equivalent full-time students (EFTS). The largest PTEs may offer a range of qualifications to over a thousand EFTS. For these reasons comparing PTEs may be difficult.

The government expects PTEs to:

- Work with employers to ensure provision meets employment and industry needs
- Get at-risk young people into a career or further education
- Enable Maori and Pasifika learners to progress from foundation level education to higher levels of learning
- Improve adult literacy and numeracy

#### **Tertiary Education Strategy**

The Tertiary Education Strategy (TES) sets high expectations for TEO performance and attaining better outcomes especially for skills for industry, Maori and Pasifika learners, at risk young people and for adult literacy and numeracy.

Context	
lumber of students in total:	

Number of equivalent full-time student places:

Student ethnicity*		Level of study	
European	53%	Level 1-2	7%
Maori	29%	Level 3-4	46%
Pacific	17%	Level 5-6	30%
Asian	9%	Level 7-8	17%
Other	4%	Level 9-10	0%

<sup>\*</sup>Total may exceed 100% as some students identify with more than one ethnicity.

Disclaimer: The results in this report are generated from data submitted by Tertiary Education Organisations. While efforts have been made to verify the information, the Tertiary Education Commission does not attest to the accuracy or completeness of the results.

Report Version: 1
Asset ID: M0001v01

Cutoff Type: Closed Date Effective: 22 June, 2015 Date/Time Created: 17/07/2015 - 16:18

46,077

26.767

1



## **New Zealand Training Centre**

Organisation Type: **Private Training Establishment** 

Year: 2014 Fund: Student Achievement Component




Quali	fications	
All Levels of Study	Level 1-2	
	Level 3-4	
<b>E20/</b>	Level 5-6	
<b>53%</b>	Level 7-8	
	Level 9-10	

This measure shows the proportion of students in a given year who complete a qualification.



www.tec.govt.nz

This measure shows the proportion of students in a given year who progress to study at a higher level after completing a qualification at levels 1 - 4.



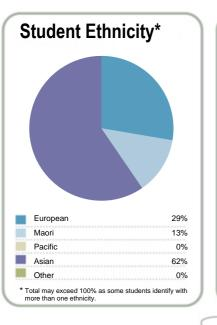
This measure shows the proportion of students in a given year that complete a qualification or re-enrol at the same tertiary education organisation in the following year.

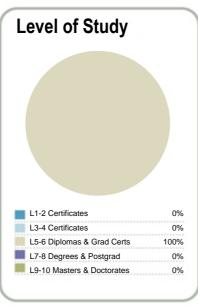
# Context EFTS\*: 23 Students: 25

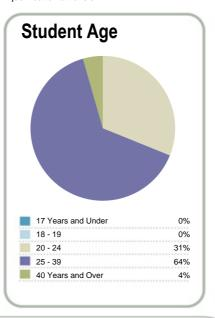
that are successfully completed.

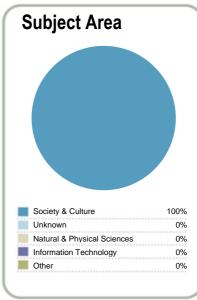
Further information about student characteristics may be available on the organisation's website.

\* Number of equivalent full time students.











http://www.nztc.ac.nz

Disclaimer: The results in this report are generated from data submitted by Tertiary Education Organisations. While efforts have been made to verify the information, the Tertiary Education Commission does not attest to the accuracy or completeness of the results.





## **New Zealand Training Centre**

Organisation Type: Private Training Establishment Year: 2014 Fund: Student Achievement Component



Asset ID: M0004v02

This measure shows the proportion of courses in a given year that are successfully completed.



#### Completion of Qualifications

This measure shows the proportion of students in a given year who complete a qualification.



#### Student Progresssion to Higher Level Study

This measure shows the proportion of students in a given year who progress to study at a higher level after completing a



This measure shows the proportion of students in a given year that complete a qualification or re-enrol at the same tertiary

					1 1				fication at levels 1 - 4.	- J -		edu	cation organisation in the following year.		
	Media	an: 8	85%			Median:	81%			Median:	22%			Median:	75%
1	Community Colleges New Zealand Ltd	10	00%	1	Airways Training Centre		100%	1	Laidlaw College Incorporated		80%	1	EDENZ Colleges Ltd		100%
1	Kyrewood Equestrian Centre Limited	10	00%	1	AIS St Helens		100%	1	Taranaki Educare		80%	1	Manaakitanga Aotearoa Charitable Trust		100%
1	New Zealand Training Centre	10	00%	1	Aromaflex Academy		100%	3	ACG Yoobee School of Design.		78%	1	New Zealand School of Radio Limited		100%
1	Safety N Action Limited	10	00%	1	Community Colleges New Zealand Ltd		100%	3	Hillary Outdoors Education Centres		78%	1	Rapu Ki Rua Institute		100%
1	Taranaki Educare	10	00%	1	CTC Aviation Training (NZ) Limited		100%	5	NZ School of Outdoor Studies Limited		75%	1	Royal Business College Limited		100%
1	Trinity Methodist Theological College	10	00%	1	Eastwest Coll of Intercultural Studies		100%	6	Whitecliffe College of Arts and Design		70%	1	Taranaki Educare		100%
7	NZ School of Outdoor Studies Limited	Ş	99%	1	English Teaching College		100%	7	Hungry Creek Art and Crafts School		67%	7	NZ School of Outdoor Studies Limited		99%
8	CTC Aviation Training (NZ) Limited	9	99%	1	Good Shepherd College - Te Hepara Pai		100%	8	New Zealand School of Education Limited		62%	8	New Zealand College of Chiropractic		98%
9	Peter Minturn (NZ) Goldsmith School	9	99%	1	Maata Waka Enterprises		100%	9	VETEL		62%	9	College of Law NZ		97%
10	College of Law NZ	9	99%	1	New Zealand College of Chinese Medicine		100%	10	Lifeway College		60%	10	Institute of Professional Legal Studies		97%
11	Eastwest Coll of Intercultural Studies	Ş	98%	1	New Zealand College of Chiropractic		100%	10	Peter Minturn (NZ) Goldsmith School		60%	11	Rangi Ruru Early Childhood College		96%
12	Techtorium NZ Institute of IT Ltd	9	98%	1	NZ College of Massage		100%	12	MSL Training Ltd		59%	12	Techtorium NZ Institute of IT Ltd		96%
13	Mr Barber Training Centre	9	97%	1	Pacific Int Hotel Management School Ltd		100%	13	Praxis		58%	13	North Shore Language School		96%
14	Good Shepherd College - Te Hepara Pai	Ś	7%	1	Palmerston North School of Design Ltd		100%	14	New Zealand Management Academies		55%	14	Palmerston North School of Design Ltd		95%
15	New Zealand School of Radio Limited	Ş	96%	1	Praxis		100%	15	ACG Tertiary & Careers		55%	14	Peter Minturn (NZ) Goldsmith School		95%
16	Institute of Professional Legal Studies	9	96%	1	Quantum Education Group QT Limited		100%	16	The Learning Connexion Limited		54%	16	Mr Barber Training Centre		95%
17	New Zealand College of Chiropractic	9	96%	1	Rangi Ruru Early Childhood College		100%	17	Palmerston North School of Design Ltd		54%	17	The College of Future Learning NZ Ltd		95%
18	New Zealand Skydiving School Ltd	9	96%	1	Skills 4 Work Incorporated		100%	18	International Travel College of NZ		52%	18	EnterpriseMIT		93%
19	NZ School of Acupuncture & TCM	Ş	95%	1	South Pacific Bible College		100%	19	Success Maker Education Centre		50%	19	Vineyard College		93%
20	Evolution School of Holistic Therapies	9	95%	1	Southern Wings Limited		100%	20	Action Adventure		49%	20	Eastwest Coll of Intercultural Studies		92%
21	Alpha Training Centre	9	95%	1	Te Tari Puna Ora O Aotearoa/NZ Childcare		100%	21	Naturopathic College of New Zealand		48%	20	Toi Whakaari: NZ Drama School		92%
22	Blueprint for Learning	Ş	94%	1	Techtorium NZ Institute of IT Ltd		100%	22	Turanga Ararau		47%	22	Sir George Seymour College		92%
23	Toi Whakaari: NZ Drama School	9	94%	1	The Learning Connexion Limited		100%	23	Ministry Training College Of Nz		46%	23	Alpha Training Centre		91%
24	Nelson Aviation College	ç	94%	1	Trinity Methodist Theological College		100%	24	Faith Bible College		45%	24	Kyrewood Equestrian Centre Limited		91%

Disclaimer: The results in this report are generated from data submitted by Tertiary Education Organisations. While efforts have been made to verify the information, the Tertiary Education Commission does not attest to the accuracy or completeness of the results.

Cutoff Type: Closed Date Effective: 22 June, 2015 Date/Time Created: 17/07/2015 - 16:18





## **New Zealand Training Centre**

Organisation Type: **Private Training Establishment**Year: **2014** Fund: **Student Achievement Component** 



This measure shows the proportion of courses in a given year that are successfully completed.



## Completion of **Qualifications**

This measure shows the proportion of students in a given year who complete a qualification.



This measure shows the proportion of students in a given year who progress to study at a higher level after completing a qualification at levels 1 - 4.



This measure shows the proportion of students in a given year that complete a qualification or re-enrol at the same tertiary education organisation in the following year.

Median: 75%

90%

90%

90%

89%

89%

89%

89% 88% 88% 87%

87%

87%

87%

86% 86% 86% 85%

85%

84%

						quan	ilication at levels
	Median:	85%		Media	n: 81%		
25	Sir George Seymour College	94%	1	Vineyard College	100%	25	Excel Ministries -
26	English Teaching College	93%	1	Waikato Aero Club (Inc)	100%	26	Sir George Seym
27	Airways Training Centre	92%	1	Whitecliffe College of Arts and Design	100%	27	New Zealand We
28	North Shore Language School	92%	28	New Zealand School of Education Limited	99%	28	Tipu Ora
29	CPS Training	92%	29	Mr Barber Training Centre	99%	29	NZ College of Ma
30	Pacific Int Hotel Management School Ltd	92%	30	College of Law NZ	99%	30	BEST Pacific Inst
31	Land Based Training Limited	92%	31	New Zealand Tertiary College Limited	99%	31	Academy of Divir
32	Harrington\Vaughan Academy of Hairdress	92%	32	Catholic Institute of Aotearoa NZ	98%	32	SENZ Training ar
33	Advance Training Centres	92%	33	Institute of Professional Legal Studies	98%	33	New Zealand Ins
34	Auckland City Training School	91%	34	Sir George Seymour College	98%	34	Auckland City Tra
35	Air New Zealand Aviation Institute	91%	35	EnterpriseMIT	97%	35	The Hairdressing
36	Pathways Bible and Mission College	91%	36	Training For You Limited	97%	36	Auckland Hotel &
37	Ministry Training College Of Nz	91%	37	New Zealand Skydiving School Ltd	97%	37	Te Wananga Tak
38	NZ Inst of Electrolysis & Beauty Therapy	91%	38	New Zealand Management Academies	96%	38	Servilles Academ
39	Waikato Aero Club (Inc)	91%	39	Hungry Creek Art and Crafts School	96%	39	Advanced Trainin
40	The National School of Aesthetics	91%	40	New Zealand School of Radio Limited	96%	39	Waikato School o
41	Te Kura Motuhake o Te Ataarangi Inc	91%	41	Laidlaw College Incorporated	96%	41	Academy Group
42	South Pacific Bible College	91%	42	North Shore International Academy (NSIA)	95%	42	Corporate Acade
43	New Zealand Tertiary College Limited	91%	43	Peter Minturn (NZ) Goldsmith School	95%	43	Quantum Educat
44	Vineyard College	91%	44	Te Wananga Takiura	94%	44	National Council
45	Vet Nurse plus Limited	91%	45	North Shore Language School	92%	45	Elite Int School C
46	School of Business Ltd	91%	46	Taranaki Educare	92%	46	The Cut Above A
47	Aperfield Montessori Trust	91%	47	ATC New Zealand	92%	47	Martin-Hautus
48	New Zealand Inst of Fashion Tech Ltd	90%	48	School of Business Ltd	92%	48	Harrington\Vaugh

	Median:	22%		
25	Excel Ministries - Performing Arts	45%	25	Patricks School of Hairdressing Limited
26	Sir George Seymour College	44%	26	NZ Inst of Electrolysis & Beauty Therapy
27	New Zealand Welding School	41%	27	South Seas Film & Television School Ltd
28	Tipu Ora	41%	28	Academy of Diving Trust
29	NZ College of Massage	39%	29	School of Business Ltd
30	BEST Pacific Institute of Education Ltd	39%	30	People Potential Limited
31	Academy of Diving Trust	38%	31	International Pacific College NZ
32	SENZ Training and Employment Centre	38%	32	Land Based Training Limited
33	New Zealand Inst of Fashion Tech Ltd	37%	33	Auckland City Training School
34	Auckland City Training School	37%	34	Tipu Ora
35	The Hairdressing College	36%	35	Taruna College
36	Auckland Hotel & Chefs Training School	35%	36	Te Tari Puna Ora O Aotearoa/NZ Childcare
37	Te Wananga Takiura	35%	37	Animation College New Zealand Limited
38	Servilles Academy Limited	34%	38	Excel Ministries - Performing Arts
39	Advanced Training Academy Limited	33%	39	Ashton Warner Nanny Academy
39	Waikato School of Hairdressing Limited	33%	40	Queenstown Resort College
41	Academy Group (NZ) Limited	33%	41	ACG Tertiary & Careers
42	Corporate Academy Group	32%	42	Hawk Enterprises Ltd
43	Quantum Education Group ES Ltd	31%	42	Nelson Aviation College
44	National Council of YMCAs of New Zealand	30%	44	Pathways Bible and Mission College
45	Elite Int School Of Beauty Therapy	30%	45	The Cut Above Academy Limited
46	The Cut Above Academy Limited	30%	46	Ministry Training College Of Nz
47	Martin-Hautus	30%	47	Faith Bible College
48	Harrington\Vaughan Academy of Hairdress	30%	48	Tectra Limited

Disclaimer: The results in this report are generated from data submitted by Tertiary Education Organisations. While efforts have been made to verify the information, the Tertiary Education Commission does not attest to the accuracy or completeness of the results.

C.pdf Cutoff Type: Closed
Page Title: Educational Performance & Contextual Information
Page Title: Educational Performance & Contextual Information
Date/Time Created: 17/07/2015 - 16:18

Asset ID: M0004v02





## **New Zealand Training Centre**

Organisation Type: Private Training Establishment

Year: 2014 Fund: Student Achievement Component



Asset ID: M0004v02

This measure shows the proportion of courses in a given year that are successfully completed.



## Completion of **Qualifications**

This measure shows the proportion of students in a given year who complete a qualification.



This measure shows the proportion of students in a given year who progress to study at a higher level after completing a qualification at levels 1 - 4.



This measure shows the proportion of students in a given year that complete a qualification or re-enrol at the same tertiary education organisation in the following year.

	Median NZ Graduate School of Education Limited Te Tari Puna Ora O Aotearoa/NZ Childcare	90%	40	Medi	an: 81%			Median:	220/		_	Madiani	750/
		90%	40					wedian.	2270		N	Median:	1370
	Te Tari Puna Ora O Aotearoa/NZ Childcare		49	Waikato Institute for Leisure and Sport	92%	49	ATC New Zealand		28%	49	NZ School of Food and Wine Ltd		84%
50		90%	50	Land Based Training Limited	92%	50	Future Skills Academy Limited		28%	50	HLC		84%
51	Rangi Ruru Early Childhood College	90%	51	Air New Zealand Aviation Institute	92%	51	Advance Training Centres		28%	51	Air Hawke's Bay Ltd		84%
52	Ashton Warner Nanny Academy	90%	52	East Auckland Performing Arts Limited	92%	52	Tectra Limited		28%	51	New Zealand Training Centre	The state of	84%
53	South Seas Film & Television School Ltd	90%	53	AMS Group Training	92%	53	Solomon Group		27%	53	Advanced Training Academy Limited		83%
54	New Zealand Management Academies	89%	54	Tectra Limited	91%	54	New Zealand Institute of Sport		27%	53	South Pacific Bible College		83%
55	MSL Training Ltd	89%	55	The Hairdressing College	91%	55	ІТТІ		27%	55	New Zealand Tertiary College Limited		83%
56	Polyethnic Institute of Studies	89%	56	Academy of Diving Trust	91%	55	NZ Institute of Education 2007 Limited		27%	56	Quantum Education Group QT Limited		83%
57	Whitecliffe College of Arts and Design	89%	57	Porse Education & Training	91%	57	Manaakitanga Aotearoa Charitable Trust		26%	57	ACG Yoobee School of Design.		82%
58	NZ Institute of Education 2007 Limited	89%	58	Blueprint for Learning	90%	58	Hair to Train		26%	58	Blueprint for Learning		82%
59	Carey Baptist College	89%	59	Evolution School of Holistic Therapies	90%	59	Design and Arts College of NZ Ltd		26%	59	NZ School of Acupuncture & TCM		82%
60	Te Wananga Takiura	89%	60	Wellpark College	90%	60	Agriculture New Zealand		25%	60	Porse Education & Training		82%
61	Waikato Institute for Leisure and Sport	89%	61	Queens Academic Group Limited	90%	60	Evolution School of Holistic Therapies		25%	61	CPS Training		82%
62	Taratahi Agricultural Training Centre	88%	62	Advance Training Centres	90%	60	Pacific Training Institute (PTI)		25%	62	Waikato Institute for Leisure and Sport		82%
63	NZ College of Massage	88%	63	NZ Inst of Electrolysis & Beauty Therapy	90%	63	Quantum Education Group Limited		25%	63	Sue's Computer Training Company		81%
64	Nelson Technical Institute Ltd	88%	64	CPS Training	89%	64	Nelson Technical Institute Ltd		24%	64	NZ Graduate School of Education Limited		81%
65	Tectra Limited	88%	65	Ashton Warner Nanny Academy	89%	64	Waikato Institute for Leisure and Sport		24%	65	Academy Group (NZ) Limited		81%
66	Palmerston North School of Design Ltd	88%	66	The National School of Aesthetics	89%	66	Whitireia New Zealand Limited		23%	66	Skills Update Training Institute		81%
67	Catholic Institute of Aotearoa NZ	88%	67	South Seas Film & Television School Ltd	89%	67	Land Based Training Limited		23%	67	New Zealand Institute of Sport		81%
68	Air Hawke's Bay Ltd	88%	68	Wellcare Education Limited	88%	68	Crown Institute of Studies		23%	68	New Zealand College of Chinese Medicine		81%
69	Praxis	88%	69	Workforce Development Limited	88%	69	Onsite Education		22%	69	AIS St Helens		81%
70	Academy of Diving Trust	88%	70	Ministry Training College Of Nz	88%	70	EDENZ Colleges Ltd		22%	70	AMS Group Training		80%
71	Laidlaw College Incorporated	87%	71	Turanga Ararau	87%	71	Avonmore Tertiary Institute		21%	71	Pacific Int Hotel Management School Ltd		80%
72	Animation College New Zealand Limited	87%	72	Toi Whakaari: NZ Drama School	87%	72	Te Kohanga Reo National Trust Board		21%	72	Good Shepherd College - Te Hepara Pai		80%

Disclaimer: The results in this report are generated from data submitted by Tertiary Education Organisations. While efforts have been made to verify the information, the Tertiary Education Commission does not attest to the accuracy or completeness of the results.

Cutoff Type: Closed Date Effective: 22 June, 2015 Date/Time Created: 17/07/2015 - 16:18





## **New Zealand Training Centre**

Organisation Type: Private Training Establishment

Year: 2014 Fund: Student Achievement Component



This measure shows the proportion of courses in a given year that are successfully completed.



#### Completion of Qualifications

This measure shows the proportion of students in a given year who complete a qualification.



This measure shows the proportion of students in a given year who progress to study at a higher level after completing a qualification at levels 1 - 4.



This measure shows the proportion of students in a given year that complete a qualification or re-enrol at the same tertiary education organisation in the following year.

							900	
	Med	ian: 85	%		Median:	81%		
73	Martin-Hautus	87	% 7	Waikato Institute of Education		86%	73	Cornerstone Education
74	Media Design School Limited	87	% 7	International Travel College of NZ		86%	74	People Potential Limited
75	Te Wananga Whare Tapere O Takitimu	87	% 7	Academy Group (NZ) Limited		85%	75	Training For You Limited
76	Porse Education & Training	87	% 7	Alpha Training Centre		85%	76	AIS St Helens
77	Samala Robinson Academy Ltd	86	% 7	Vet Nurse plus Limited		84%	76	Blueprint for Learning
78	Hungry Creek Art and Crafts School	86	% 7	People Potential Limited		84%	78	Quantum Education Group QT
79	Servilles Academy Limited	86	% 7	NZ Institute of Education 2007 Limited		84%	79	Taratahi Agricultural Training C
80	New Zealand Institute of Sport	86	% 8	D EDENZ Colleges Ltd		84%	80	Elliott Hairdressing Training Ce
81	AIS St Helens	86	% 8	Polyethnic Institute of Studies		84%	81	Workforce Development Limited
82	Solomon Group	86	% 8:	2 Harrington\Vaughan Academy of Hairdress		84%	82	Vineyard College
83	Hawk Enterprises Ltd	86	% 8	3 SAE Institute		83%	83	English Teaching College
84	Faith Bible College	86	% 8	Queenstown Resort College		83%	84	EastBay Rural Education Activi
85	Academy Group (NZ) Limited	86	% 8	MSL Training Ltd		83%	84	KAAT Trust
86	Turanga Ararau	86	% 8	New Zealand Institute of Sport		83%	84	Lotus Holistic Centre
87	Aromaflex Academy	85	% 8	Avonmore Tertiary Institute		82%	84	The College of Future Learning
88	New Zealand College of Chinese Medicine	85	% 8	NZ Graduate School of Education Limited		82%	88	Samala Robinson Academy Ltd
89	EnterpriseMIT	85	% 8	Servilles Academy Limited		82%	89	DAS International Academy
90	People Potential Limited	85	% 9	Solomon Group		82%	90	Patricks School of Hairdressing
91	Success Maker Education Centre	85	% 9	NZ School of Outdoor Studies Limited		82%	91	The Hairdressing Academy & C
92	Bethlehem Institute Limited	85	% 9:	South Pacific College of Natural Medicin		81%	92	International College of Camille
93	Queens Academic Group Limited	85	% 9	Bethlehem Institute Limited		81%	93	The Professional Bar & Restau
94	ACG Tertiary & Careers	85	% 9	4 Auckland City Training School		81%	94	Netcor Campus (NZ Education
95	Design and Arts College of NZ Ltd	85	% 9	Netcor Campus (NZ Education & Tourism)		80%	95	Alphacrucis International College
96	Quantum Education Group Limited	85	% 9	Premier Hairdressing Academy		80%	96	Polyethnic Institute of Studies

	ı	Median:	22%		
73	Cornerstone Education		20%	72	Trinity
74	People Potential Limited		19%	74	Skills 4
75	Training For You Limited		19%	75	Media
76	AIS St Helens		19%	76	Waikat
76	Blueprint for Learning		19%	77	MSL T
78	Quantum Education Group QT Limited		19%	78	New Z
79	Taratahi Agricultural Training Centre		18%	79	Bethlel
80	Elliott Hairdressing Training Centre Ltd		18%	80	NZ Col
81	Workforce Development Limited		18%	81	Interna
82	Vineyard College		18%	81	The Na
83	English Teaching College		17%	83	Harring
84	EastBay Rural Education Activities Inc.		17%	84	Serville
84	KAAT Trust		17%	85	South
84	Lotus Holistic Centre		17%	86	Aronui
84	The College of Future Learning NZ Ltd		17%	87	NZ Ins
88	Samala Robinson Academy Ltd		17%	88	Premie
89	DAS International Academy		16%	89	Corpor
90	Patricks School of Hairdressing Limited		16%	90	East A
91	The Hairdressing Academy & Col of Beauty		14%	90	Praxis
92	International College of Camille		14%	92	Laidlav
93	The Professional Bar & Restaurant School		14%	93	Auckla
94	Netcor Campus (NZ Education & Tourism)		12%	94	Agricul
95	Alphacrucis International College		11%	95	New Z
96	Polyethnic Institute of Studies		11%	96	Te Kur

Median: 75% Methodist Theological College 80% 4 Work Incorporated 80% 80% Design School Limited ato School of Hairdressing Limited 80% 80% Fraining Ltd Zealand Inst of Fashion Tech Ltd ehem Institute Limited 80% ollege of Massage 79% ational Aviation Academy of NZ Ltd 79% lational School of Aesthetics 79% gton\Vaughan Academy of Hairdress 79% les Academy Limited 78% Pacific College of Natural Medicin 78% ii Technical Training Centre 78% stitute of Education 2007 Limited 78% ier Hairdressing Academy 77% rate Academy Group Auckland Performing Arts Limited 77% 77% w College Incorporated 77% and Hotel & Chefs Training School 77% Ilture New Zealand Zealand Skydiving School Ltd 76% ura Motuhake o Te Ataarangi Inc

Disclaimer: The results in this report are generated from data submitted by Tertiary Education Organisations. While efforts have been made to verify the information, the Tertiary Education Commission does not attest to the accuracy or completeness of the results.

Cutoff Type: Closed Date Effective: 22 June, 2015 Date/Time Created: 17/07/2015 - 16:18





## **New Zealand Training Centre**

Organisation Type: Private Training Establishment

Year: **2014** Fund: Student Achievement Component



This measure shows the proportion of courses in a given year that are successfully completed.



#### Completion of **Qualifications**

This measure shows the proportion of students in a given year who complete a qualification.



#### Student Progresssion to Higher Level Study

This measure shows the proportion of students in a given year who progress to study at a higher level after completing a



This measure shows the proportion of students in a given year that complete a qualification or re-enrol at the same tertiary

	, .						qual	ification at levels 1 - 4.	· ·		edu	cation organisation in the following year.		
	Media	an: 85%			Median:	81%			Median:	22%			Median:	75%
97	Quantum Education Group QT Limited	84%	97	Nelson Technical Institute Ltd		80%	97	Porse Education & Training		10%	97	The Hairdressing College		76%
98	New Zealand School of Education Limited	84%	98	ACG Tertiary & Careers		79%	98	Te Ata Hou Trust		10%	98	Air New Zealand Aviation Institute		76%
99	The Cut Above Academy Limited	84%	99	The Cut Above Academy Limited		79%	99	Air New Zealand Aviation Institute		10%	99	Te Wananga Takiura		76%
100	Ardmore Flying School	84%	100	Faith Bible College		78%	100	HLC		10%	100	ITTI		76%
101	Tipu Ora	84%	101	Tipu Ora		78%	101	Agribusiness Training Limited		9%	101	Whitecliffe College of Arts and Design		76%
102	The College of Future Learning NZ Ltd	84%	102	HLC		78%	102	Rapu Ki Rua Institute		9%	102	International College of Camille		76%
103	AMS Group Training	84%	103	Taruna College		78%	103	North Shore Language School		8%	103	Airways Training Centre		75%
104	Taruna College	84%	104	NZ School of Food and Wine Ltd		78%	104	National College of Security Personnel		8%	103	Anamata PTE - Whakatane		75%
105	International Aviation Academy of NZ Ltd	84%	105	Design and Arts College of NZ Ltd		77%	105	Aronui Technical Training Centre		7%	103	CTC Aviation Training (NZ) Limited		75%
106	Crown Institute of Studies	84%	106	Agriculture New Zealand		77%	106	EnterpriseMIT		7%	103	ICL Business School		75%
107	North Shore International Academy (NSIA)	83%	107	G & H Training		76%	107	NZ Inst of Electrolysis & Beauty Therapy		7%	103	Maata Waka Enterprises		75%
108	Waikato Institute of Education	83%	108	New Zealand Inst of Fashion Tech Ltd		76%	108	New Zealand School of Radio Limited		7%	103	Netcor Campus (NZ Education & Tourism)		75%
109	Onsite Education	83%	109	Sue's Computer Training Company		76%	109	Alpha Training Centre		6%	109	Turanga Ararau		75%
110	Premier Hairdressing Academy	83%	110	The Professional Bar & Restaurant School		76%	110	Premier Hairdressing Academy		6%	110	Polyethnic Institute of Studies		75%
111	Construction Trade Training Unit	83%	111	ACG Yoobee School of Design.		76%	111	Fairview Educational Services Limited		6%	111	Wellpark College		74%
112	Sue's Computer Training Company	82%	112	International College of Camille		75%	111	Travel Careers & Training Limited		6%	112	Quantum Education Group Limited		74%
113	Quantum Education Group ES Ltd	82%	113	ITTI		75%	113	Community Colleges New Zealand Ltd		6%	113	Southern Wings Limited		74%
114	The Learning Connexion Limited	82%	114	Onsite Education		75%	114	School of Business Ltd		5%	114	Hillary Outdoors Education Centres		74%
115	HLC	82%	115	Excel Ministries - Performing Arts		74%	115	Mara Marketing Limited		4%	115	International Travel College of NZ		74%
116	International Travel College of NZ	82%	116	The College of Future Learning NZ Ltd		74%	116	Ag Challenge Limited		4%	116	Training For You Limited		73%
117	South Pacific College of Natural Medicin	82%	117	Nelson Aviation College		73%	117	Wellcare Education Limited		4%	117	Evolution School of Holistic Therapies		73%
118	HFT Limited	82%	118	Fairview Educational Services Limited		73%	118	AMS Group Training		3%	118	Elite Int School Of Beauty Therapy		73%
119	Skills 4 Work Incorporated	82%	119	Martin-Hautus		73%	119	Mr Barber Training Centre		3%	119	Te Roopu A Iwi o Te Arawa		73%
120	East Auckland Performing Arts Limited	82%	120	NZ School of Acupuncture & TCM		72%	120	Taruna College		2%	120	Advance Training Centres		73%

Disclaimer: The results in this report are generated from data submitted by Tertiary Education Organisations. While efforts have been made to verify the information, the Tertiary Education Commission does not attest to the accuracy or completeness of the results.

Report Name: TEC-008972-2014-G001-Educational Performance Indicators-20150622 closed SAC.pdf Report Version: 2 Page Title: Educational Performance & Contextual Information Asset ID: M0004v02 Date/Time Created: 17/07/2015 - 16:18

Cutoff Type: Closed Date Effective: 22 June, 2015





## **New Zealand Training Centre**

Organisation Type: Private Training Establishment Year: 2014 Fund: Student Achievement Component



121 International College of Camille

124 Maata Waka Enterprises Queenstown Resort College 126 Skills Update Training Institute

ICL Business School Wellpark College 138 ATC New Zealand Southern Wings Limited 140 Training For You Limited

Workforce Development Limited 142 Agriculture New Zealand 143 NZ School of Food and Wine Ltd 144 EDENZ Colleges Ltd

123 Bay of Plenty College of Homeopathy Ltd

Netcor Campus (NZ Education & Tourism) New Zealand Playcentre Federation Inc Fairview Educational Services Limited Agribusiness Training Limited Royal Business College Limited Wellcare Education Limited International Pacific College NZ 135 The Hairdressing Academy & Col of Beauty

122 Lifeway College

127 SAE Institute

This measure shows the proportion of courses in a given year that are successfully completed.



#### Completion of Qualifications

This measure shows the proportion of students in a given year who complete a qualification.

85%			Median:	81%
82%	121	Quantum Education Group Limited		72%
81%	122	Target Education		72%
81%	123	Animation College New Zealand Limited		72%
81%	124	Hair to Train		72%
81%	125	International Pacific College NZ		72%
81%	126	Agribusiness Training Limited		71%
81%	127	Samala Robinson Academy Ltd		71%
81%	128	HFT Limited		70%
80%	129	Waikato School of Hairdressing Limited		70%
80%	130	Carey Baptist College		70%
80%	131	Te Kohanga Reo National Trust Board		70%
80%	132	Aronui Technical Training Centre		69%
80%	133	Taratahi Agricultural Training Centre		69%
80%	134	Auckland Hotel & Chefs Training School		68%
80%	135	Cornerstone Education		67%
80%	136	BEST Pacific Institute of Education Ltd		67%
80%	137	Elliott Hairdressing Training Centre Ltd		67%
79%	138	The Hairdressing Academy & Col of Beauty		67%
79%	139	Elite Int School Of Beauty Therapy		67%
79%	140	Corporate Academy Group		67%
78%	141	Lifeway College		65%
78%	142	New Zealand Welding School		65%
78%	143	International Aviation Academy of NZ Ltd		65%
78%	144	Crown Institute of Studies		65%
	82% 81% 81% 81% 81% 81% 81% 80% 80% 80% 80% 80% 80% 79% 79% 79% 78% 78%	82% 121 81% 122 81% 123 81% 124 81% 125 81% 126 81% 127 81% 128 80% 129 80% 130 80% 131 80% 133 80% 133 80% 133 79% 138 79% 139 79% 140 78% 141 78% 142	82% 121 Quantum Education Group Limited 81% 122 Target Education 81% 123 Animation College New Zealand Limited 81% 124 Hair to Train 81% 125 International Pacific College NZ 81% 126 Agribusiness Training Limited 81% 127 Samala Robinson Academy Ltd 81% 128 HFT Limited 80% 129 Waikato School of Hairdressing Limited 80% 130 Carey Baptist College 80% 131 Te Kohanga Reo National Trust Board 80% 132 Aronui Technical Training Centre 80% 133 Taratahi Agricultural Training Centre 80% 134 Auckland Hotel & Chefs Training School 80% 135 Cornerstone Education 80% 136 BEST Pacific Institute of Education Ltd 80% 137 Elliott Hairdressing Training Centre Ltd 79% 138 The Hairdressing Academy & Col of Beauty 79% 139 Elite Int School Of Beauty Therapy 79% 140 Corporate Academy Group 78% 141 Lifeway College 78% 142 New Zealand Welding School 78% 143 International Aviation Academy of NZ Ltd	82% 121 Quantum Education Group Limited 81% 122 Target Education 81% 123 Animation College New Zealand Limited 81% 124 Hair to Train 81% 125 International Pacific College NZ 81% 126 Agribusiness Training Limited 81% 127 Samala Robinson Academy Ltd 81% 128 HFT Limited 80% 129 Waikato School of Hairdressing Limited 80% 130 Carey Baptist College 80% 131 Te Kohanga Reo National Trust Board 80% 132 Aronui Technical Training Centre 80% 133 Taratahi Agricultural Training Centre 80% 134 Auckland Hotel & Chefs Training School 80% 135 Cornerstone Education 80% 136 BEST Pacific Institute of Education Ltd 80% 137 Elliott Hairdressing Training Centre Ltd 79% 138 The Hairdressing Academy & Col of Beauty 79% 140 Corporate Academy Group 78% 141 Lifeway College 78% 142 New Zealand Welding School



This measure shows the proportion of students in a given year who progress to study at a higher level after completing a qualification at levels 1 - 4.

ò		Me	edian:	22%
6	121	G & H Training		2%
6	122	Safety N Action Limited		2%
6	123	Construction Trade Training Unit		1%
6	124	Alphacrucis Limited		0%
6	124	Aromaflex Academy		0%
6	124	Ashton Warner Nanny Academy		0%
6	124	Kyrewood Equestrian Centre Limited		0%
6	124	New Zealand College of Chinese Medicine		0%
6	124	NZ School of Food and Wine Ltd		0%
6	124	Sue's Computer Training Company		0%
6	124	Target Education		0%
6	124	Te Kura Motuhake o Te Ataarangi Inc		0%
6	124	Te Roopu A Iwi o Te Arawa		0%
6	124	The National School of Aesthetics		0%
6	124	Trade Education Limited		0%
6	124	Waikato Institute of Education		0%



This measure shows the proportion of students in a given year that complete a qualification or re-enrol at the same tertiary education organisation in the following year

eau	cation organisation in the following year.		
		Median:	75%
121	ATC New Zealand		73%
122	Vet Nurse plus Limited		72%
123	EastBay Rural Education Activities Inc.		72%
124	Martin-Hautus		72%
125	Avonmore Tertiary Institute		72%
126	New Zealand School of Education Limited		72%
127	Design and Arts College of NZ Ltd		71%
127	Fairview Educational Services Limited		71%
129	Solomon Group		71%
130	Hair to Train		70%
131	New Zealand Management Academies		70%
132	Onsite Education		70%
133	SAE Institute		69%
134	The Learning Connexion Limited		69%
135	Workforce Development Limited		69%
136	Aperfield Montessori Trust		69%
136	North Shore International Academy (NSIA)		69%
138	Queens Academic Group Limited		68%
139	Cornerstone Education		68%
140	Nelson Technical Institute Ltd		68%
141	Hungry Creek Art and Crafts School		68%
141	Waikato Institute of Education		68%
143	New Zealand Welding School		68%
144	Safety N Action Limited		67%

Disclaimer: The results in this report are generated from data submitted by Tertiary Education Organisations. While efforts have been made to verify the information, the Tertiary Education Commission does not attest to the accuracy or completeness of the results.

Report Name: TEC-008972-2014-G001-Educational Performance Indicators-20150622 closed SAC.pdf Report Version: 2 Page Title: Educational Performance & Contextual Information Asset ID: M0004v02 Date/Time Created: 17/07/2015 - 16:18





## **New Zealand Training Centre**

Median:

Organisation Type: Private Training Establishment

Year: 2014 Fund: Student Achievement Component



145 DAS International Academy
146 National College of Security Personnel
147 Naturopathic College of New Zealand
148 Lotus Holistic Centre
149 Cornerstone Education
150 Trade Education Limited
151 Target Education

152 Whitireia New Zealand Limited153 Alphacrucis International College

157 Te Kohanga Reo National Trust Board
158 BEST Pacific Institute of Education Ltd
159 Elite Int School Of Beauty Therapy
160 New Zealand Welding School
161 Elliott Hairdressing Training Centre Ltd
162 ACG Yoobee School of Design.

Excel Ministries - Performing Arts

167 Waikato School of Hairdressing Limited168 The Professional Bar & Restaurant School

154 G & H Training155 Avonmore Tertiary Institute

156 Hair to Train

163 ITTI

164 The Hairdressing College

166 Literacy Aotearoa

This measure shows the proportion of courses in a given year that are successfully completed.



Completion of **Qualifications** 

This measure shows the proportion of students in a given year who complete a qualification.

	WITO	complete a qualification.		
85%		1	Median:	81%
78%	145	Aperfield Montessori Trust		64%
78%	146	Ag Challenge Limited		63%
78%	147	Royal Business College Limited		63%
77%	148	Media Design School Limited		63%
77%	149	EastBay Rural Education Activities Inc.		61%
77%	150	Pacific Training Institute (PTI)		61%
77%	151	Naturopathic College of New Zealand		60%
77%	152	DAS International Academy		60%
77%	153	Whitireia New Zealand Limited		59%
76%	154	Bay of Plenty College of Homeopathy Ltd		59%
76%	155	Te Wananga Whare Tapere O Takitimu		58%
76%	156	NZ College of Early Childhood Education		57%
76%	157	Lotus Holistic Centre		56%
76%	158	Patricks School of Hairdressing Limited		55%
75%	159	SENZ Training and Employment Centre		55%
75%	160	Te Kura Motuhake o Te Ataarangi Inc		55%
75%	160	Te Roopu A Iwi o Te Arawa		55%
75%	162	Future Skills Academy Limited		54%
75%	163	New Zealand Training Centre		53%
75%	164	VETEL		50%
74%	165	National College of Security Personnel		50%
74%	166	Quantum Education Group ES Ltd		50%
73%	167	Success Maker Education Centre		48%



This measure shows the proportion of students in a given year who progress to study at a higher level after completing a qualification at levels 1 - 4.



This measure shows the proportion of students in a given year that complete a qualification or re-enrol at the same tertiary education organisation in the following year.

	oduon organioduon in the following your		
		Median:	75%
145	Ag Challenge Limited		67%
146	G & H Training		67%
147	The Hairdressing Academy & Col of Beauty		67%
148	Construction Trade Training Unit		66%
149	Agribusiness Training Limited		66%
150	Wellcare Education Limited		66%
151	Alphacrucis International College		66%
152	Carey Baptist College		66%
153	Raffles College of Design and Commerce		66%
154	VETEL		65%
155	Gestalt Institute of NZ		65%
156	Crown Institute of Studies		65%
157	Future Skills Academy Limited		65%
158	Bay of Plenty College of Homeopathy Ltd		65%
159	Lotus Holistic Centre		64%
160	Ardmore Flying School		63%
161	Te Kohanga Reo National Trust Board		63%
162	Whitireia New Zealand Limited		63%
163	Samala Robinson Academy Ltd		63%
164	Lifeway College		62%
165	SENZ Training and Employment Centre		61%
166	NZ College of Early Childhood Education		60%
167	DAS International Academy		59%
168	Mara Marketing Limited		58%
	145 146 147 148 149 150 151 152 153 154 155 156 157 158 160 161 162 163 164 165 166 167	145 Ag Challenge Limited 146 G & H Training 147 The Hairdressing Academy & Col of Beauty 148 Construction Trade Training Unit 149 Agribusiness Training Limited 150 Wellcare Education Limited 151 Alphacrucis International College 152 Carey Baptist College 153 Raffles College of Design and Commerce 154 VETEL 155 Gestalt Institute of NZ 156 Crown Institute of Studies 157 Future Skills Academy Limited 158 Bay of Plenty College of Homeopathy Ltd 159 Lotus Holistic Centre 160 Ardmore Flying School 161 Te Kohanga Reo National Trust Board 162 Whitireia New Zealand Limited 163 Samala Robinson Academy Ltd 164 Lifeway College 165 SENZ Training and Employment Centre 166 NZ College of Early Childhood Education 167 DAS International Academy	Median:  145 Ag Challenge Limited  146 G & H Training  147 The Hairdressing Academy & Col of Beauty  148 Construction Trade Training Unit  149 Agribusiness Training Limited  150 Wellcare Education Limited  151 Alphacrucis International College  152 Carey Baptist College  153 Raffles College of Design and Commerce  154 VETEL  155 Gestalt Institute of NZ  156 Crown Institute of Studies  157 Future Skills Academy Limited  158 Bay of Plenty College of Homeopathy Ltd  159 Lotus Holistic Centre  160 Ardmore Flying School  161 Te Kohanga Reo National Trust Board  162 Whitireia New Zealand Limited  163 Samala Robinson Academy Ltd  164 Lifeway College  165 SENZ Training and Employment Centre  166 NZ College of Early Childhood Education  167 DAS International Academy

Disclaimer: The results in this report are generated from data submitted by Tertiary Education Organisations. While efforts have been made to verify the information, the Tertiary Education Commission does not attest to the accuracy or completeness of the results.

Report Version: 2
Asset ID: M0004v02

Cutoff Type: Closed Date Effective: 22 June, 2015 Date/Time Created: 17/07/2015 - 16:18

Alphacrucis International College





## **New Zealand Training Centre**

Median:

Organisation Type: **Private Training Establishment** 

Year: **2014** Fund: **Student Achievement Component** 



Patricks School of Hairdressing Limited

172 Auckland Hotel & Chefs Training School

176 NZ College of Early Childhood Education

Hillary Outdoors Education Centres

181 EastBay Rural Education Activities Inc.

183 Manaakitanga Aotearoa Charitable Trust

Computer Power (NZ) Ltd (Spherion)

Advanced Training Academy Limited

SENZ Training and Employment Centre

National Council of YMCAs of New Zealand

Future Skills Academy Limited

Aronui Technical Training Centre

170 Corporate Academy Group

174 Anamata PTE - Whakatane

175 Te Roopu A Iwi o Te Arawa

179 Pacific Training Institute (PTI)

Mara Marketing Limited

Action Adventure

188 KAAT Trust

180 VETEL

184 Te Ata Hou Trust

171 Ag Challenge Limited

This measure shows the proportion of courses in a given year that are successfully completed.



## Completion of **Qualifications**

This measure shows the proportion of students in a given year who complete a qualification.

:	85%			Median:	81%
	73%	169	Skills Update Training Institute		47%
	72%	170	Air Hawke's Bay Ltd		47%
	72%	171	Safety N Action Limited		45%
	71%	172	ICL Business School		43%
	71%	173	Anamata PTE - Whakatane		40%
	70%	174	Literacy Aotearoa		40%
	70%	175	Hawk Enterprises Ltd		39%
	69%	176	Construction Trade Training Unit		38%
	66%	177	Manaakitanga Aotearoa Charitable Trust		34%
	65%	178	Kyrewood Equestrian Centre Limited		25%
	64%	179	Hillary Outdoors Education Centres		23%
	61%	180	National Council of YMCAs of New Zealand		21%
	57%	181	Ardmore Flying School		20%
	55%	182	Mara Marketing Limited		14%
	47%	183	Action Adventure		
	41%	183	Advanced Training Academy Limited		
	38%	183	Computer Power (NZ) Ltd (Spherion)		
	32%	183	KAAT Trust		
	4%	183	New Zealand Playcentre Federation Inc		
	0%	183	Pathways Bible and Mission College		
	0%	183	Te Ata Hou Trust		
	0%	183	Trade Education Limited		



This measure shows the proportion of students in a given year who progress to study at a higher level after completing a qualification at levels 1 - 4.



This measure shows the proportion of students in a given year that complete a qualification or re-enrol at the same tertiary education organisation in the following year.

Median: 75% Taratahi Agricultural Training Centre 58% 57% Catholic Institute of Aotearoa NZ 57% Te Wananga Whare Tapere O Takitimu 57% Quantum Education Group ES Ltd 55% Elliott Hairdressing Training Centre Ltd 55% Aromaflex Academy 55% Community Colleges New Zealand Ltd 54% The Professional Bar & Restaurant School 54% National College of Security Personnel 52% Trade Education Limited 47% **English Teaching College** 46% Te Ata Hou Trust 45% Action Adventure 45% **KAAT Trust** 44% Target Education 43% 43% Naturopathic College of New Zealand National Council of YMCAs of New Zealand 42% Pacific Training Institute (PTI) 40% BEST Pacific Institute of Education Ltd 39% Literacy Aotearoa 39% Success Maker Education Centre Alphacrucis Limited 30% 192 Waikato Aero Club (Inc)

Disclaimer: The results in this report are generated from data submitted by Tertiary Education Organisations. While efforts have been made to verify the information, the Tertiary Education Commission does not attest to the accuracy or completeness of the results.

Report Name: TEC-008972-2014-G001-Educational\_Performance\_Indicators-20150622\_closed\_SAC.pdf
Report Version: 2
Asset ID: M0004v02

Cutoff Type: Closed
Date Effective: 22 June, 2015
Date/Time Created: 17/07/2015 - 16:18





## **New Zealand Training Centre**

Median: 85%

Organisation Type: Private Training Establishment

Year: 2014 Fund: Student Achievement Component



This measure shows the proportion of courses in a given year that are successfully completed.



This measure shows the proportion of students in a given year who complete a qualification.

Median: 81%



This measure shows the proportion of students in a given year who progress to study at a higher level after completing a qualification at levels 1 - 4.



This measure shows the proportion of students in a given year that complete a qualification or re-enrol at the same tertiary education organisation in the following year.

		Median:	75°
193	New Zealand Playcentre Federation Inc		189
194	Travel Careers & Training Limited		6%
195	AMES Training and Resource Centre Ltd		0%
195	Computer Power (NZ) Ltd (Spherion)		0%
195	Ecumenical Board of Theological Studies		0%
195	Ellipse Institute		0%
195	Mahurangi Technical Institute		0%
195	Metro Training Services (MTS)		09
195	Plant & Food Research		0%
195	Te Kotahitanga Training		0%
195	The Film School		0%
195	The NZ School of Travel & Tourism		0%

Disclaimer: The results in this report are generated from data submitted by Tertiary Education Organisations. While efforts have been made to verify the information, the Tertiary Education Commission does not attest to the accuracy or completeness of the results.

Report Name: TEC-008972-2014-G001-Educational\_Performance\_Indicators-20150622\_closed\_SAC.pdf

Report Version: 2
Asset ID: M0004v02

Cutoff Type: Closed
SAC.pdf

Page Title: Educational Performance & Contextual Information
Date Effective: 22 June, 2015
Date/Time Created: 17/07/2015 - 16:18