www.tec.govt.nz





The Private Training Establishment sector

Year: 2014

Fund: Student Achievement Component




Level 1-2 78% Level 3-4 84% Level 5-6 83% Level 7-8 87%


This measure shows the proportion of courses in a given year that are successfully completed.



This measure shows the proportion of students in a given year who complete a qualification.



This measure shows the proportion of students in a given year who progress to study at a higher level after completing a qualification at levels 1 - 4.



This measure shows the proportion of students in a given year that complete a qualification or re-enrol at the same tertiary education organisation in the following year.

About the Private Training Establishment sector Government expectations of the Private Training Establishment sector

In 2014 the TEC funded 244 Private Training Establishments (PTEs) through its Student Achievement Component fund and/or Youth Guarantee fund.

The size and characteristics of PTEs vary. Smaller specialised PTEs may offer a single qualification for fewer than 20 equivalent full-time students (EFTS). The largest PTEs may offer a range of qualifications to over a thousand EFTS. For these reasons comparing PTEs may be difficult.

The government expects PTEs to:

- Work with employers to ensure provision meets employment and industry needs
- Get at-risk young people into a career or further education
- Enable Maori and Pasifika learners to progress from foundation level education to higher levels of learning
- Improve adult literacy and numeracy

Tertiary Education Strategy

The Tertiary Education Strategy (TES) sets high expectations for TEO performance and attaining better outcomes especially for skills for industry, Maori and Pasifika learners, at risk young people and for adult literacy and numeracy.

Context

Number of students in total: 46,077

Number of equivalent full- time student places: 26,767

Student ethnicity*		Level of study	
European	53%	Level 1-2	7%
Maori	29%	Level 3-4	46%
Pacific	17%	Level 5-6	30%
Asian	9%	Level 7-8	17%
Other	4%	Level 9-10	0%

^{*}Total may exceed 100% as some students identify with more than one ethnicity.

Disclaimer: The results in this report are generated from data submitted by Tertiary Education Organisations. While efforts have been made to verify the information, the Tertiary Education Commission does not attest to the accuracy or completeness of the results.

Report Version: 1
Asset ID: M0001v01

www.tec.govt.nz

Student Progresssion to

Higher Level Study





The Hairdressing Academy & Col of Beauty


Organisation Type: **Private Training Establishment**

Year: 2014 Fund: Student Achievement Component





This measure shows the proportion of students in a given year who progress to study at a higher level after completing a qualification at levels 1 - 4.



This measure shows the proportion of students in a given year that complete a qualification or re-enrol at the same tertiary education organisation in the following year.

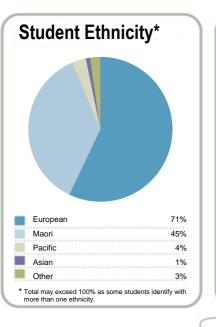
This measure shows the proportion of courses in a given year that are successfully completed.

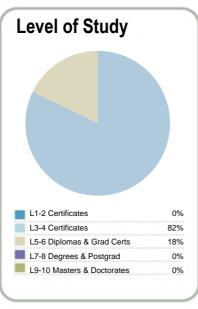
This measure shows the proportion of students in a given year
who complete a qualification.

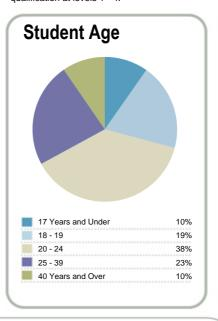
Context EFTS*: 95 Students: 169

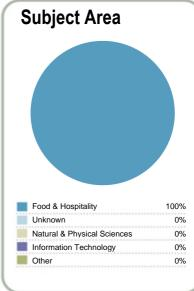
Further information about student characteristics may be available on the organisation's website.

* Number of equivalent full time students.











http://www.faceandbeauty.com

Disclaimer: The results in this report are generated from data submitted by Tertiary Education Organisations. While efforts have been made to verify the information, the Tertiary Education Commission does not attest to the accuracy or completeness of the results.





The Hairdressing Academy & Col of Beauty

Organisation Type: **Private Training Establishment**

Year: 2014 Fund: Student Achievement Component



This measure shows the proportion of courses in a given year that are successfully completed.



Completion of **Qualifications**

This measure shows the proportion of students in a given year who complete a qualification.



This measure shows the proportion of students in a given year who progress to study at a higher level after completing a qualification at levels 1 - 4.



This measure shows the proportion of students in a given year that complete a qualification or re-enrol at the same tertiary education organisation in the following year.

	Media	n: 85%			Median:	81%
1	Community Colleges New Zealand Ltd	100%	1	Airways Training Centre		100%
1	Kyrewood Equestrian Centre Limited	100%	1	AIS St Helens		100%
1	New Zealand Training Centre	100%	1	Aromaflex Academy		100%
1	Safety N Action Limited	100%	1	Community Colleges New Zealand Ltd		100%
1	Taranaki Educare	100%	1	CTC Aviation Training (NZ) Limited		100%
1	Trinity Methodist Theological College	100%	1	Eastwest Coll of Intercultural Studies		100%
7	NZ School of Outdoor Studies Limited	99%	1	English Teaching College		100%
8	CTC Aviation Training (NZ) Limited	99%	1	Good Shepherd College - Te Hepara Pai		100%
9	Peter Minturn (NZ) Goldsmith School	99%	1	Maata Waka Enterprises		100%
10	College of Law NZ	99%	1	New Zealand College of Chinese Medicine		100%
11	Eastwest Coll of Intercultural Studies	98%	1	New Zealand College of Chiropractic		100%
12	Techtorium NZ Institute of IT Ltd	98%	1	NZ College of Massage		100%
13	Mr Barber Training Centre	97%	1	Pacific Int Hotel Management School Ltd		100%
14	Good Shepherd College - Te Hepara Pai	97%	1	Palmerston North School of Design Ltd		100%
15	New Zealand School of Radio Limited	96%	1	Praxis		100%
16	Institute of Professional Legal Studies	96%	1	Quantum Education Group QT Limited		100%
17	New Zealand College of Chiropractic	96%	1	Rangi Ruru Early Childhood College		100%
18	New Zealand Skydiving School Ltd	96%	1	Skills 4 Work Incorporated		100%
19	NZ School of Acupuncture & TCM	95%	1	South Pacific Bible College		100%
20	Evolution School of Holistic Therapies	95%	1	Southern Wings Limited		100%
21	Alpha Training Centre	95%	1	Te Tari Puna Ora O Aotearoa/NZ Childcare		100%
22	Blueprint for Learning	94%	1	Techtorium NZ Institute of IT Ltd		100%
23	Toi Whakaari: NZ Drama School	94%	1	The Learning Connexion Limited		100%
24	Nelson Aviation College	94%	1	Trinity Methodist Theological College		100%

		ivi c ulali.	22 /0	
1	Laidlaw College Incorporated		80%	
1	Taranaki Educare		80%	
3	ACG Yoobee School of Design.		78%	
3	Hillary Outdoors Education Centres		78%	
5	NZ School of Outdoor Studies Limited		75%	
6	Whitecliffe College of Arts and Design		70%	
7	Hungry Creek Art and Crafts School		67%	
8	New Zealand School of Education Limited		62%	
9	VETEL		62%	
10	Lifeway College		60%	
10	Peter Minturn (NZ) Goldsmith School		60%	
12	MSL Training Ltd		59%	
13	Praxis		58%	
14	New Zealand Management Academies		55%	
15	ACG Tertiary & Careers		55%	
16	The Learning Connexion Limited		54%	
17	Palmerston North School of Design Ltd		54%	
18	International Travel College of NZ		52%	
19	Success Maker Education Centre		50%	
20	Action Adventure		49%	
21	Naturopathic College of New Zealand		48%	
22	Turanga Ararau		47%	
23	Ministry Training College Of Nz		46%	
24	Faith Bible College		45%	

Median: 75% 1 EDENZ Colleges Ltd 100% Manaakitanga Aotearoa Charitable Trust 100% New Zealand School of Radio Limited 100% Rapu Ki Rua Institute 100% Royal Business College Limited 100% 1 Taranaki Educare 100% NZ School of Outdoor Studies Limited 99% 8 New Zealand College of Chiropractic 98% College of Law NZ 97% Institute of Professional Legal Studies 97% Rangi Ruru Early Childhood College 12 Techtorium NZ Institute of IT Ltd 96% North Shore Language School 96% Palmerston North School of Design Ltd 95% 14 Peter Minturn (NZ) Goldsmith School 95% 16 Mr Barber Training Centre 95% 17 The College of Future Learning NZ Ltd 95% EnterpriseMIT 93% Vineyard College 93% Eastwest Coll of Intercultural Studies 92% Toi Whakaari: NZ Drama School 92% 22 Sir George Seymour College 92% 23 Alpha Training Centre 91% 24 Kyrewood Equestrian Centre Limited 91%

Disclaimer: The results in this report are generated from data submitted by Tertiary Education Organisations. While efforts have been made to verify the information, the Tertiary Education Commission does not attest to the accuracy or completeness of the results.

Cutoff Type: Closed Date Effective: 22 June, 2015 Date/Time Created: 17/07/2015 - 16:06

Report Version: 2 Asset ID: M0004v02





The Hairdressing Academy & Col of **Beauty**

Organisation Type: Private Training Establishment Year: 2014 Fund: Student Achievement Component



This measure shows the proportion of courses in a given year that are successfully completed.



Completion of Qualifications

This measure shows the proportion of students in a given year who complete a qualification.



This measure shows the proportion of students in a given year who progress to study at a higher level after completing a qualification at levels 1 - 4.



This measure shows the proportion of students in a given year that complete a qualification or re-enrol at the same tertiary education organisation in the following year. Patricks School of Hairdressing Limited

	Med	ian:	85%		Media	n: 81%
25	Sir George Seymour College		94%	1	Vineyard College	100%
26	English Teaching College		93%	1	Waikato Aero Club (Inc)	100%
27	Airways Training Centre		92%	1	Whitecliffe College of Arts and Design	100%
28	North Shore Language School		92%	28	New Zealand School of Education Limited	99%
29	CPS Training		92%	29	Mr Barber Training Centre	99%
30	Pacific Int Hotel Management School Ltd		92%	30	College of Law NZ	99%
31	Land Based Training Limited		92%	31	New Zealand Tertiary College Limited	99%
32	Harrington\Vaughan Academy of Hairdress		92%	32	Catholic Institute of Aotearoa NZ	98%
33	Advance Training Centres		92%	33	Institute of Professional Legal Studies	98%
34	Auckland City Training School		91%	34	Sir George Seymour College	98%
35	Air New Zealand Aviation Institute		91%	35	EnterpriseMIT	97%
36	Pathways Bible and Mission College		91%	36	Training For You Limited	97%
37	Ministry Training College Of Nz		91%	37	New Zealand Skydiving School Ltd	97%
38	NZ Inst of Electrolysis & Beauty Therapy		91%	38	New Zealand Management Academies	96%
39	Waikato Aero Club (Inc)		91%	39	Hungry Creek Art and Crafts School	96%
40	The National School of Aesthetics		91%	40	New Zealand School of Radio Limited	96%
41	Te Kura Motuhake o Te Ataarangi Inc		91%	41	Laidlaw College Incorporated	96%
42	South Pacific Bible College		91%	42	North Shore International Academy (NSIA)	95%
43	New Zealand Tertiary College Limited		91%	43	Peter Minturn (NZ) Goldsmith School	95%
44	Vineyard College		91%	44	Te Wananga Takiura	94%
45	Vet Nurse plus Limited		91%	45	North Shore Language School	92%
46	School of Business Ltd		91%	46	Taranaki Educare	92%
47	Aperfield Montessori Trust		91%	47	ATC New Zealand	92%
48	New Zealand Inst of Fashion Tech Ltd		90%	48	School of Business Ltd	92%

	Me	edian:	22%	
25	Excel Ministries - Performing Arts		45%	2
26	Sir George Seymour College		44%	2
27	New Zealand Welding School		41%	2
28	Tipu Ora		41%	2
29	NZ College of Massage		39%	2
30	BEST Pacific Institute of Education Ltd		39%	3
31	Academy of Diving Trust		38%	3
32	SENZ Training and Employment Centre		38%	3
33	New Zealand Inst of Fashion Tech Ltd		37%	3
34	Auckland City Training School		37%	3
35	The Hairdressing College		36%	3
36	Auckland Hotel & Chefs Training School		35%	3
37	Te Wananga Takiura		35%	3
38	Servilles Academy Limited		34%	3
39	Advanced Training Academy Limited		33%	3
39	Waikato School of Hairdressing Limited		33%	4
41	Academy Group (NZ) Limited		33%	4
42	Corporate Academy Group		32%	4
43	Quantum Education Group ES Ltd		31%	4
44	National Council of YMCAs of New Zealand		30%	4
45	Elite Int School Of Beauty Therapy		30%	4
46	The Cut Above Academy Limited		30%	4
47	Martin-Hautus		30%	4
48	Harrington\Vaughan Academy of Hairdress		30%	4

Median: 75% 90% NZ Inst of Electrolysis & Beauty Therapy 90% South Seas Film & Television School Ltd 90% Academy of Diving Trust 90% 89% School of Business Ltd People Potential Limited International Pacific College NZ 89% Land Based Training Limited 89% Auckland City Training School 89% Tipu Ora 88% Taruna College 88% Te Tari Puna Ora O Aotearoa/NZ Childcare 87% Animation College New Zealand Limited 87% Excel Ministries - Performing Arts 87% Ashton Warner Nanny Academy 87% Queenstown Resort College **ACG Tertiary & Careers** 86% Hawk Enterprises Ltd 86% Nelson Aviation College 86% Pathways Bible and Mission College 85% The Cut Above Academy Limited 85% Ministry Training College Of Nz 47 Faith Bible College 84% 48 Tectra Limited

Disclaimer: The results in this report are generated from data submitted by Tertiary Education Organisations. While efforts have been made to verify the information, the Tertiary Education Commission does not attest to the accuracy or completeness of the results.





The Hairdressing Academy & Col of Beauty

Organisation Type: **Private Training Establishment**Year: **2014** Fund: **Student Achievement Component**



This measure shows the proportion of courses in a given year that are successfully completed.



Completion of **Qualifications**

This measure shows the proportion of students in a given year who complete a qualification.



This measure shows the proportion of students in a given year who progress to study at a higher level after completing a qualification at levels 1 - 4.



This measure shows the proportion of students in a given year that complete a qualification or re-enrol at the same tertiary education organisation in the following year.

Median: 75% 84% 84% 84%

83%

83% 83% 82%

82% 82%

82% 81%

81% 81% 81% 81%

81%

80%

						qı	alification at levels 1 - 4.			edu	ucation organisation in the following year.
	Median:	85%		Mediar	: 81%			Median:	22%		
49	NZ Graduate School of Education Limited	90%	49	Waikato Institute for Leisure and Sport	92%	, 4	9 ATC New Zealand		28%	49	NZ School of Food and Wine Ltd
50	Te Tari Puna Ora O Aotearoa/NZ Childcare	90%	50	Land Based Training Limited	92%		60 Future Skills Academy Limited		28%	50	HLC
51	Rangi Ruru Early Childhood College	90%	51	Air New Zealand Aviation Institute	92%		1 Advance Training Centres		28%	51	Air Hawke's Bay Ltd
52	Ashton Warner Nanny Academy	90%	52	East Auckland Performing Arts Limited	92%		2 Tectra Limited		28%	51	New Zealand Training Centre
53	South Seas Film & Television School Ltd	90%	53	AMS Group Training	92%		Solomon Group		27%	53	Advanced Training Academy Limited
54	New Zealand Management Academies	89%	54	Tectra Limited	91%		4 New Zealand Institute of Sport		27%	53	South Pacific Bible College
55	MSL Training Ltd	89%	55	The Hairdressing College	91%		5 ITTI		27%	55	New Zealand Tertiary College Limited
56	Polyethnic Institute of Studies	89%	56	Academy of Diving Trust	91%		NZ Institute of Education 2007 Limited		27%	56	Quantum Education Group QT Limited
57	Whitecliffe College of Arts and Design	89%	57	Porse Education & Training	91%		7 Manaakitanga Aotearoa Charitable Trust		26%	57	ACG Yoobee School of Design.
58	NZ Institute of Education 2007 Limited	89%	58	Blueprint for Learning	90%		8 Hair to Train		26%	58	Blueprint for Learning
59	Carey Baptist College	89%	59	Evolution School of Holistic Therapies	90%		9 Design and Arts College of NZ Ltd		26%	59	NZ School of Acupuncture & TCM
60	Te Wananga Takiura	89%	60	Wellpark College	90%	. (O Agriculture New Zealand		25%	60	Porse Education & Training
61	Waikato Institute for Leisure and Sport	89%	61	Queens Academic Group Limited	90%	. (Evolution School of Holistic Therapies		25%	61	CPS Training
62	Taratahi Agricultural Training Centre	88%	62	Advance Training Centres	90%	. (Pacific Training Institute (PTI)		25%	62	Waikato Institute for Leisure and Sport
63	NZ College of Massage	88%	63	NZ Inst of Electrolysis & Beauty Therapy	90%	. (3 Quantum Education Group Limited		25%	63	Sue's Computer Training Company
64	Nelson Technical Institute Ltd	88%	64	CPS Training	89%	. (4 Nelson Technical Institute Ltd		24%	64	NZ Graduate School of Education Limited
65	Tectra Limited	88%	65	Ashton Warner Nanny Academy	89%	. (Waikato Institute for Leisure and Sport		24%	65	Academy Group (NZ) Limited
66	Palmerston North School of Design Ltd	88%	66	The National School of Aesthetics	89%	. (6 Whitireia New Zealand Limited		23%	66	Skills Update Training Institute
67	Catholic Institute of Aotearoa NZ	88%	67	South Seas Film & Television School Ltd	89%	. (7 Land Based Training Limited		23%	67	New Zealand Institute of Sport
68	Air Hawke's Bay Ltd	88%	68	Wellcare Education Limited	88%	. (8 Crown Institute of Studies		23%	68	New Zealand College of Chinese Medicine
69	Praxis	88%	69	Workforce Development Limited	88%	. (9 Onsite Education		22%	69	AIS St Helens
70	Academy of Diving Trust	88%	70	Ministry Training College Of Nz	88%		0 EDENZ Colleges Ltd		22%	70	AMS Group Training
71	Laidlaw College Incorporated	87%	71	Turanga Ararau	87%		1 Avonmore Tertiary Institute		21%	71	Pacific Int Hotel Management School Ltd
72	Animation College New Zealand Limited	87%	72	Toi Whakaari: NZ Drama School	87%		2 Te Kohanga Reo National Trust Board		21%	72	Good Shepherd College - Te Hepara Pai

Disclaimer: The results in this report are generated from data submitted by Tertiary Education Organisations. While efforts have been made to verify the information, the Tertiary Education Commission does not attest to the accuracy or completeness of the results.





The Hairdressing Academy & Col of Beauty

Organisation Type: **Private Training Establishment**Year: **2014** Fund: **Student Achievement Component**



Asset ID: M0004v02

This measure shows the proportion of courses in a given year that are successfully completed.



Completion of **Qualifications**

This measure shows the proportion of students in a given year who complete a qualification.



This measure shows the proportion of students in a given year who progress to study at a higher level after completing a qualification at levels 1 - 4.



This measure shows the proportion of students in a given year that complete a qualification or re-enrol at the same tertiary education organisation in the following year.

	•	Median:	85%		1	Median:	81%
73	Martin-Hautus		87%	73	Waikato Institute of Education		86%
74	Media Design School Limited		87%	74	International Travel College of NZ		86%
75	Te Wananga Whare Tapere O Takitimu		87%	75	Academy Group (NZ) Limited		85%
76	Porse Education & Training		87%	76	Alpha Training Centre		85%
77	Samala Robinson Academy Ltd		86%	77	Vet Nurse plus Limited		84%
78	Hungry Creek Art and Crafts School		86%	78	People Potential Limited		84%
79	Servilles Academy Limited		86%	79	NZ Institute of Education 2007 Limited		84%
80	New Zealand Institute of Sport		86%	80	EDENZ Colleges Ltd		84%
81	AIS St Helens		86%	81	Polyethnic Institute of Studies		84%
82	Solomon Group		86%	82	Harrington\Vaughan Academy of Hairdress		84%
83	Hawk Enterprises Ltd		86%	83	SAE Institute		83%
84	Faith Bible College		86%	84	Queenstown Resort College		83%
85	Academy Group (NZ) Limited		86%	85	MSL Training Ltd		83%
86	Turanga Ararau		86%	86	New Zealand Institute of Sport		83%
87	Aromaflex Academy		85%	87	Avonmore Tertiary Institute		82%
88	New Zealand College of Chinese Medicine		85%	88	NZ Graduate School of Education Limited		82%
89	EnterpriseMIT		85%	89	Servilles Academy Limited		82%
90	People Potential Limited		85%	90	Solomon Group		82%
91	Success Maker Education Centre		85%	91	NZ School of Outdoor Studies Limited		82%
92	Bethlehem Institute Limited		85%	92	South Pacific College of Natural Medicin		81%
93	Queens Academic Group Limited		85%	93	Bethlehem Institute Limited		81%
94	ACG Tertiary & Careers		85%	94	Auckland City Training School		81%
95	Design and Arts College of NZ Ltd		85%	95	Netcor Campus (NZ Education & Tourism)		80%
96	Quantum Education Group Limited		85%	96	Premier Hairdressing Academy		80%

		Median:	22%	
73	Cornerstone Education		20%	
74	People Potential Limited		19%	
75	Training For You Limited		19%	
76	AIS St Helens		19%	
76	Blueprint for Learning		19%	
78	Quantum Education Group QT Limited		19%	
79	Taratahi Agricultural Training Centre		18%	
80	Elliott Hairdressing Training Centre Ltd		18%	
81	Workforce Development Limited		18%	
82	Vineyard College		18%	
83	English Teaching College		17%	
84	EastBay Rural Education Activities Inc.		17%	
84	KAAT Trust		17%	
84	Lotus Holistic Centre		17%	
84	The College of Future Learning NZ Ltd		17%	
88	Samala Robinson Academy Ltd		17%	
89	DAS International Academy		16%	
90	Patricks School of Hairdressing Limited		16%	
91	The Hairdressing Academy & Col of Beauty		14%	
92	International College of Camille		14%	
93	The Professional Bar & Restaurant School		14%	
94	Netcor Campus (NZ Education & Tourism)		12%	
95	Alphacrucis International College		11%	
96	Polyethnic Institute of Studies		11%	

eau	cation organisation in the following year.		
		Median:	75%
72	Trinity Methodist Theological College		80%
74	Skills 4 Work Incorporated		80%
75	Media Design School Limited		80%
76	Waikato School of Hairdressing Limited		80%
77	MSL Training Ltd		80%
78	New Zealand Inst of Fashion Tech Ltd		80%
79	Bethlehem Institute Limited		80%
80	NZ College of Massage		79%
81	International Aviation Academy of NZ Ltd		79%
81	The National School of Aesthetics		79%
83	Harrington\Vaughan Academy of Hairdress		79%
84	Servilles Academy Limited		78%
85	South Pacific College of Natural Medicin		78%
86	Aronui Technical Training Centre		78%
87	NZ Institute of Education 2007 Limited		78%
88	Premier Hairdressing Academy		77%
89	Corporate Academy Group		77%
90	East Auckland Performing Arts Limited		77%
90	Praxis		77%
92	Laidlaw College Incorporated		77%
93	Auckland Hotel & Chefs Training School		77%
94	Agriculture New Zealand		76%
95	New Zealand Skydiving School Ltd		76%
96	Te Kura Motuhake o Te Ataarangi Inc		76%

Disclaimer: The results in this report are generated from data submitted by Tertiary Education Organisations. While efforts have been made to verify the information, the Tertiary Education Commission does not attest to the accuracy or completeness of the results.





The Hairdressing Academy & Col of Beauty

Organisation Type: **Private Training Establishment**

Year: 2014 Fund: Student Achievement Component



This measure shows the proportion of courses in a given year that are successfully completed.



Completion of **Qualifications**

This measure shows the proportion of students in a given year who complete a qualification.



Student Progresssion to Higher Level Study

This measure shows the proportion of students in a given year who progress to study at a higher level after completing a qualification at levels 1 - 4.



This measure shows the proportion of students in a given year that complete a qualification or re-enrol at the same tertiary education organisation in the following year.

llial	are successfully completed.		WIIO	complete a qualification.				ification at levels 1 - 4.			ucation organisation in the following year.	tertiary
	Median	: 85%		М	ledian:	81%		Median:	22%		M	Median: 75%
97	Quantum Education Group QT Limited	84%	97	Nelson Technical Institute Ltd		80%	97	Porse Education & Training	10%	97	The Hairdressing College	76%
98	New Zealand School of Education Limited	84%	98	ACG Tertiary & Careers		79%	98	Te Ata Hou Trust	10%	98	Air New Zealand Aviation Institute	76%
99	The Cut Above Academy Limited	84%	99	The Cut Above Academy Limited		79%	99	Air New Zealand Aviation Institute	10%	99	Te Wananga Takiura	76%
100	Ardmore Flying School	84%	100	Faith Bible College		78%	100	HLC	10%	100	ITTI	76%
101	Tipu Ora	84%	101	Tipu Ora		78%	101	Agribusiness Training Limited	9%	101	Whitecliffe College of Arts and Design	76%
102	The College of Future Learning NZ Ltd	84%	102	HLC		78%	102	Rapu Ki Rua Institute	9%	102	International College of Camille	76%
103	AMS Group Training	84%	103	Taruna College		78%	103	North Shore Language School	8%	103	Airways Training Centre	75%
104	Taruna College	84%	104	NZ School of Food and Wine Ltd		78%	104	National College of Security Personnel	8%	103	Anamata PTE - Whakatane	75%
105	International Aviation Academy of NZ Ltd	84%	105	Design and Arts College of NZ Ltd		77%	105	Aronui Technical Training Centre	7%	103	CTC Aviation Training (NZ) Limited	75%
106	Crown Institute of Studies	84%	106	Agriculture New Zealand		77%	106	EnterpriseMIT	7%	103	ICL Business School	75%
107	North Shore International Academy (NSIA)	83%	107	G & H Training		76%	107	NZ Inst of Electrolysis & Beauty Therapy	7%	103	Maata Waka Enterprises	75%
108	Waikato Institute of Education	83%	108	New Zealand Inst of Fashion Tech Ltd		76%	108	New Zealand School of Radio Limited	7%	103	Netcor Campus (NZ Education & Tourism)	75%
109	Onsite Education	83%	109	Sue's Computer Training Company		76%	109	Alpha Training Centre	6%	109	Turanga Ararau	75%
110	Premier Hairdressing Academy	83%	110	The Professional Bar & Restaurant School		76%	110	Premier Hairdressing Academy	6%	110	Polyethnic Institute of Studies	75%
111	Construction Trade Training Unit	83%	111	ACG Yoobee School of Design.		76%	111	Fairview Educational Services Limited	6%	111	Wellpark College	74%
112	Sue's Computer Training Company	82%	112	International College of Camille		75%	111	Travel Careers & Training Limited	6%	112	Quantum Education Group Limited	74%
113	Quantum Education Group ES Ltd	82%	113	ITTI		75%	113	Community Colleges New Zealand Ltd	6%	113	Southern Wings Limited	74%
114	The Learning Connexion Limited	82%	114	Onsite Education		75%	114	School of Business Ltd	5%	114	Hillary Outdoors Education Centres	74%
115	HLC	82%	115	Excel Ministries - Performing Arts		74%	115	Mara Marketing Limited	4%	115	International Travel College of NZ	74%
116	International Travel College of NZ	82%	116	The College of Future Learning NZ Ltd		74%	116	Ag Challenge Limited	4%	116	Training For You Limited	73%
117	South Pacific College of Natural Medicin	82%	117	Nelson Aviation College		73%	117	Wellcare Education Limited	4%	117	Evolution School of Holistic Therapies	73%
118	HFT Limited	82%	118	Fairview Educational Services Limited		73%	118	AMS Group Training	3%	118	Elite Int School Of Beauty Therapy	73%
119	Skills 4 Work Incorporated	82%	119	Martin-Hautus		73%	119	Mr Barber Training Centre	3%	119	Te Roopu A Iwi o Te Arawa	73%
120	East Auckland Performing Arts Limited	82%	120	NZ School of Acupuncture & TCM		72%	120	Taruna College	2%	120	Advance Training Centres	73%

Disclaimer: The results in this report are generated from data submitted by Tertiary Education Organisations. While efforts have been made to verify the information, the Tertiary Education Commission does not attest to the accuracy or completeness of the results.





The Hairdressing Academy & Col of **Beauty**

Organisation Type: Private Training Establishment

Year: 2014 Fund: Student Achievement Component



121 International College of Camille

123 Bay of Plenty College of Homeopathy Ltd Maata Waka Enterprises Queenstown Resort College 126 Skills Update Training Institute

> Netcor Campus (NZ Education & Tourism New Zealand Playcentre Federation Inc Fairview Educational Services Limited Agribusiness Training Limited Royal Business College Limited Wellcare Education Limited International Pacific College NZ The Hairdressing Academy & Col of Beau

122 Lifeway College

127 SAE Institute

136

ICL Business School Wellpark College 138 ATC New Zealand Southern Wings Limited 140 Training For You Limited

Report Version: 2

Asset ID: M0004v02

Workforce Development Limited 142 Agriculture New Zealand 143 NZ School of Food and Wine Ltd 144 EDENZ Colleges Ltd

This measure shows the proportion of courses in a given year that are successfully completed.



Completion of Qualifications

This measure shows the proportion of students in a given year who complete a qualification.

			WIIO	complete a qualification.		
M	1edian:	85%		Med	ian:	81%
		82%	121	Quantum Education Group Limited		72%
		81%	122	Target Education		72%
		81%	123	Animation College New Zealand Limited		72%
		81%	124	Hair to Train		72%
		81%	125	International Pacific College NZ		72%
		81%	126	Agribusiness Training Limited		71%
		81%	127	Samala Robinson Academy Ltd		71%
)		81%	128	HFT Limited		70%
		80%	129	Waikato School of Hairdressing Limited		70%
		80%	130	Carey Baptist College		70%
		80%	131	Te Kohanga Reo National Trust Board		70%
		80%	132	Aronui Technical Training Centre		69%
		80%	133	Taratahi Agricultural Training Centre		69%
		80%	134	Auckland Hotel & Chefs Training School		68%
ity		80%	135	Cornerstone Education		67%
		80%	136	BEST Pacific Institute of Education Ltd		67%
		80%	137	Elliott Hairdressing Training Centre Ltd		67%
		79%	138	The Hairdressing Academy & Col of Beauty		67%
		79%	139	Elite Int School Of Beauty Therapy		67%
		79%	140	Corporate Academy Group		67%
		78%	141	Lifeway College		65%
		78%	142	New Zealand Welding School		65%
		78%	143	International Aviation Academy of NZ Ltd		65%
		78%	144	Crown Institute of Studies		65%



This measure shows the proportion of students in a given year who progress to study at a higher level after completing a qualification at levels 1 - 4.

Ď			Median:	22%
6	121	G & H Training		2%
6	122	Safety N Action Limited		2%
6	123	Construction Trade Training Unit		1%
6	124	Alphacrucis Limited		0%
6	124	Aromaflex Academy		0%
6	124	Ashton Warner Nanny Academy		0%
6	124	Kyrewood Equestrian Centre Limited		0%
6	124	New Zealand College of Chinese Medicine		0%
6	124	NZ School of Food and Wine Ltd		0%
6	124	Sue's Computer Training Company		0%
6	124	Target Education		0%
6	124	Te Kura Motuhake o Te Ataarangi Inc		0%
6	124	Te Roopu A Iwi o Te Arawa		0%
6	124	The National School of Aesthetics		0%
6	124	Trade Education Limited		0%
6	124	Waikato Institute of Education		0%



This measure shows the proportion of students in a given year that complete a qualification or re-enrol at the same tertiary

education organisation in the following year.						
	Median:	75%				
ATC New Zealand		73%				
Vet Nurse plus Limited		72%				
EastBay Rural Education Activities Inc.		72%				
Martin-Hautus		72%				
Avonmore Tertiary Institute		72%				
New Zealand School of Education Limited		72%				
Design and Arts College of NZ Ltd		71%				
Fairview Educational Services Limited		71%				
Solomon Group		71%				
Hair to Train		70%				
New Zealand Management Academies		70%				
Onsite Education		70%				
SAE Institute		69%				
The Learning Connexion Limited		69%				
Workforce Development Limited		69%				
Aperfield Montessori Trust		69%				
North Shore International Academy (NSIA)		69%				
Queens Academic Group Limited		68%				
Cornerstone Education		68%				
Nelson Technical Institute Ltd		68%				
Hungry Creek Art and Crafts School		68%				
Waikato Institute of Education		68%				
New Zealand Welding School		68%				
Safety N Action Limited		67%				
	ATC New Zealand Vet Nurse plus Limited EastBay Rural Education Activities Inc. Martin-Hautus Avonmore Tertiary Institute New Zealand School of Education Limited Design and Arts College of NZ Ltd Fairview Educational Services Limited Solomon Group Hair to Train New Zealand Management Academies Onsite Education SAE Institute The Learning Connexion Limited Workforce Development Limited Aperfield Montessori Trust North Shore International Academy (NSIA) Queens Academic Group Limited Cornerstone Education Nelson Technical Institute Ltd Hungry Creek Art and Crafts School Waikato Institute of Education New Zealand Welding School	Median: ATC New Zealand Vet Nurse plus Limited EastBay Rural Education Activities Inc. Martin-Hautus Avonmore Tertiary Institute New Zealand School of Education Limited Design and Arts College of NZ Ltd Fairview Educational Services Limited Solomon Group Hair to Train New Zealand Management Academies Onsite Education SAE Institute The Learning Connexion Limited Workforce Development Limited Aperfield Montessori Trust North Shore International Academy (NSIA) Queens Academic Group Limited Cornerstone Education Nelson Technical Institute Ltd Hungry Creek Art and Crafts School Waikato Institute of Education New Zealand Welding School				

Disclaimer: The results in this report are generated from data submitted by Tertiary Education Organisations. While efforts have been made to verify the information, the Tertiary Education Commission does not attest to the accuracy or completeness of the results.

Report Name: TEC-008603-2014-G001-Educational Performance Indicators-20150622 closed SAC.pdf Date Effective: 22 June, 2015 Page Title: Educational Performance & Contextual Information Date/Time Created: 17/07/2015 - 16:06





The Hairdressing Academy & Col of **Beauty**

Organisation Type: Private Training Establishment

Year: 2014 Fund: Student Achievement Component



This measure shows the proportion of courses in a given year that are successfully completed.



This measure shows the proportion of students in a given year who complete a qualification.

			050/				0.407
		Median:	85%			Median:	81%
145	DAS International Academy		78%	145	Aperfield Montessori Trust		64%
146	National College of Security Personnel		78%	146	Ag Challenge Limited		63%
147	Naturopathic College of New Zealand		78%	147	Royal Business College Limited		63%
148	Lotus Holistic Centre		77%	148	Media Design School Limited		63%
149	Cornerstone Education		77%	149	EastBay Rural Education Activities Inc.		61%
150	Trade Education Limited		77%	150	Pacific Training Institute (PTI)		61%
151	Target Education		77%	151	Naturopathic College of New Zealand		60%
152	Whitireia New Zealand Limited		77%	152	DAS International Academy		60%
153	Alphacrucis International College		77%	153	Whitireia New Zealand Limited		59%
154	G & H Training		76%	154	Bay of Plenty College of Homeopathy Ltd		59%
155	Avonmore Tertiary Institute		76%	155	Te Wananga Whare Tapere O Takitimu		58%
156	Hair to Train		76%	156	NZ College of Early Childhood Education		57%
157	Te Kohanga Reo National Trust Board		76%	157	Lotus Holistic Centre		56%
158	BEST Pacific Institute of Education Ltd		76%	158	Patricks School of Hairdressing Limited		55%
159	Elite Int School Of Beauty Therapy		75%	159	SENZ Training and Employment Centre		55%
160	New Zealand Welding School		75%	160	Te Kura Motuhake o Te Ataarangi Inc		55%
161	Elliott Hairdressing Training Centre Ltd		75%	160	Te Roopu A Iwi o Te Arawa		55%
162	ACG Yoobee School of Design.		75%	162	Future Skills Academy Limited		54%
163	ІТТІ		75%	163	New Zealand Training Centre		53%
164	The Hairdressing College		75%	164	VETEL		50%
165	Excel Ministries - Performing Arts		74%	165	National College of Security Personnel		50%
166	Literacy Aotearoa		74%	166	Quantum Education Group ES Ltd		50%
167	Waikato School of Hairdressing Limited		73%	167	Success Maker Education Centre		48%
168	The Professional Bar & Restaurant School		73%	168	Alphacrucis International College		47%



This measure shows the proportion of students in a given year who progress to study at a higher level after completing a qualification at levels 1 - 4.



This measure shows the proportion of students in a given year that complete a qualification or re-enrol at the same tertiary education organisation in the following year.

Median: 75% Ag Challenge Limited 67% G & H Training 67% The Hairdressing Academy & Col of Beauty 67% Construction Trade Training Unit 66% 66% Agribusiness Training Limited Wellcare Education Limited Alphacrucis International College 66% Carey Baptist College 66% Raffles College of Design and Commerce 66% VETEL 65% Gestalt Institute of NZ 65% 65% Crown Institute of Studies Future Skills Academy Limited 65% Bay of Plenty College of Homeopathy Ltd 65% Lotus Holistic Centre 64% Ardmore Flying School 63% Te Kohanga Reo National Trust Board 63% Whitireia New Zealand Limited 63% Samala Robinson Academy Ltd 63% Lifeway College SENZ Training and Employment Centre 61% NZ College of Early Childhood Education DAS International Academy 59% Mara Marketing Limited

Disclaimer: The results in this report are generated from data submitted by Tertiary Education Organisations. While efforts have been made to verify the information, the Tertiary Education Commission does not attest to the accuracy or completeness of the results.

Report Name: TEC-008603-2014-G001-Educational Performance Indicators-20150622 closed SAC.pdf Report Version: 2 Page Title: Educational Performance & Contextual Information Asset ID: M0004v02 Date/Time Created: 17/07/2015 - 16:06





The Hairdressing Academy & Col of **Beauty**

Organisation Type: Private Training Establishment Fund: Student Achievement Component Year: 2014



This measure shows the proportion of courses in a given year that are successfully completed.



Completion of **Qualifications**

This measure shows the proportion of students in a given year who complete a qualification.

		Median:	85%			Median:	81%
169	Patricks School of Hairdressing Limited		73%	169	Skills Update Training Institute		47%
170	Corporate Academy Group		72%	170	Air Hawke's Bay Ltd		47%
171	Ag Challenge Limited		72%	171	Safety N Action Limited		45%
172	Auckland Hotel & Chefs Training School		71%	172	ICL Business School		43%
173	Aronui Technical Training Centre		71%	173	Anamata PTE - Whakatane		40%
174	Anamata PTE - Whakatane		70%	174	Literacy Aotearoa		40%
175	Te Roopu A Iwi o Te Arawa		70%	175	Hawk Enterprises Ltd		39%
176	NZ College of Early Childhood Education		69%	176	Construction Trade Training Unit		38%
177	Future Skills Academy Limited		66%	177	Manaakitanga Aotearoa Charitable Trust		34%
178	Hillary Outdoors Education Centres		65%	178	Kyrewood Equestrian Centre Limited		25%
179	Pacific Training Institute (PTI)		64%	179	Hillary Outdoors Education Centres		23%
180	VETEL		61%	180	National Council of YMCAs of New Zealand		21%
181	EastBay Rural Education Activities Inc.		57%	181	Ardmore Flying School		20%
182	SENZ Training and Employment Centre		55%	182	Mara Marketing Limited		14%
183	Manaakitanga Aotearoa Charitable Trust		47%	183	Action Adventure		
184	Te Ata Hou Trust		41%	183	Advanced Training Academy Limited		
185	Mara Marketing Limited		38%	183	Computer Power (NZ) Ltd (Spherion)		
186	National Council of YMCAs of New Zealand		32%	183	KAAT Trust		
187	Computer Power (NZ) Ltd (Spherion)		4%	183	New Zealand Playcentre Federation Inc		
188	Action Adventure		0%	183	Pathways Bible and Mission College		
188	Advanced Training Academy Limited		0%	183	Te Ata Hou Trust		
188	KAAT Trust		0%	183	Trade Education Limited		



This measure shows the proportion of students in a given year who progress to study at a higher level after completing a qualification at levels 1 - 4.



This measure shows the proportion of students in a given year that complete a qualification or re-enrol at the same tertiary education organisation in the following year.

	-		
		Median:	75%
169	Taratahi Agricultural Training Centre		58%
170	HFT Limited		57%
171	Catholic Institute of Aotearoa NZ		57%
172	Te Wananga Whare Tapere O Takitimu		57%
173	Quantum Education Group ES Ltd		55%
174	Elliott Hairdressing Training Centre Ltd		55%
175	Aromaflex Academy		55%
176	Community Colleges New Zealand Ltd		54%
177	The Professional Bar & Restaurant School		54%
178	National College of Security Personnel		52%
179	Trade Education Limited		47%
180	English Teaching College		46%
181	Te Ata Hou Trust		45%
182	Action Adventure		45%
183	KAAT Trust		44%
184	Target Education		43%
185	Naturopathic College of New Zealand		43%
186	National Council of YMCAs of New Zealand		42%
187	Pacific Training Institute (PTI)		40%
188	BEST Pacific Institute of Education Ltd		39%
189	Literacy Aotearoa		39%
190	Success Maker Education Centre		38%
191	Alphacrucis Limited		30%
192	Waikato Aero Club (Inc)		21%

Disclaimer: The results in this report are generated from data submitted by Tertiary Education Organisations. While efforts have been made to verify the information, the Tertiary Education Commission does not attest to the accuracy or completeness of the results.

Report Name: TEC-008603-2014-G001-Educational Performance Indicators-20150622 closed SAC.pdf Report Version: 2 Date Effective: 22 June, 2015 Page Title: Educational Performance & Contextual Information Asset ID: M0004v02 Date/Time Created: 17/07/2015 - 16:06

Cutoff Type: Closed





The Hairdressing Academy & Col of **Beauty**

Median: 85%

Organisation Type: Private Training Establishment

Year: 2014 Fund: Student Achievement Component



that are successfully completed.

This measure shows the proportion of courses in a given year



This measure shows the proportion of students in a given year who complete a qualification.

Median: 81%

Student Progresssion to Hiaher Level Studv

This measure shows the proportion of students in a given year who progress to study at a higher level after completing a qualification at levels 1 - 4.

Students Retained in Study

This measure shows the proportion of students in a given year that complete a qualification or re-enrol at the same tertiary education organisation in the following year.

Median: 75% New Zealand Playcentre Federation Inc 18% Travel Careers & Training Limited 6% 0% AMES Training and Resource Centre Ltd Computer Power (NZ) Ltd (Spherion) 0% 0% Ecumenical Board of Theological Studies Ellipse Institute Mahurangi Technical Institute 0% Metro Training Services (MTS) 0% Plant & Food Research 0% Te Kotahitanga Training The Film School 0% 0% 195 The NZ School of Travel & Tourism

Disclaimer: The results in this report are generated from data submitted by Tertiary Education Organisations. While efforts have been made to verify the information, the Tertiary Education Commission does not attest to the accuracy or completeness of the results.

Report Name: TEC-008603-2014-G001-Educational Performance Indicators-20150622 closed SAC.pdf Report Version: 2 Page Title: Educational Performance & Contextual Information Asset ID: M0004v02