

#### The Private Training Establishment sector

Year: 2013

Fund: Student Achievement




Level 1-2 76% Level 3-4 82% Level 5-6 82% Level 7-8 87%

This measure shows the proportion of courses in a given year that are successfully completed.

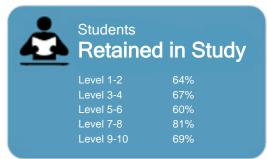


This measure shows the proportion of students in a given year who complete a qualification.

Level 9-10



This measure shows the proportion of students in a given year who progress to study at a higher level after completing a qualification at levels 1 - 4.



This measure shows the proportion of students in a given year that complete a qualification or re-enrol at the same tertiary education organisation in the following year.

### About the Private Training Establishment sector Government expectations of the Private Training Establishment sector

In 2013 the TEC funded 198 Private Training Establishments (PTEs) through its Student Achievement Component fund...

.The size and characteristics of PTEs vary. Smaller specialised PTEs may offer a single qualification for fewer than 20 equivalent full-time students (EFTS). The largest PTEs may offer a range of qualifications to over a thousand EFTS. For these reasons comparing PTEs may be difficult.

The government expects PTEs to:

44%

- Work with employers to ensure provision meets employment and industry needs.
- Get at-risk young people into a career or further education
- Enable Maori and Pasifika learners to progress from foundation level education to higher levels of learning
- Improve adult literacy and numeracy

#### **Tertiary Education Strategy**

The Tertiary Education Strategy (TES) sets high expectations for TEO performance and prioritises an outcomes focus especially for industry, Maori and Pasifika learners and at risk young people.

#### Context

Number of students in total: 48,070

Number of equivalent full- time student places: 27,889

| Student ethnicity* |     | Level of study |     |
|--------------------|-----|----------------|-----|
| European           | 53% | Level 1-2      | 6%  |
| Maori              | 29% | Level 3-4      | 47% |
| Pacific            | 18% | Level 5-6      | 30% |
| Asian              | 9%  | Level 7-8      | 16% |
| Other              | 4%  | Level 9-10     | 0%  |

\*Total may exceed 100% as some students identify with more than one ethnicity.

Disclaimer: The results in this report are generated from data submitted by Tertiary Education Organisations. While efforts have been made to verify the information, the Tertiary Education Commission does not attest to the accuracy or completeness of the results.

Report Version: 1
Asset ID: M0001v01





### **North Shore Language School**

Organisation Type: **Private Training Establishment**Year: **2013** Fund: **Student Achievement Component** 



This measure shows the proportion of courses in a given year that are successfully completed.


36



This measure shows the proportion of students in a given year who complete a qualification.



This measure shows the proportion of students in a given year who progress to study at a higher level after completing a qualification at levels 1 - 4.



This measure shows the proportion of students in a given year that complete a qualification or re-enrol at the same tertiary education organisation in the following year.

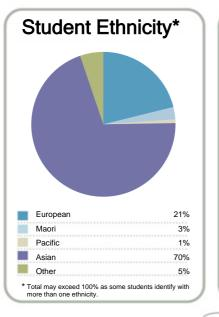
## Context

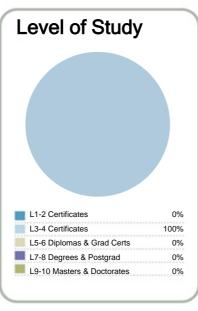
EFTS\*:

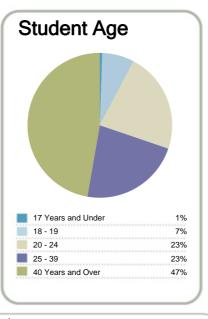
Students: 100

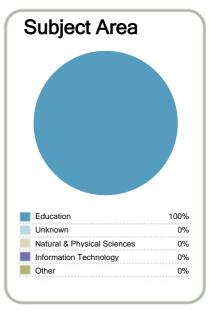
Further information about student characteristics may be available on the organisation's website.

\* Number of equivalent full time students.











http://www.ceainz.com

Disclaimer: The results in this report are generated from data submitted by Tertiary Education Organisations. While efforts have been made to verify the information, the Tertiary Education Commission does not attest to the accuracy or completeness of the results.

Report Name: TEC-007608-2013-G001-Educational Performance Indicators-20140623 closed SAC.pdf

Report Version: 2

Asset ID: M0002v02

#### The Performance of Tertiary Education Organisations www.tec.govt.nz





#### **North Shore Language School**

Organisation Type: Private Training Establishment Year: 2013 Fund: Student Achievement Component



This measure shows the proportion of courses in a given year that are successfully completed.



#### Completion of Qualifications

This measure shows the proportion of students in a given year who complete a qualification.



#### Student Progresssion to Higher Level Study

This measure shows the proportion of students in a given year who progress to study at a higher level after completing a qualification at levels 1 - 4.



This measure shows the proportion of students in a given year that complete a qualification or re-enrol at the same tertiary education organisation in the following year.

|    |  |             |   |  |         |      | qu |
|----|--|-------------|---|--|---------|------|----|
|    | N  | Median: 85% |   |  | Median: | 80%  |    |
| 1  | Helicopter Flight Training Limited       | 100%        | 1 | Agribusiness Training Limited            |         | 100% |    |
| 1  | Manaakitanga Aotearoa Charitable Trust   | 100%        | 1 | Air Hawke's Bay Ltd                      |         | 100% |    |
| 1  | New Zealand School of Radio Limited      | 100%        | 1 | AIS St Helens                            |         | 100% |    |
| 1  | New Zealand Training Centre              | 100%        | 1 | Alphacrucis Limited                      |         | 100% |    |
| 1  | Palmerston North School of Design Ltd    | 100%        | 1 | AMS Group Training                       |         | 100% |    |
| 1  | Pathways Bible and Mission College       | 100%        | 1 | College of Law NZ                        |         | 100% |    |
| 1  | Rapu Ki Rua Institute                    | 100%        | 1 | Eastwest Coll of Intercultural Studies   |         | 100% |    |
| 1  | Royal Business College Limited           | 100%        | 1 | EDENZ Colleges Ltd                       |         | 100% |    |
| 1  | Safety N Action Limited                  | 100%        | 1 | EnterpriseMIT                            |         | 100% |    |
| 1  | Safety 'n Action Limited                 | 100%        | 1 | ICL Business School                      |         | 100% | 1  |
| 1  | Taranaki Educare                         | 100%        | 1 | Institute of Professional Legal Studies  |         | 100% | 1  |
| 1  | Te Ata Hou Trust                         | 100%        | 1 | Kyrewood Equestrian Centre Limited       |         | 100% | 1  |
| 13 | Eastwest Coll of Intercultural Studies   | 99%         | 1 | Nelson Aviation College                  |         | 100% | 1  |
| 14 | Techtorium NZ Institute of IT Ltd        | 99%         | 1 | New Zealand College of Chiropractic      |         | 100% | 1  |
| 15 | NZ School of Outdoor Studies Limited     | 99%         | 1 | New Zealand Management Academies         |         | 100% | 1  |
| 16 | Literacy Aotearoa                        | 99%         | 1 | New Zealand School of Radio Limited      |         | 100% | 1  |
| 17 | New Zealand College of Chiropractic      | 98%         | 1 | New Zealand Tertiary College Limited     |         | 100% | 1  |
| 18 | College of Law NZ                        | 97%         | 1 | New Zealand Training Centre              |         | 100% | 1  |
| 19 | Alpha Training Centre                    | 97%         | 1 | North Shore International Academy (NSIA) |         | 100% | 1  |
| 20 | NZ Inst of Electrolysis & Beauty Therapy | 96%         | 1 | North Shore Language School              |         | 100% | 2  |
| 21 | The College of Future Learning NZ Ltd    | 96%         | 1 | NZ College of Massage                    |         | 100% | 2  |
| 22 | South Pacific Bible College              | 95%         | 1 | NZ School of Acupuncture & TCM           |         | 100% | 2  |
| 23 | Peter Minturn (NZ) Goldsmith School      | 95%         | 1 | Pacific Int Hotel Management School Ltd  |         | 100% | 2  |
| 24 | Nelson Aviation College                  | 95%         | 1 | Palmerston North School of Design Ltd    |         | 100% | 2  |

| 1  | Laidlaw College Incorporated            | 95% |  |
|----|---|-----|--|
| 2  | Manaakitanga Aotearoa Charitable Trust  | 90% |  |
| 3  | Whitecliffe College of Arts and Design  | 88% |  |
| 4  | Peter Minturn (NZ) Goldsmith School     | 83% |  |
| 5  | ACG Yoobee School of Design.            | 81% |  |
| 6  | NZ School of Outdoor Studies Limited    | 80% |  |
| 7  | Hungry Creek Art and Crafts School      | 67% |  |
| 8  | Patricks School of Hairdressing Limited | 65% |  |
| 9  | The Sir Edmund Hillary Outdoor Pursuits | 64% |  |
| 10 | Alphacrucis Limited                     | 63% |  |
| 11 | New Zealand Management Academies        | 58% |  |
| 12 | New Zealand Career College Ltd          | 57% |  |
| 13 | The Learning Connexion Limited          | 55% |  |
| 14 | Faith Bible College                     | 50% |  |
| 14 | Lotus Holistic Centre                   | 50% |  |
| 14 | Te Ata Hou Trust                        | 50% |  |
| 17 | Te Wananga Takiura                      | 49% |  |
| 18 | Martin-Hautus                           | 47% |  |
| 19 | Design and Arts College of NZ Ltd       | 45% |  |
| 20 | International Travel College of NZ      | 44% |  |
| 21 | Servilles Academy Limited               | 43% |  |
| 22 | Excel Ministries - Performing Arts      | 42% |  |
| 23 | Alphacrucis International College       | 41% |  |
| 24 | The Hairdressing College                | 41% |  |

Median: 77% 1 Evolution School of Holistic Therapies 100% KAAT Trust 100% 1 Manaakitanga Aotearoa Charitable Trust 100% 1 Nelson Aviation College 100% Skills 4 Work Incorporated 100% 1 Southern Wings Limited 100% 1 Trinity Methodist Theological College 100% 8 College of Law NZ 98% New Zealand College of Chiropractic 98% NZ School of Outdoor Studies Limited 97% Techtorium NZ Institute of IT Ltd 12 HLC 96% Institute of Professional Legal Studies 96% 14 Air Hawke's Bay Ltd 96% Toi Whakaari: NZ Drama School 95% International Aviation Academy of NZ Ltd 94% 17 Mr Barber Training Centre 93% EDENZ Colleges Ltd 93% Eastwest Coll of Intercultural Studies 93% Sir George Seymour College 93% Travel Careers & Training Limited 93% Kyrewood Equestrian Centre Limited 92% South Seas Film & Television School Ltd 91% 24 Academy of Diving Trust 91%

Disclaimer: The results in this report are generated from data submitted by Tertiary Education Organisations. While efforts have been made to verify the information, the Tertiary Education Commission does not attest to the accuracy or completeness of the results.

Cutoff Type: Closed Date Effective: 23 June, 2014 Page Title: Educational Performance & Contextual Information Date/Time Created: 20/07/2014 - 10:17

Asset ID: M0004v02





### **North Shore Language School**

Organisation Type: **Private Training Establishment**Year: **2013** Fund: **Student Achievement Component** 



This measure shows the proportion of courses in a given year that are successfully completed.



### Completion of **Qualifications**

This measure shows the proportion of students in a given year who complete a qualification.



This measure shows the proportion of students in a given year who progress to study at a higher level after completing a qualification at levels 1 - 4.



This measure shows the proportion of students in a given year that complete a qualification or re-enrol at the same tertiary education organisation in the following year.

|    |  | Median: | 85% |    |  | Median: | 80%  |
|----|--|---------|-----|----|--|---------|------|
| 25 | Institute of Professional Legal Studies  |         | 95% | 1  | Pathways Bible and Mission College       |         | 100% |
| 26 | Patricks School of Hairdressing Limited  |         | 95% | 1  | Quantum Education Group QT Limited       |         | 100% |
| 27 | Quantum Education Group Limited          |         | 95% | 1  | Raffles College of Design and Commerce   |         | 100% |
| 28 | Quantum Education Group QT Limited       |         | 95% | 1  | Rangi Ruru Early Childhood College       |         | 100% |
| 29 | North Shore International Academy (NSIA) |         | 94% | 1  | Rapu Ki Rua Institute                    |         | 100% |
| 30 | School of Business Ltd                   |         | 94% | 1  | Safety 'n Action Limited                 |         | 100% |
| 31 | Toi Whakaari: NZ Drama School            |         | 94% | 1  | South Pacific Bible College              |         | 100% |
| 32 | Rangi Ruru Early Childhood College       |         | 94% | 1  | South Pacific College of Natural Medicin |         | 100% |
| 33 | North Shore Language School              |         | 94% | 1  | Te Tari Puna Ora O Aotearoa/NZ Childcare |         | 100% |
| 34 | Tectra Limited                           |         | 94% | 1  | The College of Future Learning NZ Ltd    |         | 100% |
| 35 | Ardmore Flying School                    |         | 94% | 1  | The Cut Above Academy Limited            |         | 100% |
| 36 | Quantum Education Group ES Ltd           |         | 94% | 1  | Tipu Ora                                 |         | 100% |
| 37 | Pacific Int Hotel Management School Ltd  |         | 94% | 1  | Training For You Limited                 |         | 100% |
| 38 | CTC Aviation Training (NZ) Limited       |         | 93% | 1  | Trinity Methodist Theological College    |         | 100% |
| 39 | EnterpriseMIT                            |         | 93% | 1  | Waikato Aero Club (Inc)                  |         | 100% |
| 40 | Martin-Hautus                            |         | 93% | 1  | Whitecliffe College of Arts and Design   |         | 100% |
| 41 | Auckland City Training School            |         | 93% | 41 | NZ School of Outdoor Studies Limited     |         | 99%  |
| 42 | Mr Barber Training Centre                |         | 93% | 42 | Blueprint for Learning                   |         | 99%  |
| 43 | New Zealand College of Chinese Medicine  |         | 93% | 43 | Skills 4 Work Incorporated               |         | 99%  |
| 44 | Sir George Seymour College               |         | 93% | 44 | Good Shepherd College - Te Hepara Pai    |         | 97%  |
| 45 | Harrington\Vaughan Academy of Hairdress  |         | 92% | 45 | Sir George Seymour College               |         | 97%  |
| 46 | CPS Training                             |         | 92% | 46 | Toi Whakaari: NZ Drama School            |         | 96%  |
| 47 | Whitecliffe College of Arts and Design   |         | 92% | 47 | NZ Inst of Electrolysis & Beauty Therapy |         | 96%  |
| 48 | South Seas Film & Television School Ltd  |         | 92% | 48 | Patricks School of Hairdressing Limited  |         | 96%  |

|    |   | Median: | 23% |    |         |
|----|---|---------|-----|----|---------|
| 25 | Advanced Training Academy Limited       |         | 40% | 25 | Bluepr  |
| 25 | AIS St Helens                           |         | 40% | 26 | The Ha  |
| 25 | Computer Power (NZ) Ltd (Spherion)      |         | 40% | 27 | NZ Ins  |
| 25 | Palmerston North School of Design Ltd   |         | 40% | 28 | Schoo   |
| 25 | Te Kura Motuhake o Te Ataarangi Inc     |         | 40% | 29 | Ministr |
| 30 | Academy Group (NZ) Limited              |         | 40% | 30 | The Si  |
| 31 | ІТТІ                                    |         | 39% | 31 | Harring |
| 32 | New Zealand Welding School              |         | 38% | 31 | New Z   |
| 33 | Naturopathic College of New Zealand     |         | 37% | 33 | Te Tar  |
| 34 | Sir George Seymour College              |         | 37% | 34 | Taruna  |
| 35 | Advance Training Centres                |         | 36% | 35 | Queen   |
| 35 | Praxis                                  |         | 36% | 36 | Waika   |
| 37 | Travel Careers & Training Limited       |         | 36% | 37 | Anima   |
| 38 | The College of Future Learning NZ Ltd   |         | 35% | 38 | AMES    |
| 39 | Lifeway College                         |         | 34% | 39 | Alpha   |
| 40 | Workforce Development Limited           |         | 34% | 40 | ITTI    |
| 41 | BEST Pacific Institute of Education Ltd |         | 34% | 41 | Pathwa  |
| 42 | English Teaching College                |         | 33% | 42 | Peter I |
| 42 | Raffles College of Design and Commerce  |         | 33% | 43 | New Z   |
| 44 | Avonmore Tertiary Institute             |         | 32% | 44 | Rangi   |
| 45 | Ministry Training College Of Nz         |         | 32% | 45 | Quanti  |
| 46 | Agriculture New Zealand                 |         | 31% | 46 | South   |
| 47 | Turanga Ararau                          |         | 31% | 47 | South   |
| 48 | Evolution School of Holistic Therapies  |         | 31% | 48 | Praxis  |

Median: 77% orint for Learning 91% Hairdressing College 91% 91% nst of Electrolysis & Beauty Therapy ool of Business Ltd 90% stry Training College Of Nz 90% Sir Edmund Hillary Outdoor Pursuits ington\Vaughan Academy of Hairdress 89% Zealand School of Radio Limited 89% ari Puna Ora O Aotearoa/NZ Childcare 89% na College 89% enstown Resort College 89% ato School of Hairdressing Limited 88% nation College New Zealand Limited 88% S Training and Resource Centre Ltd 88% a Training Centre 88% 87% ways Bible and Mission College Minturn (NZ) Goldsmith School 86% Zealand Tertiary College Limited 86% ai Ruru Early Childhood College ntum Education Group QT Limited 86% h Pacific Bible College h Pacific College of Natural Medicin 86%

Disclaimer: The results in this report are generated from data submitted by Tertiary Education Organisations. While efforts have been made to verify the information, the Tertiary Education Commission does not attest to the accuracy or completeness of the results.





#### **North Shore Language School**

Organisation Type: **Private Training Establishment**Year: **2013** Fund: **Student Achievement Component** 



This measure shows the proportion of courses in a given year that are successfully completed.



## Completion of **Qualifications**

This measure shows the proportion of students in a given year who complete a qualification.



This measure shows the proportion of students in a given year who progress to study at a higher level after completing a qualification at levels 1 - 4.



This measure shows the proportion of students in a given year that complete a qualification or re-enrol at the same tertiary education organisation in the following year.

85%

85%

84% 84%

84% 83% 83%

83% 83%

82% 82%

|    | ,  |        |      |   |         |     | quali | fication at levels 1 - 4.                |         |     | edu | cation organisation in the following year. | •       | •  |
|----|--|--------|------|---|---------|-----|-------|--|---------|-----|-----|--|---------|----|
|    | Media                                    | n: 85% | 6    | ı                                       | Median: | 80% |       |  | Median: | 23% |     |  | Median: | 77 |
| 49 | New Zealand Inst of Fashion Tech Ltd     | 92%    | 6 49 | Anamata PTE - Whakatane                 |         | 95% | 49    | Harrington\Vaughan Academy of Hairdress  |         | 30% | 49  | Porse ECE Training (NZ) Limited            |         | 85 |
| 50 | Land Based Training Limited              | 92%    | 6 50 | The Learning Connexion Limited          |         | 95% | 50    | Academy of Diving Trust                  |         | 30% | 50  | Te Wananga Takiura                         |         | 85 |
| 51 | Blueprint for Learning                   | 91%    | 6 51 | Alpha Training Centre                   |         | 94% | 51    | New Zealand School of Education Limited  |         | 30% | 51  | Solomon Group                              |         | 85 |
| 52 | Good Shepherd College - Te Hepara Pai    | 91%    | 6 52 | Wellpark College                        |         | 93% | 52    | Tipu Ora                                 |         | 29% | 51  | Vineyard College                           |         | 85 |
| 53 | People Potential Limited                 | 91%    | 6 53 | ATC New Zealand                         |         | 93% | 53    | The Hairdressing Academy & Col of Beauty |         | 29% | 53  | International Pacific College NZ           |         | 85 |
| 54 | Kyrewood Equestrian Centre Limited       | 91%    | 6 54 | Mr Barber Training Centre               |         | 92% | 54    | Auckland City Training School            |         | 28% | 54  | The Cut Above Academy Limited              |         | 84 |
| 55 | Air Hawke's Bay Ltd                      | 91%    | 6 55 | Manaakitanga Aotearoa Charitable Trust  |         | 91% | 54    | New Zealand Inst of Fashion Tech Ltd     |         | 28% | 55  | Ashton Warner Nanny Academy                |         | 84 |
| 56 | New Zealand Tertiary College Limited     | 90%    | 6 56 | Porse ECE Training (NZ) Limited         |         | 91% | 56    | Action Adventure                         |         | 28% | 56  | Good Shepherd College - Te Hepara Pai      |         | 84 |
| 57 | Te Kura Motuhake o Te Ataarangi Inc      | 90%    | 6 57 | Land Based Training Limited             |         | 91% | 57    | Mara Marketing Limited                   |         | 28% | 57  | Mahurangi Technical Institute              |         | 84 |
| 58 | Academy of Diving Trust                  | 90%    | 6 58 | Te Ata Hou Trust                        |         | 91% | 58    | EastBay Rural Education Activities Inc.  |         | 27% | 58  | Tipu Ora                                   |         | 84 |
| 59 | Aperfield Montessori Trust               | 90%    | 6 59 | Ashton Warner Nanny Academy             |         | 91% | 59    | New Zealand Institute of Sport           |         | 27% | 59  | New Zealand Inst of Fashion Tech Ltd       |         | 83 |
| 60 | Animation College New Zealand Limited    | 89%    | 60   | Harrington\Vaughan Academy of Hairdress |         | 91% | 60    | DAS International Academy                |         | 27% | 60  | Servilles Academy Limited                  |         | 83 |
| 61 | New Zealand Management Academies         | 89%    | 6 61 | Peter Minturn (NZ) Goldsmith School     |         | 90% | 61    | The Cut Above Academy Limited            |         | 27% | 61  | Hair to Train                              |         | 83 |
| 62 | Faith Bible College                      | 89%    | 62   | Auckland City Training School           |         | 90% | 62    | Quantum Education Group ES Ltd           |         | 27% | 62  | NZ Graduate School of Education Limited    |         | 83 |
| 63 | South Pacific College of Natural Medicin | 89%    | 6 63 | NZ College of Early Childhood Education |         | 90% | 63    | Training For You Limited                 |         | 26% | 63  | ACG Yoobee School of Design.               |         | 83 |
| 64 | NZ School of Food and Wine Ltd           | 89%    | 64   | Community Colleges New Zealand Ltd      |         | 90% | 64    | NZ Institute of Education 2007 Limited   |         | 26% | 64  | Safety 'n Action Limited                   |         | 83 |
| 65 | Southern Wings Limited                   | 89%    | 65   | Advanced Training Academy Limited       |         | 88% | 65    | Onsite Education                         |         | 25% | 65  | Palmerston North School of Design Ltd      |         | 83 |
| 66 | New Zealand Career College Ltd           | 89%    | 66   | People Potential Limited                |         | 88% | 66    | Anamata PTE - Whakatane                  |         | 25% | 66  | International College of Camille           |         | 82 |
| 67 | Academy Group (NZ) Limited               | 89%    | 6 67 | International College of Camille        |         | 88% | 67    | Adventure Education                      |         | 24% | 67  | AIS St Helens                              |         | 82 |
| 68 | EDENZ Colleges Ltd                       | 89%    | 68   | Academy Group (NZ) Limited              |         | 88% | 68    | NZ College of Massage                    |         | 24% | 68  | Whitecliffe College of Arts and Design     |         | 82 |
| 69 | Vineyard College                         | 89%    | 69   | School of Business Ltd                  |         | 87% | 69    | The Professional Bar & Restaurant School |         | 24% | 69  | Media Design School Limited                |         | 82 |
| 70 | International Aviation Academy of NZ Ltd | 89%    | 6 70 | Carey Baptist College                   |         | 87% | 70    | Corporate Academy Group                  |         | 23% | 70  | People Potential Limited                   |         | 82 |
| 71 | Evolution School of Holistic Therapies   | 89%    | 6 71 | Vineyard College                        |         | 87% | 71    | ATC New Zealand                          |         | 23% | 71  | New Zealand Career College Ltd             |         | 82 |
| 72 | Action Adventure                         | 89%    | 6 72 | Waikato Institute for Leisure and Sport |         | 87% | 72    | People Potential Limited                 |         | 23% | 72  | AMS Group Training                         |         | 82 |
|    |  |        |      |   |         |     |       |  |         |     |     |  |         |    |

Disclaimer: The results in this report are generated from data submitted by Tertiary Education Organisations. While efforts have been made to verify the information, the Tertiary Education Commission does not attest to the accuracy or completeness of the results.





#### **North Shore Language School**

Organisation Type: **Private Training Establishment**Year: **2013** Fund: **Student Achievement Component** 



This measure shows the proportion of courses in a given year that are successfully completed.



## Completion of **Qualifications**

This measure shows the proportion of students in a given year who complete a qualification.



This measure shows the proportion of students in a given year who progress to study at a higher level after completing a qualification at levels 1 - 4.



This measure shows the proportion of students in a given year that complete a qualification or re-enrol at the same tertiary education organisation in the following year.

|    |  |       |    |   |         |     | quali | fication at levels 1 -   |
|----|--|-------|----|---|---------|-----|-------|--------------------------|
|    | Median                                   | : 85% |    |   | Median: | 80% |       |                          |
| 73 | Crown Institute of Studies               | 89%   | 73 | Excel Ministries - Performing Arts      |         | 86% | 73    | Auckland Hotel & Che     |
| 74 | Ashton Warner Nanny Academy              | 89%   | 74 | NZ School of Food and Wine Ltd          |         | 86% | 73    | MSL Training Ltd         |
| 75 | Bethlehem Institute Limited              | 88%   | 75 | International Travel College of NZ      |         | 86% | 73    | New Zealand College      |
| 76 | Tipu Ora                                 | 88%   | 76 | Academy of Diving Trust                 |         | 86% | 73    | Te Roopu A Iwi o Te A    |
| 77 | Queens Academic Group Limited            | 88%   | 77 | Te Wananga Takiura                      |         | 86% | 73    | Wellington Nannies Co    |
| 78 | The Cut Above Academy Limited            | 88%   | 78 | New Zealand Career College Ltd          |         | 86% | 78    | Quantum Education G      |
| 79 | Te Wananga Takiura                       | 88%   | 79 | Corporate Academy Group                 |         | 86% | 79    | Hair to Train            |
| 80 | Te Tari Puna Ora O Aotearoa/NZ Childcare | 88%   | 80 | Taruna College                          |         | 86% | 80    | Ashton Warner Nanny      |
| 81 | Sue's Computer Training Company          | 87%   | 81 | Quantum Education Group ES Ltd          |         | 85% | 81    | Learning Post Ltd        |
| 82 | Praxis                                   | 87%   | 82 | Aronui Technical Training Centre        |         | 85% | 82    | Netcor Campus (NZ E      |
| 83 | International College of Camille         | 87%   | 83 | South Seas Film & Television School Ltd |         | 85% | 83    | PEI                      |
| 84 | Laidlaw College Incorporated             | 87%   | 84 | Animation College New Zealand Limited   |         | 85% | 84    | Elliott Hairdressing Tra |
| 85 | Waikato School of Hairdressing Limited   | 87%   | 85 | Ministry Training College Of Nz         |         | 85% | 85    | Quantum Education G      |
| 86 | New Zealand Skydiving School Ltd         | 86%   | 86 | ACG Yoobee School of Design.            |         | 83% | 86    | Metro Training Service   |
| 87 | New Zealand Institute of Sport           | 86%   | 87 | Faith Bible College                     |         | 83% | 87    | North Shore Language     |
| 88 | Raffles College of Design and Commerce   | 86%   | 88 | Sue's Computer Training Company         |         | 83% | 88    | Waikato School of Hai    |
| 89 | Waikato Institute for Leisure and Sport  | 86%   | 89 | The Hairdressing College                |         | 83% | 89    | Rapu Ki Rua Institute    |
| 90 | Air New Zealand Aviation Institute       | 86%   | 90 | Waikato School of Hairdressing Limited  |         | 83% | 90    | EDENZ Colleges Ltd       |
| 91 | Carey Baptist College                    | 86%   | 91 | EastBay Rural Education Activities Inc. |         | 81% | 91    | Te Kohanga Reo Natio     |
| 92 | Advanced Training Academy Limited        | 86%   | 92 | New Zealand Skydiving School Ltd        |         | 81% | 92    | Tectra Limited           |
| 93 | The Sir Edmund Hillary Outdoor Pursuits  | 86%   | 93 | NZ Institute of Education 2007 Limited  |         | 81% | 93    | Taratahi Agricultural T  |
| 94 | International Pacific College NZ         | 86%   | 94 | New Zealand Institute of Sport          |         | 81% | 94    | Vineyard College         |
| 95 | HLC                                      | 86%   | 95 | Praxis                                  |         | 80% | 95    | Waikato Institute for L  |
| 96 | Trinity Methodist Theological College    | 86%   | 96 | G & H Training                          |         | 80% | 96    | Aromaflex Academy        |

|    |  | Median: | 23% |  |
|----|--|---------|-----|--|
| 73 | Auckland Hotel & Chefs Training School   |         | 22% |  |
| 73 | MSL Training Ltd                         |         | 22% |  |
| 73 | New Zealand College of Chinese Medicine  |         | 22% |  |
| 73 | Te Roopu A Iwi o Te Arawa                |         | 22% |  |
| 73 | Wellington Nannies College Limited       |         | 22% |  |
| 78 | Quantum Education Group Limited          |         | 22% |  |
| 79 | Hair to Train                            |         | 22% |  |
| 80 | Ashton Warner Nanny Academy              |         | 21% |  |
| 81 | Learning Post Ltd                        |         | 20% |  |
| 82 | Netcor Campus (NZ Education & Tourism)   |         | 19% |  |
| 83 | PEI                                      |         | 19% |  |
| 84 | Elliott Hairdressing Training Centre Ltd |         | 18% |  |
| 85 | Quantum Education Group QT Limited       |         | 18% |  |
| 86 | Metro Training Services (MTS)            |         | 18% |  |
| 87 | North Shore Language School              |         | 18% |  |
| 88 | Waikato School of Hairdressing Limited   |         | 17% |  |
| 89 | Rapu Ki Rua Institute                    |         | 16% |  |
| 90 | EDENZ Colleges Ltd                       |         | 15% |  |
| 91 | Te Kohanga Reo National Trust Board      |         | 15% |  |
| 92 | Tectra Limited                           |         | 15% |  |
| 93 | Taratahi Agricultural Training Centre    |         | 15% |  |
| 94 | Vineyard College                         |         | 14% |  |
| 95 | Waikato Institute for Leisure and Sport  |         | 14% |  |
| 96 | Aromaflex Academy                        |         | 14% |  |
|    |  |         |     |  |

|    |  | Median:  | 77%  |
|----|--|--|--|
| 73 | MSL Training Ltd   |  | 82%  |
| 73 | NZ School of Food and Wine Ltd   |  | 82%  |
| 73 | Te Roopu A Iwi o Te Arawa  |  | 82%  |
| 76 | NZ School of Acupuncture & TCM   |  | 82%  |
| 77 | Construction Trade Training Unit   |  | 82%  |
| 78 | Gestalt Institute of NZ  |  | 82%  |
| 79 | Excel Ministries - Performing Arts   |  | 82%  |
| 80 | Academy Group (NZ) Limited   |  | 82%  |
| 81 | Land Based Training Limited  |  | 81%  |
| 81 | Pacific Int Hotel Management School Ltd  |  | 81%  |
| 83 | Bethlehem Institute Limited  |  | 81%  |
| 83 | Hungry Creek Art and Crafts School   |  | 81%  |
| 85 | Air New Zealand Aviation Institute   |  | 81%  |
| 86 | Wellcare Education Limited   |  | 80%  |
| 87 | Target Education   |  | 80%  |
| 88 | Ag Challenge Limited   |  | 80%  |
| 89 | Wellington Nannies College Limited   |  | 79%  |
| 90 | New Zealand Training Centre  |  | 79%  |
| 91 | Action Adventure   |  | 79%  |
| 92 | The National School of Aesthetics  |  | 79%  |
| 93 | Wellpark College   |  | 78%  |
| 94 | Lifeway College  |  | 78%  |
| 95 | Faith Bible College  |  | 78%  |
| 96 | Anamata PTE - Whakatane  |  | 78%  |
|    | 73<br>76<br>77<br>78<br>79<br>80<br>81<br>83<br>83<br>85<br>86<br>87<br>88<br>89<br>90<br>91<br>92<br>93<br>94<br>95 | 73 NZ School of Food and Wine Ltd 73 Te Roopu A Iwi o Te Arawa 76 NZ School of Acupuncture & TCM 77 Construction Trade Training Unit 78 Gestalt Institute of NZ 79 Excel Ministries - Performing Arts 80 Academy Group (NZ) Limited 81 Land Based Training Limited 81 Pacific Int Hotel Management School Ltd 83 Bethlehem Institute Limited 83 Hungry Creek Art and Crafts School 85 Air New Zealand Aviation Institute 86 Wellcare Education Limited 87 Target Education 88 Ag Challenge Limited 89 Wellington Nannies College Limited 90 New Zealand Training Centre 91 Action Adventure 92 The National School of Aesthetics 93 Wellpark College 94 Lifeway College 95 Faith Bible College | 73 NZ School of Food and Wine Ltd 73 Te Roopu A Iwi o Te Arawa 76 NZ School of Acupuncture & TCM 77 Construction Trade Training Unit 78 Gestalt Institute of NZ 79 Excel Ministries - Performing Arts 80 Academy Group (NZ) Limited 81 Land Based Training Limited 81 Pacific Int Hotel Management School Ltd 83 Bethlehem Institute Limited 84 Hungry Creek Art and Crafts School 85 Air New Zealand Aviation Institute 86 Wellcare Education Limited 87 Target Education 88 Ag Challenge Limited 89 Wellington Nannies College Limited 90 New Zealand Training Centre 91 Action Adventure 92 The National School of Aesthetics 93 Wellpark College 94 Lifeway College 95 Faith Bible College |

Disclaimer: The results in this report are generated from data submitted by Tertiary Education Organisations. While efforts have been made to verify the information, the Tertiary Education Commission does not attest to the accuracy or completeness of the results.





#### **North Shore Language School**

Organisation Type: **Private Training Establishment**Year: **2013** Fund: **Student Achievement Component** 



This measure shows the proportion of courses in a given year that are successfully completed.



## Completion of **Qualifications**

This measure shows the proportion of students in a given year who complete a qualification.



This measure shows the proportion of students in a given year who progress to study at a higher level after completing a qualification at levels 1 - 4.



This measure shows the proportion of students in a given year that complete a qualification or re-enrol at the same tertiary education organisation in the following year.

|     | , ,                                     |         |     |   |         |     | quali | ification at levels 1 - 4.               |         |     | edu | ucation organisation in the following year. | •       |     |
|-----|---|---------|-----|---|---------|-----|-------|--|---------|-----|-----|---|---------|-----|
|     | Media                                   | an: 85% |     |   | Median: | 80% |       |  | Median: | 23% |     |   | Median: | 77% |
| 97  | Catholic Institute of Aotearoa NZ       | 86%     | 97  | Taranaki Educare                        |         | 80% | 97    | Crown Institute of Studies               |         | 13% | 97  | CPS Training                                |         | 78% |
| 98  | AMS Group Training                      | 86%     | 98  | Auckland Hotel & Chefs Training School  |         | 79% | 98    | Whitireia New Zealand Limited            |         | 13% | 98  | North Shore International Academy (NSIA)    |         | 78% |
| 99  | NZ School of Acupuncture & TCM          | 86%     | 99  | New Zealand Welding School              |         | 79% | 99    | Agribusiness Training Limited            |         | 12% | 99  | NZ Institute of Education 2007 Limited      |         | 78% |
| 100 | NZ Institute of Education 2007 Limited  | 86%     | 100 | Air New Zealand Aviation Institute      |         | 79% | 100   | National College of Security Personnel   |         | 11% | 100 | Rapu Ki Rua Institute                       |         | 77% |
| 101 | Airways Training Centre                 | 85%     | 101 | Advance Training Centres                |         | 79% | 101   | School of Business Ltd                   |         | 11% | 101 | Auckland Hotel & Chefs Training School      |         | 77% |
| 102 | The Learning Connexion Limited          | 85%     | 102 | Bethlehem Institute Limited             |         | 79% | 102   | Nelson Technical Institute Ltd           |         | 11% | 102 | Quantum Education Group Limited             |         | 77% |
| 103 | Porse ECE Training (NZ) Limited         | 85%     | 103 | Waikato Institute of Education          |         | 79% | 103   | Samala Robinson Academy Ltd              |         | 10% | 103 | Laidlaw College Incorporated                |         | 77% |
| 104 | Servilles Academy Limited               | 85%     | 104 | MSL Training Ltd                        |         | 79% | 104   | Polyethnic Institute of Studies          |         | 10% | 104 | Polyethnic Institute of Studies             |         | 76% |
| 105 | International Travel College of NZ      | 85%     | 105 | Quantum Education Group Limited         |         | 78% | 104   | Stotts Correspondence Education Ltd      |         | 10% | 105 | New Zealand Institute of Sport              |         | 76% |
| 106 | Taruna College                          | 84%     | 106 | Avonmore Tertiary Institute             |         | 78% | 106   | Air New Zealand Aviation Institute       |         | 10% | 106 | ATC New Zealand                             |         | 76% |
| 107 | Bay of Plenty College of Homeopathy Ltd | 84%     | 107 | Servilles Academy Limited               |         | 78% | 107   | Waikato Institute of Education           |         | 10% | 107 | International Travel College of NZ          |         | 76% |
| 108 | Fairview Educational Services Limited   | 84%     | 108 | NZ Graduate School of Education Limited |         | 77% | 108   | Kyrewood Equestrian Centre Limited       |         | 9%  | 108 | Netcor Campus (NZ Education & Tourism)      |         | 76% |
| 109 | Ag Challenge Limited                    | 84%     | 109 | Agriculture New Zealand                 |         | 77% | 108   | NZ Inst of Electrolysis & Beauty Therapy |         | 9%  | 109 | The College of Future Learning NZ Ltd       |         | 76% |
| 110 | Maata Waka Enterprises                  | 84%     | 110 | Martin-Hautus                           |         | 77% | 108   | Solomon Group                            |         | 9%  | 110 | Tectra Limited                              |         | 76% |
| 111 | MSL Training Ltd                        | 84%     | 111 | SAE Institute                           |         | 76% | 111   | New Zealand School of Radio Limited      |         | 8%  | 111 | New Zealand College of Chinese Medicine     |         | 75% |
| 112 | Wellpark College                        | 83%     | 112 | Adventure Education                     |         | 75% | 112   | Ag Challenge Limited                     |         | 8%  | 112 | New Zealand Management Academies            |         | 75% |
| 113 | The Hairdressing College                | 83%     | 113 | Hungry Creek Art and Crafts School      |         | 75% | 112   | Elite Int School Of Beauty Therapy       |         | 8%  | 113 | Corporate Academy Group                     |         | 75% |
| 114 | Excel Ministries - Performing Arts      | 83%     | 114 | Turanga Ararau                          |         | 75% | 114   | Mahurangi Technical Institute            |         | 8%  | 113 | CTC Aviation Training (NZ) Limited          |         | 75% |
| 115 | New Zealand Playcentre Federation Inc   | 83%     | 115 | Catholic Institute of Aotearoa NZ       |         | 75% | 115   | Land Based Training Limited              |         | 7%  | 113 | Martin-Hautus                               |         | 75% |
| 116 | Queenstown Resort College               | 83%     | 116 | The National School of Aesthetics       |         | 75% | 116   | Trade Education Limited                  |         | 7%  | 113 | Trade Education Limited                     |         | 75% |
| 117 | AIS St Helens                           | 83%     | 117 | KAAT Trust                              |         | 75% | 117   | Aronui Technical Training Centre         |         | 7%  | 117 | Auckland City Training School               |         | 74% |
| 118 | Media Design School Limited             | 82%     | 118 | English Teaching College                |         | 75% | 118   | NZ School of Food and Wine Ltd           |         | 7%  | 118 | Royal Business College Limited              |         | 74% |
| 119 | Hungry Creek Art and Crafts School      | 82%     | 119 | Polyethnic Institute of Studies         |         | 74% | 119   | Community Colleges New Zealand Ltd       |         | 6%  | 119 | Turanga Ararau                              |         | 74% |
| 120 | English Teaching College                | 82%     | 120 | Ag Challenge Limited                    |         | 74% | 120   | Porse ECE Training (NZ) Limited          |         | 6%  | 120 | New Zealand Skydiving School Ltd            |         | 73% |
|     |   |         |     |   |         |     |       |  |         |     |     |   |         |     |

Disclaimer: The results in this report are generated from data submitted by Tertiary Education Organisations. While efforts have been made to verify the information, the Tertiary Education Commission does not attest to the accuracy or completeness of the results.





### **North Shore Language School**

Organisation Type: **Private Training Establishment**Year: **2013** Fund: **Student Achievement Component** 



This measure shows the proportion of courses in a given year that are successfully completed.



## Completion of **Qualifications**

This measure shows the proportion of students in a given year who complete a qualification.



This measure shows the proportion of students in a given year who progress to study at a higher level after completing a qualification at levels 1 - 4.



This measure shows the proportion of students in a given year that complete a qualification or re-enrol at the same tertiary education organisation in the following year.

|     | •                                       | Median: | 85% |     | Median                                   | : 80% |
|-----|---|---------|-----|-----|--|-------|
| 121 | Turanga Ararau                          |         | 82% | 121 | Techtorium NZ Institute of IT Ltd        | 73%   |
| 122 | NZ College of Massage                   |         | 82% | 122 | Literacy Aotearoa                        | 73%   |
| 123 | Aromaflex Academy                       |         | 82% | 123 | Te Roopu A Iwi o Te Arawa                | 73%   |
| 124 | ACG Yoobee School of Design.            |         | 82% | 124 | Taratahi Agricultural Training Centre    | 72%   |
| 125 | Auckland Hotel & Chefs Training School  |         | 82% | 125 | Construction Trade Training Unit         | 72%   |
| 126 | The National School of Aesthetics       |         | 81% | 126 | Workforce Development Limited            | 71%   |
| 127 | Target Education                        |         | 81% | 127 | Fairview Educational Services Limited    | 71%   |
| 128 | Advance Training Centres                |         | 81% | 128 | Premier Hairdressing Academy             | 71%   |
| 129 | Skills 4 Work Incorporated              |         | 81% | 129 | Lotus Holistic Centre                    | 71%   |
| 130 | Corporate Academy Group                 |         | 81% | 130 | Solomon Group                            | 71%   |
| 131 | NZ Graduate School of Education Limited |         | 81% | 131 | Tectra Limited                           | 70%   |
| 132 | Taratahi Agricultural Training Centre   |         | 81% | 132 | The Sir Edmund Hillary Outdoor Pursuits  | 70%   |
| 133 | Solomon Group                           |         | 81% | 133 | Evolution School of Holistic Therapies   | 70%   |
| 134 | Ministry Training College Of Nz         |         | 81% | 134 | Netcor Campus (NZ Education & Tourism)   | 70%   |
| 135 | Nelson Technical Institute Ltd          |         | 81% | 135 | Onsite Education                         | 70%   |
| 136 | Agriculture New Zealand                 |         | 81% | 136 | The Hairdressing Academy & Col of Beauty | 69%   |
| 137 | Design and Arts College of NZ Ltd       |         | 81% | 137 | Design and Arts College of NZ Ltd        | 68%   |
| 138 | NZ College of Early Childhood Education |         | 80% | 138 | Elite Int School Of Beauty Therapy       | 68%   |
| 139 | Waikato Institute of Education          |         | 80% | 139 | New Zealand School of Education Limited  | 68%   |
| 140 | Adventure Education                     |         | 80% | 140 | Hair to Train                            | 67%   |
| 141 | Naturopathic College of New Zealand     |         | 80% | 141 | CPS Training                             | 67%   |
| 142 | New Zealand School of Education Limited |         | 80% | 142 | Ardmore Flying School                    | 66%   |
| 143 | Te Roopu A Iwi o Te Arawa               |         | 80% | 143 | Whitireia New Zealand Limited            | 65%   |
| 144 | Polyethnic Institute of Studies         |         | 80% | 144 | Safety N Action Limited                  | 65%   |

|     | '                                     | viculari. | 23/0 |
|-----|---------------------------------------|-----------|------|
| 121 | Taruna College                        |           | 5%   |
| 122 | Blueprint for Learning                |           | 5%   |
| 123 | Target Education                      |           | 5%   |
| 124 | Premier Hairdressing Academy          |           | 5%   |
| 125 | Safety 'n Action Limited              |           | 5%   |
| 126 | Mr Barber Training Centre             |           | 5%   |
| 127 | Wellcare Education Limited            |           | 4%   |
| 128 | AMS Group Training                    |           | 4%   |
| 129 | International College of Camille      |           | 3%   |
| 130 | Construction Trade Training Unit      |           | 3%   |
| 131 | G & H Training                        |           | 2%   |
| 132 | Alpha Training Centre                 |           | 0%   |
| 132 | Ellipse Institute                     |           | 0%   |
| 132 | Fairview Educational Services Limited |           | 0%   |
| 132 | Framework Solutions Limited           |           | 0%   |
| 132 | HLC                                   |           | 0%   |
| 132 | New Zealand Tertiary College Limited  |           | 0%   |
| 132 | Pacific Training Institute (PTI)      |           | 0%   |
| 132 | Plant & Food Research                 |           | 0%   |
| 132 | Success Maker Education Centre        |           | 0%   |

| eat | ication organisation in the following year. |         |     |
|-----|---|---------|-----|
|     |   | Median: | 77% |
| 121 | Premier Hairdressing Academy                |         | 73% |
| 122 | Quantum Education Group ES Ltd              |         | 73% |
| 123 | Design and Arts College of NZ Ltd           |         | 73% |
| 124 | Aronui Technical Training Centre            |         | 73% |
| 125 | NZ College of Massage                       |         | 72% |
| 126 | Elliott Hairdressing Training Centre Ltd    |         | 72% |
| 127 | Avonmore Tertiary Institute                 |         | 72% |
| 128 | Agriculture New Zealand                     |         | 72% |
| 129 | Bay of Plenty College of Homeopathy Ltd     |         | 71% |
| 129 | Onsite Education                            |         | 71% |
| 129 | Sue's Computer Training Company             |         | 71% |
| 132 | Carey Baptist College                       |         | 71% |
| 133 | Training For You Limited                    |         | 71% |
| 134 | Patricks School of Hairdressing Limited     |         | 71% |
| 134 | Vet Nurse plus Limited                      |         | 71% |
| 136 | New Zealand Welding School                  |         | 71% |
| 137 | Waikato Institute for Leisure and Sport     |         | 71% |
| 138 | Samala Robinson Academy Ltd                 |         | 71% |
| 139 | Raffles College of Design and Commerce      |         | 71% |
| 140 | G & H Training                              |         | 71% |
| 141 | Whitireia New Zealand Limited               |         | 70% |
| 142 | SAE Institute                               |         | 69% |
| 143 | The Learning Connexion Limited              |         | 68% |
| 144 | Advanced Training Academy Limited           |         | 68% |
|     |   |         |     |

Disclaimer: The results in this report are generated from data submitted by Tertiary Education Organisations. While efforts have been made to verify the information, the Tertiary Education Commission does not attest to the accuracy or completeness of the results.

Report Name: TEC-007608-2013-G001-Educational\_Performance\_Indicators-20140623\_closed\_SAC.pdf
Report Version: 2
Asset ID: M0004v02





### **North Shore Language School**

Median:

Organisation Type: **Private Training Establishment**Year: **2013** Fund: **Student Achievement Component** 



This measure shows the proportion of courses in a given year that are successfully completed.

145 Elite Int School Of Beauty Therapy
146 New Zealand Welding School
147 Onsite Education

150 East Auckland Performing Arts Limited

National College of Security Personnel

Netcor Campus (NZ Education & Tourism)

152 Aronui Technical Training Centre
 153 Lotus Holistic Centre
 154 Samala Robinson Academy Ltd

159 Anamata PTE - Whakatane

163 Avonmore Tertiary Institute
164 Workforce Development Limited
165 DAS International Academy
166 Gestalt Institute of NZ
167 Alphacrucis International College
168 Vet Nurse plus Limited

149 ATC New Zealand

151 SAE Institute

155 Lifeway College156 G & H Training157 Training For You Limited

162 Hair to Train

The Hairdressing Academy & Col of Beauty



### Completion of **Qualifications**

This measure shows the proportion of students in a given year who complete a qualification.

| 0.50/ |     |  |         | 000/ |
|-------|-----|--|---------|------|
| 85%   |     |  | Median: | 80%  |
| 80%   | 145 | DAS International Academy                |         | 65%  |
| 80%   | 146 | Gestalt Institute of NZ                  |         | 65%  |
| 79%   | 147 | SENZ Training and Employment Centre      |         | 65%  |
| 79%   | 148 | International Pacific College NZ         |         | 65%  |
| 79%   | 149 | Vet Nurse plus Limited                   |         | 65%  |
| 78%   | 150 | Crown Institute of Studies               |         | 64%  |
| 78%   | 151 | VETEL                                    |         | 64%  |
| 78%   | 152 | Action Adventure                         |         | 62%  |
| 78%   | 153 | Samala Robinson Academy Ltd              |         | 61%  |
| 78%   | 154 | Wellcare Education Limited               |         | 61%  |
| 77%   | 155 | Alphacrucis International College        |         | 59%  |
| 77%   | 156 | The Professional Bar & Restaurant School |         | 58%  |
| 77%   | 157 | Nelson Technical Institute Ltd           |         | 58%  |
| 75%   | 158 | East Auckland Performing Arts Limited    |         | 58%  |
| 75%   | 159 | BEST Pacific Institute of Education Ltd  |         | 57%  |
| 75%   | 160 | Te Kohanga Reo National Trust Board      |         | 57%  |
| 75%   | 161 | Te Kura Motuhake o Te Ataarangi Inc      |         | 57%  |
| 74%   | 162 | Pacific Training Institute (PTI)         |         | 56%  |
| 73%   | 163 | National College of Security Personnel   |         | 55%  |
| 73%   | 164 | Royal Business College Limited           |         | 55%  |
| 73%   | 165 | Target Education                         |         | 54%  |
| 72%   | 166 | Future Skills Academy Limited            |         | 54%  |
| 72%   | 167 | Elliott Hairdressing Training Centre Ltd |         | 52%  |
| 71%   | 168 | Lifeway College                          |         | 52%  |



This measure shows the proportion of students in a given year who progress to study at a higher level after completing a qualification at levels 1 - 4.



This measure shows the proportion of students in a given year that complete a qualification or re-enrol at the same tertiary education organisation in the following year.

|     | 3  |         |     |
|-----|--|---------|-----|
|     |  | Median: | 77% |
| 145 | New Zealand School of Education Limited  |         | 66% |
| 146 | Crown Institute of Studies               |         | 66% |
| 147 | Taratahi Agricultural Training Centre    |         | 66% |
| 148 | Fairview Educational Services Limited    |         | 65% |
| 149 | The Hairdressing Academy & Col of Beauty |         | 65% |
| 150 | DAS International Academy                |         | 65% |
| 151 | Maata Waka Enterprises                   |         | 65% |
| 152 | Waikato Institute of Education           |         | 64% |
| 153 | The Film School                          |         | 64% |
| 154 | Workforce Development Limited            |         | 63% |
| 155 | Adventure Education                      |         | 62% |
| 156 | Te Kohanga Reo National Trust Board      |         | 62% |
| 157 | NZ College of Early Childhood Education  |         | 62% |
| 158 | Aromaflex Academy                        |         | 60% |
| 159 | East Auckland Performing Arts Limited    |         | 60% |
| 159 | Te Ata Hou Trust                         |         | 60% |
| 161 | Elite Int School Of Beauty Therapy       |         | 59% |
| 162 | Queens Academic Group Limited            |         | 59% |
| 163 | Te Wananga Whare Tapere O Takitimu       |         | 59% |
| 164 | Te Kura Motuhake o Te Ataarangi Inc      |         | 58% |
| 165 | EastBay Rural Education Activities Inc.  |         | 58% |
| 166 | National College of Security Personnel   |         | 58% |
| 167 | ICL Business School                      |         | 57% |
| 168 | The Professional Bar & Restaurant School |         | 57% |

Disclaimer: The results in this report are generated from data submitted by Tertiary Education Organisations. While efforts have been made to verify the information, the Tertiary Education Commission does not attest to the accuracy or completeness of the results.

Report Name: TEC-007608-2013-G001-Educational\_Performance\_Indicators-20140623\_closed\_SAC.pdf

Report Version: 2

Asset ID: M0004v02

Page Title: Educational Performance & Contextual Information





#### **North Shore Language School**

Organisation Type: **Private Training Establishment**Year: **2013** Fund: **Student Achievement Component** 



This measure shows the proportion of courses in a given year that are successfully completed.



## Completion of **Qualifications**

This measure shows the proportion of students in a given year who complete a qualification.

|     |  | Median: | 85% |     |  | Median: | 80% |
|-----|--|---------|-----|-----|--|---------|-----|
| 169 | Community Colleges New Zealand Ltd       |         | 71% | 169 | Naturopathic College of New Zealand      |         | 51% |
| 170 | Premier Hairdressing Academy             |         | 71% | 170 | Queens Academic Group Limited            |         | 49% |
| 171 | Agribusiness Training Limited            |         | 70% | 171 | Aperfield Montessori Trust               |         | 49% |
| 172 | Te Kohanga Reo National Trust Board      |         | 70% | 172 | Trade Education Limited                  |         | 46% |
| 173 | BEST Pacific Institute of Education Ltd  |         | 70% | 173 | Southern Wings Limited                   |         | 42% |
| 174 | Waikato Aero Club (Inc)                  |         | 69% | 174 | HLC                                      |         | 40% |
| 175 | The Professional Bar & Restaurant School |         | 68% | 175 | Bay of Plenty College of Homeopathy Ltd  |         | 40% |
| 176 | EastBay Rural Education Activities Inc.  |         | 68% | 176 | Media Design School Limited              |         | 39% |
| 177 | Future Skills Academy Limited            |         | 67% | 177 | Maata Waka Enterprises                   |         | 39% |
| 178 | Construction Trade Training Unit         |         | 67% | 178 | Success Maker Education Centre           |         | 39% |
| 179 | Wellcare Education Limited               |         | 67% | 179 | ITTI                                     |         | 38% |
| 180 | Success Maker Education Centre           |         | 67% | 180 | Mara Marketing Limited                   |         | 37% |
| 181 | Whitireia New Zealand Limited            |         | 66% | 181 | Aromaflex Academy                        |         | 31% |
| 182 | SENZ Training and Employment Centre      |         | 66% | 182 | New Zealand College of Chinese Medicine  |         | 26% |
| 183 | Trade Education Limited                  |         | 65% | 183 | International Aviation Academy of NZ Ltd |         | 23% |
| 184 | Mara Marketing Limited                   |         | 65% | 184 | National Council of YMCAs of New Zealand |         | 23% |
| 185 | VETEL                                    |         | 64% | 185 | Queenstown Resort College                |         | 17% |
| 186 | ICL Business School                      |         | 62% | 186 | Te Wananga Whare Tapere O Takitimu       |         | 15% |
| 187 | Te Wananga Whare Tapere O Takitimu       |         | 61% | 187 | Travel Careers & Training Limited        |         | 4%  |
| 188 | Elliott Hairdressing Training Centre Ltd |         | 52% | 188 | Laidlaw College Incorporated             |         | 3%  |
| 189 | Pacific Training Institute (PTI)         |         | 51% | 189 | New Zealand Playcentre Federation Inc    |         | 2%  |
| 190 | KAAT Trust                               |         | 50% | 190 | Airways Training Centre                  |         |     |
| 191 | Alphacrucis Limited                      |         | 43% | 190 | AMES Training and Resource Centre Ltd    |         |     |
| 192 | The Film School                          |         | 42% | 190 | Computer Power (NZ) Ltd (Spherion)       |         |     |



This measure shows the proportion of students in a given year who progress to study at a higher level after completing a qualification at levels 1 - 4.



This measure shows the proportion of students in a given year that complete a qualification or re-enrol at the same tertiary education organisation in the following year.

| cuu | cation organisation in the following year. |    |     |
|-----|--|----|-----|
|     | Media                                      | n: | 77% |
| 169 | Catholic Institute of Aotearoa NZ          |    | 56% |
| 170 | Alphacrucis International College          |    | 56% |
| 171 | Aperfield Montessori Trust                 |    | 53% |
| 172 | Agribusiness Training Limited              |    | 52% |
| 173 | Ardmore Flying School                      |    | 52% |
| 174 | Lotus Holistic Centre                      |    | 51% |
| 175 | Airways Training Centre                    |    | 50% |
| 176 | Nelson Technical Institute Ltd             |    | 49% |
| 177 | BEST Pacific Institute of Education Ltd    |    | 48% |
| 178 | Community Colleges New Zealand Ltd         |    | 47% |
| 179 | English Teaching College                   |    | 47% |
| 180 | Alphacrucis Limited                        |    | 43% |
| 181 | Mara Marketing Limited                     |    | 43% |
| 182 | North Shore Language School                |    | 43% |
| 183 | Pacific Training Institute (PTI)           |    | 42% |
| 184 | The NZ School of Travel & Tourism          |    | 40% |
| 185 | Naturopathic College of New Zealand        |    | 39% |
| 186 | Advance Training Centres                   |    | 39% |
| 187 | Stotts Correspondence Education Ltd        |    | 37% |
| 188 | Literacy Aotearoa                          |    | 36% |
| 189 | Success Maker Education Centre             |    | 35% |
| 190 | Metro Training Services (MTS)              |    | 32% |
| 191 | PEI  |    | 29% |
| 192 | EnterpriseMIT                              |    | 20% |
|     |  |    |     |

Disclaimer: The results in this report are generated from data submitted by Tertiary Education Organisations. While efforts have been made to verify the information, the Tertiary Education Commission does not attest to the accuracy or completeness of the results.

Cutoff Type: Closed Date Effective: 23 June, 2014 Date/Time Created: 20/07/2014 - 10:17

Report Name: TEC-007608-2013-G001-Educational\_Performance\_Indicators-20140623\_closed\_SAC.pdf
Report Version: 2

Asset ID: M0004v02

#### The Performance of Tertiary Education Organisations www.tec.govt.nz





### **North Shore Language School**

Organisation Type: Private Training Establishment Year: 2013 Fund: Student Achievement Component



This measure shows the proportion of courses in a given year that are successfully completed.



Completion of Qualifications

This measure shows the proportion of students in a given year who complete a qualification.

| Student Progresssion to |  |  |  |  |  |  |
|-------------------------|--|--|--|--|--|--|
| Higher Level Study      |  |  |  |  |  |  |

This measure shows the proportion of students in a given year who progress to study at a higher level after completing a qualification at levels 1 - 4.



This measure shows the proportion of students in a given year that complete a qualification or re-enrol at the same tertiary education organisation in the following year.

Median: 77% New Zealand Playcentre Federation Inc 19% Ellipse Institute 19% 17% Framework Solutions Limited Computer Power (NZ) Ltd (Spherion) 9% 5% Te Whare Wananga O Te Pihopatanga Chubb Training Solutions Ecumenical Board of Theological Studies 0% Plant & Food Research 0% Taranaki Educare Waikato Aero Club (Inc) Workbase

|     | M  | edian: | 85% |     | M                                       | edian: | 80% |
|-----|--|--------|-----|-----|---|--------|-----|
| 193 | National Council of YMCAs of New Zealand |        | 35% | 190 | CTC Aviation Training (NZ) Limited      |        |     |
| 194 | AMES Training and Resource Centre Ltd    |        | 33% | 190 | Ecumenical Board of Theological Studies |        |     |
| 195 | Metro Training Services (MTS)            |        | 32% | 190 | Ellipse Institute                       |        |     |
| 196 | The NZ School of Travel & Tourism        |        | 27% | 190 | Helicopter Flight Training Limited      |        |     |
| 197 | Ecumenical Board of Theological Studies  |        | 25% | 190 | Mahurangi Technical Institute           |        |     |
| 198 | Travel Careers & Training Limited        |        | 4%  | 190 | Metro Training Services (MTS)           |        |     |
| 199 | Computer Power (NZ) Ltd (Spherion)       |        | 3%  | 190 | New Zealand Inst of Fashion Tech Ltd    |        |     |
| 200 | Ellipse Institute                        |        | 0%  | 190 | Plant & Food Research                   |        |     |
| 200 | Mahurangi Technical Institute            |        | 0%  | 190 | Te Kotahitanga Training                 |        |     |
| 200 | Plant & Food Research                    |        | 0%  | 190 | The Film School                         |        |     |
| 200 | Te Kotahitanga Training                  |        | 0%  | 190 | The NZ School of Travel & Tourism       |        |     |

Disclaimer: The results in this report are generated from data submitted by Tertiary Education Organisations. While efforts have been made to verify the information, the Tertiary Education Commission does not attest to the accuracy or completeness of the results.