

The Private Training Establishment sector

Year: 2013

Fund: Student Achievement




Level 1-2 76% Level 3-4 82% Level 5-6 82% Level 7-8 87%

This measure shows the proportion of courses in a given year that are successfully completed.

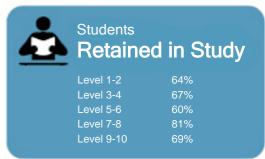


This measure shows the proportion of students in a given year who complete a qualification.

Level 9-10



This measure shows the proportion of students in a given year who progress to study at a higher level after completing a qualification at levels 1 - 4.



This measure shows the proportion of students in a given year that complete a qualification or re-enrol at the same tertiary education organisation in the following year.

About the Private Training Establishment sector Government expectations of the Private Training Establishment sector

In 2013 the TEC funded 198 Private Training Establishments (PTEs) through its Student Achievement Component fund...

.The size and characteristics of PTEs vary. Smaller specialised PTEs may offer a single qualification for fewer than 20 equivalent full-time students (EFTS). The largest PTEs may offer a range of qualifications to over a thousand EFTS. For these reasons comparing PTEs may be difficult.

The government expects PTEs to:

44%

- Work with employers to ensure provision meets employment and industry needs
- Get at-risk young people into a career or further education
- Enable Maori and Pasifika learners to progress from foundation level education to higher levels of learning
- Improve adult literacy and numeracy

Tertiary Education Strategy

The Tertiary Education Strategy (TES) sets high expectations for TEO performance and prioritises an outcomes focus especially for industry, Maori and Pasifika learners and at risk young people.

Context

Number of students in total: 48,070

Number of equivalent full- time student places: 27,889

| Student ethnicity* | | Level of study | |
|--------------------|-----|----------------|-----|
| European | 53% | Level 1-2 | 6% |
| Maori | 29% | Level 3-4 | 47% |
| Pacific | 18% | Level 5-6 | 30% |
| Asian | 9% | Level 7-8 | 16% |
| Other | 4% | Level 9-10 | 0% |

*Total may exceed 100% as some students identify with more than one ethnicity.

Disclaimer: The results in this report are generated from data submitted by Tertiary Education Organisations. While efforts have been made to verify the information, the Tertiary Education Commission does not attest to the accuracy or completeness of the results.

Report Version: 1
Asset ID: M0001v01





Air Hawke's Bay Ltd

Organisation Type: **Private Training Establishment**Year: **2013** Fund: **Student Achievement Component**



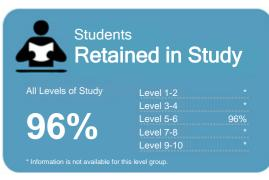
This measure shows the proportion of courses in a given year that are successfully completed.



This measure shows the proportion of students in a given year who complete a qualification.



This measure shows the proportion of students in a given year who progress to study at a higher level after completing a qualification at levels 1 - 4.

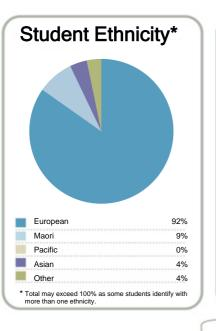


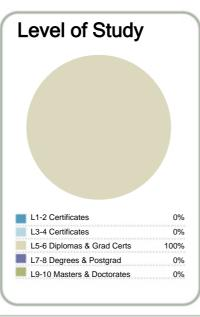
This measure shows the proportion of students in a given year that complete a qualification or re-enrol at the same tertiary education organisation in the following year.

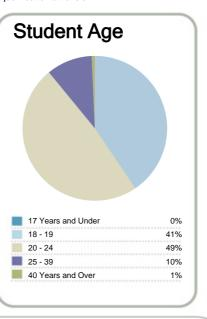
Context EFTS*: 38 Students: 31

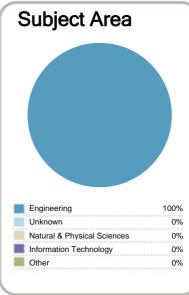
Further information about student characteristics may be available on the organisation's website.

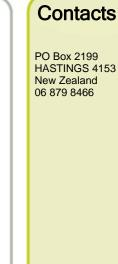
 Number of equivalent full time students.











http://www.airhb.co.nz

Disclaimer: The results in this report are generated from data submitted by Tertiary Education Organisations. While efforts have been made to verify the information, the Tertiary Education Commission does not attest to the accuracy or completeness of the results.

The Performance of Tertiary Education Organisations www.tec.govt.nz





Air Hawke's Bay Ltd

Organisation Type: Private Training Establishment Year: 2013 Fund: Student Achievement Component



This measure shows the proportion of courses in a given year that are successfully completed.



Completion of Qualifications

This measure shows the proportion of students in a given year who complete a qualification.



This measure shows the proportion of students in a given year who progress to study at a higher level after completing a qualification at levels 1 - 4.



This measure shows the proportion of students in a given year that complete a qualification or re-enrol at the same tertiary education organisation in the following year.

Median: 77%

| | | | | | | | | quali | ilication at levels 1 - 4. | | | euu | cation organisation |
|----|--|--------|---|---|--|-------|------|-------|---|---------|-----|-----|------------------------|
| | Media | n: 85% | % | | Med | lian: | 80% | | | Median: | 23% | | |
| 1 | Helicopter Flight Training Limited | 1009 | % | 1 | Agribusiness Training Limited | | 100% | 1 | Laidlaw College Incorporated | | 95% | 1 | Evolution School of I |
| 1 | Manaakitanga Aotearoa Charitable Trust | 1009 | % | 1 | Air Hawke's Bay Ltd | | 100% | 2 | Manaakitanga Aotearoa Charitable Trust | | 90% | 1 | KAAT Trust |
| 1 | New Zealand School of Radio Limited | 1009 | % | 1 | AIS St Helens | | 100% | 3 | Whitecliffe College of Arts and Design | | 88% | 1 | Manaakitanga Aotea |
| 1 | New Zealand Training Centre | 1009 | % | 1 | Alphacrucis Limited | | 100% | 4 | Peter Minturn (NZ) Goldsmith School | | 83% | 1 | Nelson Aviation Colle |
| 1 | Palmerston North School of Design Ltd | 1009 | % | 1 | AMS Group Training | | 100% | 5 | ACG Yoobee School of Design. | | 81% | 1 | Skills 4 Work Incorpo |
| 1 | Pathways Bible and Mission College | 1009 | % | 1 | College of Law NZ | | 100% | 6 | NZ School of Outdoor Studies Limited | | 80% | 1 | Southern Wings Limit |
| 1 | Rapu Ki Rua Institute | 1009 | % | 1 | Eastwest Coll of Intercultural Studies | | 100% | 7 | Hungry Creek Art and Crafts School | | 67% | 1 | Trinity Methodist The |
| 1 | Royal Business College Limited | 1009 | % | 1 | EDENZ Colleges Ltd | | 100% | 8 | Patricks School of Hairdressing Limited | | 65% | 8 | College of Law NZ |
| 1 | Safety N Action Limited | 1009 | % | 1 | EnterpriseMIT | | 100% | 9 | The Sir Edmund Hillary Outdoor Pursuits | | 64% | 9 | New Zealand College |
| 1 | Safety 'n Action Limited | 1009 | % | 1 | ICL Business School | | 100% | 10 | Alphacrucis Limited | | 63% | 10 | NZ School of Outdoo |
| 1 | Taranaki Educare | 1009 | % | 1 | Institute of Professional Legal Studies | | 100% | 11 | New Zealand Management Academies | | 58% | 11 | Techtorium NZ Institu |
| 1 | Te Ata Hou Trust | 1009 | % | 1 | Kyrewood Equestrian Centre Limited | | 100% | 12 | New Zealand Career College Ltd | | 57% | 12 | HLC |
| 13 | Eastwest Coll of Intercultural Studies | 999 | % | 1 | Nelson Aviation College | | 100% | 13 | The Learning Connexion Limited | | 55% | 13 | Institute of Professio |
| 14 | Techtorium NZ Institute of IT Ltd | 999 | % | 1 | New Zealand College of Chiropractic | | 100% | 14 | Faith Bible College | | 50% | 14 | Air Hawke's Bay Ltd |
| 15 | NZ School of Outdoor Studies Limited | 999 | % | 1 | New Zealand Management Academies | | 100% | 14 | Lotus Holistic Centre | | 50% | 15 | Toi Whakaari: NZ Dr |
| 16 | Literacy Aotearoa | 999 | % | 1 | New Zealand School of Radio Limited | | 100% | 14 | Te Ata Hou Trust | | 50% | 16 | International Aviation |
| 17 | New Zealand College of Chiropractic | 989 | % | 1 | New Zealand Tertiary College Limited | | 100% | 17 | Te Wananga Takiura | | 49% | 17 | Mr Barber Training C |
| 18 | College of Law NZ | 979 | % | 1 | New Zealand Training Centre | | 100% | 18 | Martin-Hautus | | 47% | 18 | EDENZ Colleges Ltd |
| 19 | Alpha Training Centre | 979 | % | 1 | North Shore International Academy (NSIA) | | 100% | 19 | Design and Arts College of NZ Ltd | | 45% | 19 | Eastwest Coll of Inte |
| 20 | NZ Inst of Electrolysis & Beauty Therapy | 969 | % | 1 | North Shore Language School | | 100% | 20 | International Travel College of NZ | | 44% | 20 | Sir George Seymour |
| 21 | The College of Future Learning NZ Ltd | 969 | % | 1 | NZ College of Massage | | 100% | 21 | Servilles Academy Limited | | 43% | 21 | Travel Careers & Tra |
| 22 | South Pacific Bible College | 95% | % | 1 | NZ School of Acupuncture & TCM | | 100% | 22 | Excel Ministries - Performing Arts | | 42% | 22 | Kyrewood Equestrian |
| 23 | Peter Minturn (NZ) Goldsmith School | 959 | % | 1 | Pacific Int Hotel Management School Ltd | | 100% | 23 | Alphacrucis International College | | 41% | 23 | South Seas Film & T |
| 24 | Nelson Aviation College | 95% | % | 1 | Palmerston North School of Design Ltd | | 100% | 24 | The Hairdressing College | | 41% | 24 | Academy of Diving T |
| | | | | | | | | | | | | | |

of Holistic Therapies 100% 100% tearoa Charitable Trust 100% 100% 100% rporated 100% 100% Theological College 98% 98% lege of Chiropractic door Studies Limited 97% stitute of IT Ltd 96% sional Legal Studies 96% 96% Drama School 95% tion Academy of NZ Ltd 94% 93% g Centre Ltd 93% ntercultural Studies 93% our College 93% 93% Training Limited rian Centre Limited 92% & Television School Ltd 91% g Trust 91%

Disclaimer: The results in this report are generated from data submitted by Tertiary Education Organisations. While efforts have been made to verify the information, the Tertiary Education Commission does not attest to the accuracy or completeness of the results.

The Performance of Tertiary Education Organisations www.tec.govt.nz





Air Hawke's Bay Ltd

Organisation Type: Private Training Establishment Year: 2013 Fund: Student Achievement Component



This measure shows the proportion of courses in a given year that are successfully completed.



Completion of Qualifications

This measure shows the proportion of students in a given year who complete a qualification.



This measure shows the proportion of students in a given year who progress to study at a higher level after completing a qualification at levels 1 - 4.



This measure shows the proportion of students in a given year that complete a qualification or re-enrol at the same tertiary education organisation in the following year.

| | | Median: | 85% | | | Median: | 80% |
|----|--|---------|--|----|--|---------|------|
| 25 | Institute of Professional Legal Studies | | 95% | 1 | Pathways Bible and Mission College | | 100% |
| 26 | Patricks School of Hairdressing Limited | | 95% | 1 | Quantum Education Group QT Limited | | 100% |
| 27 | Quantum Education Group Limited | | 95% | 1 | Raffles College of Design and Commerce | | 100% |
| 28 | Quantum Education Group QT Limited | | 95% 1 Rangi Ruru Early Childhood College | | | | 100% |
| 29 | North Shore International Academy (NSIA) | | 94% | 1 | Rapu Ki Rua Institute | | 100% |
| 30 | School of Business Ltd | | 94% | 1 | Safety 'n Action Limited | | 100% |
| 31 | Toi Whakaari: NZ Drama School | | 94% | 1 | South Pacific Bible College | | 100% |
| 32 | Rangi Ruru Early Childhood College | | 94% | 1 | South Pacific College of Natural Medicin | | 100% |
| 33 | North Shore Language School | | 94% | 1 | Te Tari Puna Ora O Aotearoa/NZ Childcare | | 100% |
| 34 | Tectra Limited | | 94% | 1 | The College of Future Learning NZ Ltd | | 100% |
| 35 | Ardmore Flying School | | 94% | 1 | The Cut Above Academy Limited | | 100% |
| 36 | Quantum Education Group ES Ltd | | 94% | 1 | Tipu Ora | | 100% |
| 37 | Pacific Int Hotel Management School Ltd | | 94% | 1 | Training For You Limited | | 100% |
| 38 | CTC Aviation Training (NZ) Limited | | 93% | 1 | Trinity Methodist Theological College | | 100% |
| 39 | EnterpriseMIT | | 93% | 1 | Waikato Aero Club (Inc) | | 100% |
| 40 | Martin-Hautus | | 93% | 1 | Whitecliffe College of Arts and Design | | 100% |
| 41 | Auckland City Training School | | 93% | 41 | NZ School of Outdoor Studies Limited | | 99% |
| 42 | Mr Barber Training Centre | | 93% | 42 | Blueprint for Learning | | 99% |
| 43 | New Zealand College of Chinese Medicine | | 93% | 43 | Skills 4 Work Incorporated | | 99% |
| 44 | Sir George Seymour College | | 93% | 44 | Good Shepherd College - Te Hepara Pai | | 97% |
| 45 | Harrington\Vaughan Academy of Hairdress | | 92% | 45 | Sir George Seymour College | | 97% |
| 46 | CPS Training | | 92% | 46 | Toi Whakaari: NZ Drama School | | 96% |
| 47 | Whitecliffe College of Arts and Design | | 92% | 47 | NZ Inst of Electrolysis & Beauty Therapy | | 96% |
| 48 | South Seas Film & Television School Ltd | | 92% | 48 | Patricks School of Hairdressing Limited | | 96% |

| | Me | edian: | 23% | |
|----|---|--------|-----|--|
| 25 | Advanced Training Academy Limited | | 40% | |
| 25 | AIS St Helens | | 40% | |
| 25 | Computer Power (NZ) Ltd (Spherion) | | 40% | |
| 25 | Palmerston North School of Design Ltd | | 40% | |
| 25 | Te Kura Motuhake o Te Ataarangi Inc | | 40% | |
| 30 | Academy Group (NZ) Limited | | 40% | |
| 31 | ІТТІ | | 39% | |
| 32 | New Zealand Welding School | | 38% | |
| 33 | Naturopathic College of New Zealand | | 37% | |
| 34 | Sir George Seymour College | | 37% | |
| 35 | Advance Training Centres | | 36% | |
| 35 | Praxis | | 36% | |
| 37 | Travel Careers & Training Limited | | 36% | |
| 38 | The College of Future Learning NZ Ltd | | 35% | |
| 39 | Lifeway College | | 34% | |
| 40 | Workforce Development Limited | | 34% | |
| 41 | BEST Pacific Institute of Education Ltd | | 34% | |
| 42 | English Teaching College | | 33% | |
| 42 | Raffles College of Design and Commerce | | 33% | |
| 44 | Avonmore Tertiary Institute | | 32% | |
| 45 | Ministry Training College Of Nz | | 32% | |
| 46 | Agriculture New Zealand | | 31% | |
| 47 | Turanga Ararau | | 31% | |
| 48 | Evolution School of Holistic Therapies | | 31% | |

| | 0 | | |
|----|--|---------|-----|
| | | Median: | 77% |
| 25 | Blueprint for Learning | | 91% |
| 26 | The Hairdressing College | | 91% |
| 27 | NZ Inst of Electrolysis & Beauty Therapy | | 91% |
| 28 | School of Business Ltd | | 90% |
| 29 | Ministry Training College Of Nz | | 90% |
| 30 | The Sir Edmund Hillary Outdoor Pursuits | | 89% |
| 31 | Harrington\Vaughan Academy of Hairdress | | 89% |
| 31 | New Zealand School of Radio Limited | | 89% |
| 33 | Te Tari Puna Ora O Aotearoa/NZ Childcare | | 89% |
| 34 | Taruna College | | 89% |
| 35 | Queenstown Resort College | | 89% |
| 36 | Waikato School of Hairdressing Limited | | 88% |
| 37 | Animation College New Zealand Limited | | 88% |
| 38 | AMES Training and Resource Centre Ltd | | 88% |
| 39 | Alpha Training Centre | | 88% |
| 40 | ITTI | | 87% |
| 41 | Pathways Bible and Mission College | | 87% |
| 42 | Peter Minturn (NZ) Goldsmith School | | 86% |
| 43 | New Zealand Tertiary College Limited | | 86% |
| 44 | Rangi Ruru Early Childhood College | | 86% |
| 45 | Quantum Education Group QT Limited | | 86% |
| 46 | South Pacific Bible College | | 86% |
| 47 | South Pacific College of Natural Medicin | | 86% |
| 48 | Praxis | | 85% |

Disclaimer: The results in this report are generated from data submitted by Tertiary Education Organisations. While efforts have been made to verify the information, the Tertiary Education Commission does not attest to the accuracy or completeness of the results.





Air Hawke's Bay Ltd

Organisation Type: **Private Training Establishment**Year: **2013** Fund: **Student Achievement Component**



This measure shows the proportion of courses in a given year that are successfully completed.



Completion of **Qualifications**

This measure shows the proportion of students in a given year who complete a qualification.



This measure shows the proportion of students in a given year who progress to study at a higher level after completing a qualification at levels 1 - 4.



This measure shows the proportion of students in a given year that complete a qualification or re-enrol at the same tertiary education organisation in the following year.

85% 85% 85%

84% 84%

84% 83% 83%

83% 83% 83%

82% 82%

| | , , | | | | | | quali | fication at levels 1 - 4. | | | edu | cation organisation in the following year. | • | • |
|----|--|---------|----|---|---------|-----|-------|--|---------|-----|-----|--|---------|----|
| | Media | ın: 85% | | N | Median: | 80% | | | Median: | 23% | | | Median: | 7 |
| 49 | New Zealand Inst of Fashion Tech Ltd | 92% | 49 | Anamata PTE - Whakatane | | 95% | 49 | Harrington\Vaughan Academy of Hairdress | | 30% | 49 | Porse ECE Training (NZ) Limited | | 85 |
| 50 | Land Based Training Limited | 92% | 50 | The Learning Connexion Limited | | 95% | 50 | Academy of Diving Trust | | 30% | 50 | Te Wananga Takiura | | 85 |
| 51 | Blueprint for Learning | 91% | 51 | Alpha Training Centre | | 94% | 51 | New Zealand School of Education Limited | | 30% | 51 | Solomon Group | | 85 |
| 52 | Good Shepherd College - Te Hepara Pai | 91% | 52 | Wellpark College | | 93% | 52 | Tipu Ora | | 29% | 51 | Vineyard College | | 85 |
| 53 | People Potential Limited | 91% | 53 | ATC New Zealand | | 93% | 53 | The Hairdressing Academy & Col of Beauty | | 29% | 53 | International Pacific College NZ | | 85 |
| 54 | Kyrewood Equestrian Centre Limited | 91% | 54 | Mr Barber Training Centre | | 92% | 54 | Auckland City Training School | | 28% | 54 | The Cut Above Academy Limited | | 84 |
| 55 | Air Hawke's Bay Ltd | 91% | 55 | Manaakitanga Aotearoa Charitable Trust | | 91% | 54 | New Zealand Inst of Fashion Tech Ltd | | 28% | 55 | Ashton Warner Nanny Academy | | 84 |
| 56 | New Zealand Tertiary College Limited | 90% | 56 | Porse ECE Training (NZ) Limited | | 91% | 56 | Action Adventure | | 28% | 56 | Good Shepherd College - Te Hepara Pai | | 84 |
| 57 | Te Kura Motuhake o Te Ataarangi Inc | 90% | 57 | Land Based Training Limited | | 91% | 57 | Mara Marketing Limited | | 28% | 57 | Mahurangi Technical Institute | | 84 |
| 58 | Academy of Diving Trust | 90% | 58 | Te Ata Hou Trust | | 91% | 58 | EastBay Rural Education Activities Inc. | | 27% | 58 | Tipu Ora | | 84 |
| 59 | Aperfield Montessori Trust | 90% | 59 | Ashton Warner Nanny Academy | | 91% | 59 | New Zealand Institute of Sport | | 27% | 59 | New Zealand Inst of Fashion Tech Ltd | | 83 |
| 60 | Animation College New Zealand Limited | 89% | 60 | Harrington\Vaughan Academy of Hairdress | | 91% | 60 | DAS International Academy | | 27% | 60 | Servilles Academy Limited | | 83 |
| 61 | New Zealand Management Academies | 89% | 61 | Peter Minturn (NZ) Goldsmith School | | 90% | 61 | The Cut Above Academy Limited | | 27% | 61 | Hair to Train | | 83 |
| 62 | Faith Bible College | 89% | 62 | Auckland City Training School | | 90% | 62 | Quantum Education Group ES Ltd | | 27% | 62 | NZ Graduate School of Education Limited | | 83 |
| 63 | South Pacific College of Natural Medicin | 89% | 63 | NZ College of Early Childhood Education | | 90% | 63 | Training For You Limited | | 26% | 63 | ACG Yoobee School of Design. | | 83 |
| 64 | NZ School of Food and Wine Ltd | 89% | 64 | Community Colleges New Zealand Ltd | | 90% | 64 | NZ Institute of Education 2007 Limited | | 26% | 64 | Safety 'n Action Limited | | 83 |
| 65 | Southern Wings Limited | 89% | 65 | Advanced Training Academy Limited | | 88% | 65 | Onsite Education | | 25% | 65 | Palmerston North School of Design Ltd | | 83 |
| 66 | New Zealand Career College Ltd | 89% | 66 | People Potential Limited | | 88% | 66 | Anamata PTE - Whakatane | | 25% | 66 | International College of Camille | | 82 |
| 67 | Academy Group (NZ) Limited | 89% | 67 | International College of Camille | | 88% | 67 | Adventure Education | | 24% | 67 | AIS St Helens | | 82 |
| 68 | EDENZ Colleges Ltd | 89% | 68 | Academy Group (NZ) Limited | | 88% | 68 | NZ College of Massage | | 24% | 68 | Whitecliffe College of Arts and Design | | 82 |
| 69 | Vineyard College | 89% | 69 | School of Business Ltd | | 87% | 69 | The Professional Bar & Restaurant School | | 24% | 69 | Media Design School Limited | | 82 |
| 70 | International Aviation Academy of NZ Ltd | 89% | 70 | Carey Baptist College | | 87% | 70 | Corporate Academy Group | | 23% | 70 | People Potential Limited | | 82 |
| 71 | Evolution School of Holistic Therapies | 89% | 71 | Vineyard College | | 87% | 71 | ATC New Zealand | | 23% | 71 | New Zealand Career College Ltd | | 82 |
| 72 | Action Adventure | 89% | 72 | Waikato Institute for Leisure and Sport | | 87% | 72 | People Potential Limited | | 23% | 72 | AMS Group Training | | 82 |
| | | | | | | | | | | | | | | |

Disclaimer: The results in this report are generated from data submitted by Tertiary Education Organisations. While efforts have been made to verify the information, the Tertiary Education Commission does not attest to the accuracy or completeness of the results.

Date Effective: 23 June, 2014 Date/Time Created: 20/07/2014 - 10:35

Cutoff Type: Closed





Air Hawke's Bay Ltd

Organisation Type: **Private Training Establishment**Year: **2013** Fund: **Student Achievement Component**



This measure shows the proportion of courses in a given year that are successfully completed.



Completion of **Qualifications**

This measure shows the proportion of students in a given year who complete a qualification.



This measure shows the proportion of students in a given year who progress to study at a higher level after completing a qualification at levels 1 - 4.



This measure shows the proportion of students in a given year that complete a qualification or re-enrol at the same tertiary education organisation in the following year.

| | | | | | | quali | fication at levels |
|----|--|-----|----|---|-----|-------|---------------------|
| | Median: | 85% | | Median | 80% | | |
| 73 | Crown Institute of Studies | 89% | 73 | Excel Ministries - Performing Arts | 86% | 73 | Auckland Hotel & |
| 74 | Ashton Warner Nanny Academy | 89% | 74 | NZ School of Food and Wine Ltd | 86% | 73 | MSL Training Ltd |
| 75 | Bethlehem Institute Limited | 88% | 75 | International Travel College of NZ | 86% | 73 | New Zealand Col |
| 76 | Tipu Ora | 88% | 76 | Academy of Diving Trust | 86% | 73 | Te Roopu A Iwi o |
| 77 | Queens Academic Group Limited | 88% | 77 | Te Wananga Takiura | 86% | 73 | Wellington Nanni |
| 78 | The Cut Above Academy Limited | 88% | 78 | New Zealand Career College Ltd | 86% | 78 | Quantum Educati |
| 79 | Te Wananga Takiura | 88% | 79 | Corporate Academy Group | 86% | 79 | Hair to Train |
| 80 | Te Tari Puna Ora O Aotearoa/NZ Childcare | 88% | 80 | Taruna College | 86% | 80 | Ashton Warner N |
| 81 | Sue's Computer Training Company | 87% | 81 | Quantum Education Group ES Ltd | 85% | 81 | Learning Post Ltd |
| 82 | Praxis | 87% | 82 | Aronui Technical Training Centre | 85% | 82 | Netcor Campus (|
| 83 | International College of Camille | 87% | 83 | South Seas Film & Television School Ltd | 85% | 83 | PEI |
| 84 | Laidlaw College Incorporated | 87% | 84 | Animation College New Zealand Limited | 85% | 84 | Elliott Hairdressin |
| 85 | Waikato School of Hairdressing Limited | 87% | 85 | Ministry Training College Of Nz | 85% | 85 | Quantum Educati |
| 86 | New Zealand Skydiving School Ltd | 86% | 86 | ACG Yoobee School of Design. | 83% | 86 | Metro Training Se |
| 87 | New Zealand Institute of Sport | 86% | 87 | Faith Bible College | 83% | 87 | North Shore Lang |
| 88 | Raffles College of Design and Commerce | 86% | 88 | Sue's Computer Training Company | 83% | 88 | Waikato School o |
| 89 | Waikato Institute for Leisure and Sport | 86% | 89 | The Hairdressing College | 83% | 89 | Rapu Ki Rua Inst |
| 90 | Air New Zealand Aviation Institute | 86% | 90 | Waikato School of Hairdressing Limited | 83% | 90 | EDENZ Colleges |
| 91 | Carey Baptist College | 86% | 91 | EastBay Rural Education Activities Inc. | 81% | 91 | Te Kohanga Reo |
| 92 | Advanced Training Academy Limited | 86% | 92 | New Zealand Skydiving School Ltd | 81% | 92 | Tectra Limited |
| 93 | The Sir Edmund Hillary Outdoor Pursuits | 86% | 93 | NZ Institute of Education 2007 Limited | 81% | 93 | Taratahi Agricultu |
| 94 | International Pacific College NZ | 86% | 94 | New Zealand Institute of Sport | 81% | 94 | Vineyard College |
| 95 | HLC | 86% | 95 | Praxis | 80% | 95 | Waikato Institute |
| 96 | Trinity Methodist Theological College | 86% | 96 | G & H Training | 80% | 96 | Aromaflex Acade |

| | | Median: | 23% | |
|----|--|---------|-----|--|
| 73 | Auckland Hotel & Chefs Training School | | 22% | |
| 73 | MSL Training Ltd | | 22% | |
| 73 | New Zealand College of Chinese Medicine | | 22% | |
| 73 | Te Roopu A Iwi o Te Arawa | | 22% | |
| 73 | Wellington Nannies College Limited | | 22% | |
| 78 | Quantum Education Group Limited | | 22% | |
| 79 | Hair to Train | | 22% | |
| 80 | Ashton Warner Nanny Academy | | 21% | |
| 81 | Learning Post Ltd | | 20% | |
| 82 | Netcor Campus (NZ Education & Tourism) | | 19% | |
| 83 | PEI | | 19% | |
| 84 | Elliott Hairdressing Training Centre Ltd | | 18% | |
| 85 | Quantum Education Group QT Limited | | 18% | |
| 86 | Metro Training Services (MTS) | | 18% | |
| 87 | North Shore Language School | | 18% | |
| 88 | Waikato School of Hairdressing Limited | | 17% | |
| 89 | Rapu Ki Rua Institute | | 16% | |
| 90 | EDENZ Colleges Ltd | | 15% | |
| 91 | Te Kohanga Reo National Trust Board | | 15% | |
| 92 | Tectra Limited | | 15% | |
| 93 | Taratahi Agricultural Training Centre | | 15% | |
| 94 | Vineyard College | | 14% | |
| 95 | Waikato Institute for Leisure and Sport | | 14% | |
| 96 | Aromaflex Academy | | 14% | |

| | oanon organication in the removing years | | |
|----|--|---------|-----|
| | | Median: | 77% |
| 73 | MSL Training Ltd | | 82% |
| 73 | NZ School of Food and Wine Ltd | | 82% |
| 73 | Te Roopu A Iwi o Te Arawa | | 82% |
| 76 | NZ School of Acupuncture & TCM | | 82% |
| 77 | Construction Trade Training Unit | | 82% |
| 78 | Gestalt Institute of NZ | | 82% |
| 79 | Excel Ministries - Performing Arts | | 82% |
| 80 | Academy Group (NZ) Limited | | 82% |
| 81 | Land Based Training Limited | | 81% |
| 81 | Pacific Int Hotel Management School Ltd | | 81% |
| 83 | Bethlehem Institute Limited | | 81% |
| 83 | Hungry Creek Art and Crafts School | | 81% |
| 85 | Air New Zealand Aviation Institute | | 81% |
| 86 | Wellcare Education Limited | | 80% |
| 87 | Target Education | | 80% |
| 88 | Ag Challenge Limited | | 80% |
| 89 | Wellington Nannies College Limited | | 79% |
| 90 | New Zealand Training Centre | | 79% |
| 91 | Action Adventure | | 79% |
| 92 | The National School of Aesthetics | | 79% |
| 93 | Wellpark College | | 78% |
| 94 | Lifeway College | | 78% |
| 95 | Faith Bible College | | 78% |
| 96 | Anamata PTE - Whakatane | | 78% |

Disclaimer: The results in this report are generated from data submitted by Tertiary Education Organisations. While efforts have been made to verify the information, the Tertiary Education Commission does not attest to the accuracy or completeness of the results.





Air Hawke's Bay Ltd

Organisation Type: **Private Training Establishment**Year: **2013** Fund: **Student Achievement Component**



This measure shows the proportion of courses in a given year that are successfully completed.



Completion of **Qualifications**

This measure shows the proportion of students in a given year who complete a qualification.



This measure shows the proportion of students in a given year who progress to study at a higher level after completing a qualification at levels 1 - 4.



This measure shows the proportion of students in a given year that complete a qualification or re-enrol at the same tertiary education organisation in the following year.

| | , | | | | | | qual | ification at levels 1 - 4. | | | edu | ucation organisation in the following year. | • | |
|-----|---|---------|-------|---|---------|-----|------|--|---------|-----|-----|---|---------|-----|
| | Medi | an: 85° | % | | Median: | 80% | | | Median: | 23% | | | Median: | 77% |
| 97 | Catholic Institute of Aotearoa NZ | 869 | % 97 | Taranaki Educare | | 80% | 97 | Crown Institute of Studies | | 13% | 97 | CPS Training | | 78% |
| 98 | AMS Group Training | 869 | % 98 | Auckland Hotel & Chefs Training School | | 79% | 98 | Whitireia New Zealand Limited | | 13% | 98 | North Shore International Academy (NSIA) | | 78% |
| 99 | NZ School of Acupuncture & TCM | 869 | % 99 | New Zealand Welding School | | 79% | 99 | Agribusiness Training Limited | | 12% | 99 | NZ Institute of Education 2007 Limited | | 78% |
| 100 | NZ Institute of Education 2007 Limited | 869 | % 100 | Air New Zealand Aviation Institute | | 79% | 100 | National College of Security Personnel | | 11% | 100 | Rapu Ki Rua Institute | | 77% |
| 101 | Airways Training Centre | 859 | % 101 | Advance Training Centres | | 79% | 101 | School of Business Ltd | | 11% | 101 | Auckland Hotel & Chefs Training School | | 77% |
| 102 | The Learning Connexion Limited | 859 | % 102 | Bethlehem Institute Limited | | 79% | 102 | Nelson Technical Institute Ltd | | 11% | 102 | Quantum Education Group Limited | | 77% |
| 103 | Porse ECE Training (NZ) Limited | 859 | % 103 | Waikato Institute of Education | | 79% | 103 | Samala Robinson Academy Ltd | | 10% | 103 | Laidlaw College Incorporated | | 77% |
| 104 | Servilles Academy Limited | 859 | % 104 | MSL Training Ltd | | 79% | 104 | Polyethnic Institute of Studies | | 10% | 104 | Polyethnic Institute of Studies | | 76% |
| 105 | International Travel College of NZ | 859 | % 105 | Quantum Education Group Limited | | 78% | 104 | Stotts Correspondence Education Ltd | | 10% | 105 | New Zealand Institute of Sport | | 76% |
| 106 | Taruna College | 849 | % 106 | Avonmore Tertiary Institute | | 78% | 106 | Air New Zealand Aviation Institute | | 10% | 106 | ATC New Zealand | | 76% |
| 107 | Bay of Plenty College of Homeopathy Ltd | 849 | % 107 | Servilles Academy Limited | | 78% | 107 | Waikato Institute of Education | | 10% | 107 | International Travel College of NZ | | 76% |
| 108 | Fairview Educational Services Limited | 849 | % 108 | NZ Graduate School of Education Limited | | 77% | 108 | Kyrewood Equestrian Centre Limited | | 9% | 108 | Netcor Campus (NZ Education & Tourism) | | 76% |
| 109 | Ag Challenge Limited | 849 | % 109 | Agriculture New Zealand | | 77% | 108 | NZ Inst of Electrolysis & Beauty Therapy | | 9% | 109 | The College of Future Learning NZ Ltd | | 76% |
| 110 | Maata Waka Enterprises | 849 | % 110 | Martin-Hautus | | 77% | 108 | Solomon Group | | 9% | 110 | Tectra Limited | | 76% |
| 111 | MSL Training Ltd | 849 | % 111 | SAE Institute | | 76% | 111 | New Zealand School of Radio Limited | | 8% | 111 | New Zealand College of Chinese Medicine | | 75% |
| 112 | Wellpark College | 839 | % 112 | Adventure Education | | 75% | 112 | Ag Challenge Limited | | 8% | 112 | New Zealand Management Academies | | 75% |
| 113 | The Hairdressing College | 839 | % 113 | Hungry Creek Art and Crafts School | | 75% | 112 | Elite Int School Of Beauty Therapy | | 8% | 113 | Corporate Academy Group | | 75% |
| 114 | Excel Ministries - Performing Arts | 839 | % 114 | Turanga Ararau | | 75% | 114 | Mahurangi Technical Institute | | 8% | 113 | CTC Aviation Training (NZ) Limited | | 75% |
| 115 | New Zealand Playcentre Federation Inc | 839 | % 115 | Catholic Institute of Aotearoa NZ | | 75% | 115 | Land Based Training Limited | | 7% | 113 | Martin-Hautus | | 75% |
| 116 | Queenstown Resort College | 839 | % 116 | The National School of Aesthetics | | 75% | 116 | Trade Education Limited | | 7% | 113 | Trade Education Limited | | 75% |
| 117 | AIS St Helens | 839 | % 117 | KAAT Trust | | 75% | 117 | Aronui Technical Training Centre | | 7% | 117 | Auckland City Training School | | 74% |
| 118 | Media Design School Limited | 829 | % 118 | English Teaching College | | 75% | 118 | NZ School of Food and Wine Ltd | | 7% | 118 | Royal Business College Limited | | 74% |
| 119 | Hungry Creek Art and Crafts School | 829 | % 119 | Polyethnic Institute of Studies | | 74% | 119 | Community Colleges New Zealand Ltd | | 6% | 119 | Turanga Ararau | | 74% |
| 120 | English Teaching College | 829 | % 120 | Ag Challenge Limited | | 74% | 120 | Porse ECE Training (NZ) Limited | | 6% | 120 | New Zealand Skydiving School Ltd | | 73% |
| | | | | | | | | | | | | | | |

Disclaimer: The results in this report are generated from data submitted by Tertiary Education Organisations. While efforts have been made to verify the information, the Tertiary Education Commission does not attest to the accuracy or completeness of the results.

Report Name: TEC-008594-2013-G001-Educational_Performance_Indicators-20140623_closed_SAC.pdf
Report Version: 2
Asset ID: M0004v02

Report Name: TEC-008594-2013-G001-Educational_Performance_Indicators-20140623_closed_SAC.pdf

Page Title: Educational Performance & Contextual Information

The Performance of Tertiary Education Organisations www.tec.govt.nz





Air Hawke's Bay Ltd

Organisation Type: Private Training Establishment Year: 2013 Fund: Student Achievement Component



This measure shows the proportion of courses in a given year that are successfully completed.



Completion of Qualifications

This measure shows the proportion of students in a given year who complete a qualification.



This measure shows the proportion of students in a given year who progress to study at a higher level after completing a qualification at levels 1 - 4.



This measure shows the proportion of students in a given year that complete a qualification or re-enrol at the same tertiary education organisation in the following year

| | | Median: | 85% | | I | Median: | 80% |
|-----|---|---------|-----|-----|--|---------|-----|
| 121 | Turanga Ararau | | 82% | 121 | Techtorium NZ Institute of IT Ltd | | 73% |
| 122 | NZ College of Massage | | 82% | 122 | Literacy Aotearoa | | 73% |
| 123 | Aromaflex Academy | | 82% | 123 | Te Roopu A Iwi o Te Arawa | | 73% |
| 124 | ACG Yoobee School of Design. | | 82% | 124 | Taratahi Agricultural Training Centre | | 72% |
| 125 | Auckland Hotel & Chefs Training School | | 82% | 125 | Construction Trade Training Unit | | 72% |
| 126 | The National School of Aesthetics | | 81% | 126 | Workforce Development Limited | | 71% |
| 127 | Target Education | | 81% | 127 | Fairview Educational Services Limited | | 71% |
| 128 | Advance Training Centres | | 81% | 128 | Premier Hairdressing Academy | | 71% |
| 129 | Skills 4 Work Incorporated | | 81% | 129 | Lotus Holistic Centre | | 71% |
| 130 | Corporate Academy Group | | 81% | 130 | Solomon Group | | 71% |
| 131 | NZ Graduate School of Education Limited | | 81% | 131 | Tectra Limited | | 70% |
| 132 | Taratahi Agricultural Training Centre | | 81% | 132 | The Sir Edmund Hillary Outdoor Pursuits | | 70% |
| 133 | Solomon Group | | 81% | 133 | Evolution School of Holistic Therapies | | 70% |
| 134 | Ministry Training College Of Nz | | 81% | 134 | Netcor Campus (NZ Education & Tourism) | | 70% |
| 135 | Nelson Technical Institute Ltd | | 81% | 135 | Onsite Education | | 70% |
| 136 | Agriculture New Zealand | | 81% | 136 | The Hairdressing Academy & Col of Beauty | | 69% |
| 137 | Design and Arts College of NZ Ltd | | 81% | 137 | Design and Arts College of NZ Ltd | | 68% |
| 138 | NZ College of Early Childhood Education | | 80% | 138 | Elite Int School Of Beauty Therapy | | 68% |
| 139 | Waikato Institute of Education | | 80% | 139 | New Zealand School of Education Limited | | 68% |
| 140 | Adventure Education | | 80% | 140 | Hair to Train | | 67% |
| 141 | Naturopathic College of New Zealand | | 80% | 141 | CPS Training | | 67% |
| 142 | New Zealand School of Education Limited | | 80% | 142 | Ardmore Flying School | | 66% |
| 143 | Te Roopu A Iwi o Te Arawa | | 80% | 143 | Whitireia New Zealand Limited | | 65% |
| 144 | Polyethnic Institute of Studies | | 80% | 144 | Safety N Action Limited | | 65% |

| | | Median: | 23% | |
|-----|---------------------------------------|---------|-----|--|
| 121 | Taruna College | | 5% | |
| 122 | Blueprint for Learning | | 5% | |
| 123 | Target Education | | 5% | |
| 124 | Premier Hairdressing Academy | | 5% | |
| 125 | Safety 'n Action Limited | | 5% | |
| 126 | Mr Barber Training Centre | | 5% | |
| 127 | Wellcare Education Limited | | 4% | |
| 128 | AMS Group Training | | 4% | |
| 129 | International College of Camille | | 3% | |
| 130 | Construction Trade Training Unit | | 3% | |
| 131 | G & H Training | | 2% | |
| 132 | Alpha Training Centre | | 0% | |
| 132 | Ellipse Institute | | 0% | |
| 132 | Fairview Educational Services Limited | | 0% | |
| 132 | Framework Solutions Limited | | 0% | |
| 132 | HLC | | 0% | |
| 132 | New Zealand Tertiary College Limited | | 0% | |
| 132 | Pacific Training Institute (PTI) | | 0% | |
| 132 | Plant & Food Research | | 0% | |
| 132 | Success Maker Education Centre | | 0% | |
| | | | | |

| education organisation in the following year. | | | | | | |
|---|--|---------|-----|--|--|--|
| | | Median: | 77% | | | |
| 121 | Premier Hairdressing Academy | | 73% | | | |
| 122 | Quantum Education Group ES Ltd | | 73% | | | |
| 123 | Design and Arts College of NZ Ltd | | 73% | | | |
| 124 | Aronui Technical Training Centre | | 73% | | | |
| 125 | NZ College of Massage | | 72% | | | |
| 126 | Elliott Hairdressing Training Centre Ltd | | 72% | | | |
| 127 | Avonmore Tertiary Institute | | 72% | | | |
| 128 | Agriculture New Zealand | | 72% | | | |
| 129 | Bay of Plenty College of Homeopathy Ltd | | 71% | | | |
| 129 | Onsite Education | | 71% | | | |
| 129 | Sue's Computer Training Company | | 71% | | | |
| 132 | Carey Baptist College | | 71% | | | |
| 133 | Training For You Limited | | 71% | | | |
| 134 | Patricks School of Hairdressing Limited | | 71% | | | |
| 134 | Vet Nurse plus Limited | | 71% | | | |
| 136 | New Zealand Welding School | | 71% | | | |
| 137 | Waikato Institute for Leisure and Sport | | 71% | | | |
| 138 | Samala Robinson Academy Ltd | | 71% | | | |
| 139 | Raffles College of Design and Commerce | | 71% | | | |
| 140 | G & H Training | | 71% | | | |
| 141 | Whitireia New Zealand Limited | | 70% | | | |
| 142 | SAE Institute | | 69% | | | |
| 143 | The Learning Connexion Limited | | 68% | | | |
| 144 | Advanced Training Academy Limited | | 68% | | | |
| | | | | | | |

Disclaimer: The results in this report are generated from data submitted by Tertiary Education Organisations. While efforts have been made to verify the information, the Tertiary Education Commission does not attest to the accuracy or completeness of the results.

Report Name: TEC-008594-2013-G001-Educational Performance Indicators-20140623 closed SAC.pdf Report Version: 2 Asset ID: M0004v02





Air Hawke's Bay Ltd

Organisation Type: **Private Training Establishment**Year: **2013** Fund: **Student Achievement Component**



This measure shows the proportion of courses in a given year that are successfully completed.

145 Elite Int School Of Beauty Therapy

152 Aronui Technical Training Centre

154 Samala Robinson Academy Ltd

The Hairdressing Academy & Col of Beauty

East Auckland Performing Arts Limited

National College of Security Personnel

Netcor Campus (NZ Education & Tourism)

146 New Zealand Welding School

147 Onsite Education

151 SAE Institute

ATC New Zealand

153 Lotus Holistic Centre

157 Training For You Limited

159 Anamata PTE - Whakatane

Avonmore Tertiary Institute

164 Workforce Development Limited165 DAS International Academy

167 Alphacrucis International College

Gestalt Institute of NZ

168 Vet Nurse plus Limited

155 Lifeway College

156 G & H Training

162 Hair to Train

149

160

Media



Completion of **Qualifications**

This measure shows the proportion of students in a given year who complete a qualification.

| | 85% | | | Median: | 80% |
|-----|-----|-----|--|---------|-----|
| an: | | | | wedian: | 80% |
| | 80% | 145 | DAS International Academy | | 65% |
| | 80% | 146 | Gestalt Institute of NZ | | 65% |
| | 79% | 147 | SENZ Training and Employment Centre | | 65% |
| | 79% | 148 | International Pacific College NZ | | 65% |
| | 79% | 149 | Vet Nurse plus Limited | | 65% |
| | 78% | 150 | Crown Institute of Studies | | 64% |
| | 78% | 151 | VETEL | | 64% |
| | 78% | 152 | Action Adventure | | 62% |
| | 78% | 153 | Samala Robinson Academy Ltd | | 61% |
| | 78% | 154 | Wellcare Education Limited | | 61% |
| | 77% | 155 | Alphacrucis International College | | 59% |
| | 77% | 156 | The Professional Bar & Restaurant School | | 58% |
| | 77% | 157 | Nelson Technical Institute Ltd | | 58% |
| | 75% | 158 | East Auckland Performing Arts Limited | | 58% |
| | 75% | 159 | BEST Pacific Institute of Education Ltd | | 57% |
| | 75% | 160 | Te Kohanga Reo National Trust Board | | 57% |
| | 75% | 161 | Te Kura Motuhake o Te Ataarangi Inc | | 57% |
| | 74% | 162 | Pacific Training Institute (PTI) | | 56% |
| | 73% | 163 | National College of Security Personnel | | 55% |
| | 73% | 164 | Royal Business College Limited | | 55% |
| | 73% | 165 | Target Education | | 54% |
| | 72% | 166 | Future Skills Academy Limited | | 54% |
| | 72% | 167 | Elliott Hairdressing Training Centre Ltd | | 52% |
| | 71% | 168 | Lifeway College | | 52% |
| | | | | | |



This measure shows the proportion of students in a given year who progress to study at a higher level after completing a qualification at levels 1 - 4.



This measure shows the proportion of students in a given year that complete a qualification or re-enrol at the same tertiary education organisation in the following year.

New Zealand School of Education Limited 66% Crown Institute of Studies 66% Taratahi Agricultural Training Centre 66% Fairview Educational Services Limited 65% 65% The Hairdressing Academy & Col of Beauty DAS International Academy Maata Waka Enterprises 65% Waikato Institute of Education 64% The Film School 64% Workforce Development Limited 63% Adventure Education 62% Te Kohanga Reo National Trust Board 62% NZ College of Early Childhood Education 62% Aromaflex Academy 60% East Auckland Performing Arts Limited 60% Te Ata Hou Trust 60% Elite Int School Of Beauty Therapy 59% Queens Academic Group Limited 59% Te Wananga Whare Tapere O Takitimu 59% Te Kura Motuhake o Te Ataarangi Inc EastBay Rural Education Activities Inc. 58% National College of Security Personnel ICL Business School 57% 168 The Professional Bar & Restaurant School

Disclaimer: The results in this report are generated from data submitted by Tertiary Education Organisations. While efforts have been made to verify the information, the Tertiary Education Commission does not attest to the accuracy or completeness of the results.

Report Version: 2
Asset ID: M0004v02





Air Hawke's Bay Ltd

Organisation Type: **Private Training Establishment**Year: **2013** Fund: **Student Achievement Component**



This measure shows the proportion of courses in a given year that are successfully completed.



Completion of **Qualifications**

This measure shows the proportion of students in a given year who complete a qualification.

| | | Median: | 85% | | | Median: | 80% |
|-----|--|---------|-----|-----|--|---------|-----|
| 169 | Community Colleges New Zealand Ltd | | 71% | 169 | Naturopathic College of New Zealand | | 51% |
| 170 | Premier Hairdressing Academy | | 71% | 170 | Queens Academic Group Limited | | 49% |
| 171 | Agribusiness Training Limited | | 70% | 171 | Aperfield Montessori Trust | | 49% |
| 172 | Te Kohanga Reo National Trust Board | | 70% | 172 | Trade Education Limited | | 46% |
| 173 | BEST Pacific Institute of Education Ltd | | 70% | 173 | Southern Wings Limited | | 42% |
| 174 | Waikato Aero Club (Inc) | | 69% | 174 | HLC | | 40% |
| 175 | The Professional Bar & Restaurant School | | 68% | 175 | Bay of Plenty College of Homeopathy Ltd | | 40% |
| 176 | EastBay Rural Education Activities Inc. | | 68% | 176 | Media Design School Limited | | 39% |
| 177 | Future Skills Academy Limited | | 67% | 177 | Maata Waka Enterprises | | 39% |
| 178 | Construction Trade Training Unit | | 67% | 178 | Success Maker Education Centre | | 39% |
| 179 | Wellcare Education Limited | | 67% | 179 | ІТТІ | | 38% |
| 180 | Success Maker Education Centre | | 67% | 180 | Mara Marketing Limited | | 37% |
| 181 | Whitireia New Zealand Limited | | 66% | 181 | Aromaflex Academy | | 31% |
| 182 | SENZ Training and Employment Centre | | 66% | 182 | New Zealand College of Chinese Medicine | | 26% |
| 183 | Trade Education Limited | | 65% | 183 | International Aviation Academy of NZ Ltd | | 23% |
| 184 | Mara Marketing Limited | | 65% | 184 | National Council of YMCAs of New Zealand | | 23% |
| 185 | VETEL | | 64% | 185 | Queenstown Resort College | | 17% |
| 186 | ICL Business School | | 62% | 186 | Te Wananga Whare Tapere O Takitimu | | 15% |
| 187 | Te Wananga Whare Tapere O Takitimu | | 61% | 187 | Travel Careers & Training Limited | | 4% |
| 188 | Elliott Hairdressing Training Centre Ltd | | 52% | 188 | Laidlaw College Incorporated | | 3% |
| 189 | Pacific Training Institute (PTI) | | 51% | 189 | New Zealand Playcentre Federation Inc | | 2% |
| 190 | KAAT Trust | | 50% | 190 | Airways Training Centre | | |
| 191 | Alphacrucis Limited | | 43% | 190 | AMES Training and Resource Centre Ltd | | |
| 192 | The Film School | | 42% | 190 | Computer Power (NZ) Ltd (Spherion) | | |



This measure shows the proportion of students in a given year who progress to study at a higher level after completing a qualification at levels 1 - 4.



This measure shows the proportion of students in a given year that complete a qualification or re-enrol at the same tertiary education organisation in the following year.

Median: 77% Catholic Institute of Aotearoa NZ 56% Alphacrucis International College 56% 53% Aperfield Montessori Trust Agribusiness Training Limited 52% Ardmore Flying School 52% Lotus Holistic Centre Airways Training Centre 50% Nelson Technical Institute Ltd 49% **BEST Pacific Institute of Education Ltd** 48% Community Colleges New Zealand Ltd 47% **English Teaching College** 47% Alphacrucis Limited 43% Mara Marketing Limited 43% North Shore Language School 43% Pacific Training Institute (PTI) 42% The NZ School of Travel & Tourism 40% Naturopathic College of New Zealand 39% Advance Training Centres 39% Stotts Correspondence Education Ltd 37% 36% Literacy Aotearoa Success Maker Education Centre 35% Metro Training Services (MTS) 29% 192 EnterpriseMIT

Disclaimer: The results in this report are generated from data submitted by Tertiary Education Organisations. While efforts have been made to verify the information, the Tertiary Education Commission does not attest to the accuracy or completeness of the results.

Report Name: TEC-008594-2013-G001-Educational_Performance_Indicators-20140623_closed_SAC.pdf
Report Version: 2
Asset ID: M0004v02

Report Version: 2
Asset ID: M0004v02





Air Hawke's Bay Ltd

Organisation Type: **Private Training Establishment**Year: **2013** Fund: **Student Achievement Component**



This measure shows the proportion of courses in a given year that are successfully completed.

National Council of YMCAs of New Zealand

AMES Training and Resource Centre Ltd

Ecumenical Board of Theological Studies

Metro Training Services (MTS)

196

The NZ School of Travel & Tourism

Travel Careers & Training Limited

Mahurangi Technical Institute

200 Plant & Food Research200 Te Kotahitanga Training

Ellipse Institute

Computer Power (NZ) Ltd (Spherion)

Median:



Completion of **Qualifications**

This measure shows the proportion of students in a given year who complete a qualification.

| 85% | | | Median: | 80% |
|-----|-----|---|---------|-----|
| 35% | 190 | CTC Aviation Training (NZ) Limited | | |
| 33% | 190 | Ecumenical Board of Theological Studies | | |
| 32% | 190 | Ellipse Institute | | |
| 27% | 190 | Helicopter Flight Training Limited | | |
| 25% | 190 | Mahurangi Technical Institute | | |
| 4% | 190 | Metro Training Services (MTS) | | |
| 3% | 190 | New Zealand Inst of Fashion Tech Ltd | | |
| 0% | 190 | Plant & Food Research | | |
| 0% | 190 | Te Kotahitanga Training | | |
| 0% | 190 | The Film School | | |
| 0% | 190 | The NZ School of Travel & Tourism | | |



This measure shows the proportion of students in a given year who progress to study at a higher level after completing a qualification at levels 1 - 4.



This measure shows the proportion of students in a given year that complete a qualification or re-enrol at the same tertiary education organisation in the following year.

Median: 77% New Zealand Playcentre Federation Inc 19% Ellipse Institute 19% 17% Framework Solutions Limited Computer Power (NZ) Ltd (Spherion) 9% 5% Te Whare Wananga O Te Pihopatanga Chubb Training Solutions Ecumenical Board of Theological Studies 0% Plant & Food Research 0% Taranaki Educare Waikato Aero Club (Inc) Workbase

Disclaimer: The results in this report are generated from data submitted by Tertiary Education Organisations. While efforts have been made to verify the information, the Tertiary Education Commission does not attest to the accuracy or completeness of the results.

Report Name: TEC-008594-2013-G001-Educational_Performance_Indicators-20140623_closed_SAC.pdf
Report Version: 2
Asset ID: M0004v02

Page Title: Educational Performance & Contextual Information