

The Private Training Establishment sector

Year: 2013

Fund: Student Achievement




Level 1-2 Level 3-4 82% Level 5-6 82% Level 7-8 87%

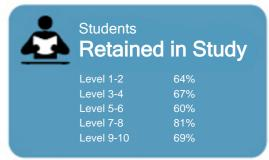
This measure shows the proportion of courses in a given year that are successfully completed.



This measure shows the proportion of students in a given year who complete a qualification.



This measure shows the proportion of students in a given year who progress to study at a higher level after completing a qualification at levels 1 - 4.



This measure shows the proportion of students in a given year that complete a qualification or re-enrol at the same tertiary education organisation in the following year.

About the Private Training Establishment sector Government expectations of the Private **Training Establishment sector**

In 2013 the TEC funded 198 Private Training Establishments (PTEs) through its Student Achievement Component fund...

.The size and characteristics of PTEs vary. Smaller specialised PTEs may offer a single qualification for fewer than 20 equivalent full-time students (EFTS). The largest PTEs may offer a range of qualifications to over a thousand EFTS. For these reasons comparing PTEs may be difficult.

The government expects PTEs to:

- Work with employers to ensure provision meets employment and
- Get at-risk young people into a career or further education
- Enable Maori and Pasifika learners to progress from foundation level education to higher levels of learning
- Improve adult literacy and numeracy

Tertiary Education Strategy

The Tertiary Education Strategy (TES) sets high expectations for TEO performance and prioritises an outcomes focus especially for industry, Maori and Pasifika learners and at risk young people.

_						
$\boldsymbol{\smallfrown}$	_	-	1	_	.,	1
С	u	n	τ	e	х	τ

Number of students in total: 48,070 27.889 Number of equivalent full-time student places:

Student ethnicity*		Level of study	
European	53%	Level 1-2	6%
Maori	29%	Level 3-4	47%
Pacific	18%	Level 5-6	30%
Asian	9%	Level 7-8	16%
Other	4%	Level 9-10	0%

*Total may exceed 100% as some students identify with more than one ethnicity.

Disclaimer: The results in this report are generated from data submitted by Tertiary Education Organisations. While efforts have been made to verify the information, the Tertiary Education Commission does not attest to the accuracy or completeness of the results

Report Version: 1 Asset ID: M0001v01

The Performance of Tertiary Education Organisations www.tec.govt.nz





New Zealand Training Centre

Organisation Type: Private Training Establishment Year: 2013 Fund: Student Achievement Component




This measure shows the proportion of courses in a given year that are successfully completed.



This measure shows the proportion of students in a given year who complete a qualification.



This measure shows the proportion of students in a given year who progress to study at a higher level after completing a qualification at levels 1 - 4.



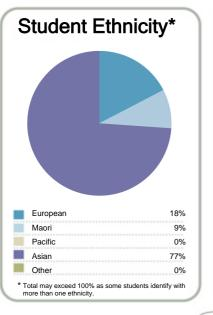
This measure shows the proportion of students in a given year that complete a qualification or re-enrol at the same tertiary education organisation in the following year.

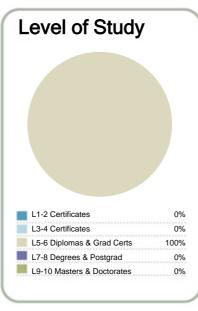
Context

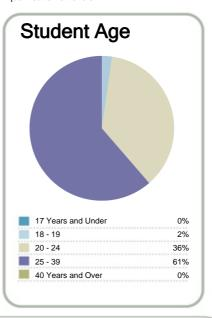
EFTS*: 22 Students: 31

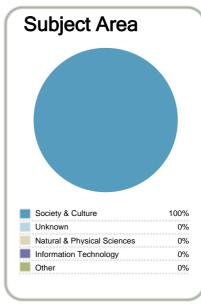
Further information about student characteristics may be available on the organisation's website.

* Number of equivalent full time students











Contacts

Hamilton 3247 New Zealand 07 839 1196

http://www.nztc.ac.nz

Disclaimer: The results in this report are generated from data submitted by Tertiary Education Organisations. While efforts have been made to verify the information, the Tertiary Education Commission does not attest to the accuracy or completeness of the results.

Report Name: TEC-008972-2013-G001-Educational Performance Indicators-20140623 closed SAC.pdf

Report Version: 2 Asset ID: M0002v02





New Zealand Training Centre

Organisation Type: **Private Training Establishment**Year: **2013** Fund: **Student Achievement Component**



This measure shows the proportion of courses in a given year that are successfully completed.



Completion of **Qualifications**

This measure shows the proportion of students in a given year who complete a qualification.



This measure shows the proportion of students in a given year who progress to study at a higher level after completing a qualification at levels 1 - 4.



This measure shows the proportion of students in a given year that complete a qualification or re-enrol at the same tertiary education organisation in the following year.

	Med	ian: 85%		Med	ian: 80%		
1	Helicopter Flight Training Limited	100%	1	Agribusiness Training Limited	100%	1	Lai
1	Manaakitanga Aotearoa Charitable Trust	100%	1	Air Hawke's Bay Ltd	100%	2	Ma
1	New Zealand School of Radio Limited	100%	1	AIS St Helens	100%	3	Wł
1	New Zealand Training Centre	100%	1	Alphacrucis Limited	100%	4	Pe
1	Palmerston North School of Design Ltd	100%	1	AMS Group Training	100%	5	AC
1	Pathways Bible and Mission College	100%	1	College of Law NZ	100%	6	NZ
1	Rapu Ki Rua Institute	100%	1	Eastwest Coll of Intercultural Studies	100%	7	Hu
1	Royal Business College Limited	100%	1	EDENZ Colleges Ltd	100%	8	Pa
1	Safety N Action Limited	100%	1	EnterpriseMIT	100%	9	Th
1	Safety 'n Action Limited	100%	1	ICL Business School	100%	10	Alp
1	Taranaki Educare	100%	1	Institute of Professional Legal Studies	100%	11	Ne
1	Te Ata Hou Trust	100%	1	Kyrewood Equestrian Centre Limited	100%	12	Ne
13	Eastwest Coll of Intercultural Studies	99%	1	Nelson Aviation College	100%	13	Th
14	Techtorium NZ Institute of IT Ltd	99%	1	New Zealand College of Chiropractic	100%	14	Fa
15	NZ School of Outdoor Studies Limited	99%	1	New Zealand Management Academies	100%	14	Lo
16	Literacy Aotearoa	99%	1	New Zealand School of Radio Limited	100%	14	Те
17	New Zealand College of Chiropractic	98%	1	New Zealand Tertiary College Limited	100%	17	Те
18	College of Law NZ	97%	1	New Zealand Training Centre	100%	18	Ma
19	Alpha Training Centre	97%	1	North Shore International Academy (NSIA)	100%	19	De
20	NZ Inst of Electrolysis & Beauty Therapy	96%	1	North Shore Language School	100%	20	Int
21	The College of Future Learning NZ Ltd	96%	1	NZ College of Massage	100%	21	Se
22	South Pacific Bible College	95%	1	NZ School of Acupuncture & TCM	100%	22	Ex
23	Peter Minturn (NZ) Goldsmith School	95%	1	Pacific Int Hotel Management School Ltd	100%	23	Alp
24	Nelson Aviation College	95%	1	Palmerston North School of Design Ltd	100%	24	Th

		Median:	23%
1	Laidlaw College Incorporated		95%
2	Manaakitanga Aotearoa Charitable Trust		90%
3	Whitecliffe College of Arts and Design		88%
4	Peter Minturn (NZ) Goldsmith School		83%
5	ACG Yoobee School of Design.		81%
6	NZ School of Outdoor Studies Limited		80%
7	Hungry Creek Art and Crafts School		67%
8	Patricks School of Hairdressing Limited		65%
9	The Sir Edmund Hillary Outdoor Pursuits		64%
10	Alphacrucis Limited		63%
11	New Zealand Management Academies		58%
12	New Zealand Career College Ltd		57%
13	The Learning Connexion Limited		55%
14	Faith Bible College		50%
14	Lotus Holistic Centre		50%
14	Te Ata Hou Trust		50%
17	Te Wananga Takiura		49%
18	Martin-Hautus		47%
19	Design and Arts College of NZ Ltd		45%
20	International Travel College of NZ		44%
21	Servilles Academy Limited		43%
22	Excel Ministries - Performing Arts		42%
23	Alphacrucis International College		41%
24	The Hairdressing College		41%

Median: 77% 1 Evolution School of Holistic Therapies 100% KAAT Trust 100% Manaakitanga Aotearoa Charitable Trust 100% Nelson Aviation College 100% Skills 4 Work Incorporated 100% Southern Wings Limited 100% Trinity Methodist Theological College 100% 8 College of Law NZ 98% New Zealand College of Chiropractic 98% NZ School of Outdoor Studies Limited 97% Techtorium NZ Institute of IT Ltd 12 HLC 96% Institute of Professional Legal Studies 96% Air Hawke's Bay Ltd 96% Toi Whakaari: NZ Drama School 95% International Aviation Academy of NZ Ltd 94% Mr Barber Training Centre 93% EDENZ Colleges Ltd 93% Eastwest Coll of Intercultural Studies 93% Sir George Seymour College 93% Travel Careers & Training Limited 93% Kyrewood Equestrian Centre Limited 92% South Seas Film & Television School Ltd 91% 24 Academy of Diving Trust 91%

Disclaimer: The results in this report are generated from data submitted by Tertiary Education Organisations. While efforts have been made to verify the information, the Tertiary Education Commission does not attest to the accuracy or completeness of the results.





New Zealand Training Centre

Organisation Type: **Private Training Establishment**Year: **2013** Fund: **Student Achievement Component**

23% 40% 40% 40% 40%

39% 38% 37% 37% 36%

35% 34% 34% 33% 33% 32% 32% 31% 31%



This measure shows the proportion of courses in a given year that are successfully completed.



Completion of **Qualifications**

This measure shows the proportion of students in a given year who complete a qualification.



This measure shows the proportion of students in a given year who progress to study at a higher level after completing a qualification at levels 1 - 4.



This measure shows the proportion of students in a given year that complete a qualification or re-enrol at the same tertiary education organisation in the following year.

							quali	fication at levels 1 - 4.	
	Median:	85%		M	1edian:	80%			Median:
25	Institute of Professional Legal Studies	95%	1	Pathways Bible and Mission College		100%	25	Advanced Training Academy Limited	
26	Patricks School of Hairdressing Limited	95%	1	Quantum Education Group QT Limited		100%	25	AIS St Helens	
27	Quantum Education Group Limited	95%	1	Raffles College of Design and Commerce		100%	25	Computer Power (NZ) Ltd (Spherion)	
28	Quantum Education Group QT Limited	95%	1	Rangi Ruru Early Childhood College		100%	25	Palmerston North School of Design Ltd	
29	North Shore International Academy (NSIA)	94%	1	Rapu Ki Rua Institute		100%	25	Te Kura Motuhake o Te Ataarangi Inc	
30	School of Business Ltd	94%	1	Safety 'n Action Limited		100%	30	Academy Group (NZ) Limited	
31	Toi Whakaari: NZ Drama School	94%	1	South Pacific Bible College		100%	31	ΙΤΤΙ	
32	Rangi Ruru Early Childhood College	94%	1	South Pacific College of Natural Medicin		100%	32	New Zealand Welding School	
33	North Shore Language School	94%	1	Te Tari Puna Ora O Aotearoa/NZ Childcare		100%	33	Naturopathic College of New Zealand	
34	Tectra Limited	94%	1	The College of Future Learning NZ Ltd		100%	34	Sir George Seymour College	
35	Ardmore Flying School	94%	1	The Cut Above Academy Limited		100%	35	Advance Training Centres	
36	Quantum Education Group ES Ltd	94%	1	Tipu Ora		100%	35	Praxis	
37	Pacific Int Hotel Management School Ltd	94%	1	Training For You Limited		100%	37	Travel Careers & Training Limited	
38	CTC Aviation Training (NZ) Limited	93%	1	Trinity Methodist Theological College		100%	38	The College of Future Learning NZ Ltd	
39	EnterpriseMIT	93%	1	Waikato Aero Club (Inc)		100%	39	Lifeway College	
40	Martin-Hautus	93%	1	Whitecliffe College of Arts and Design		100%	40	Workforce Development Limited	
41	Auckland City Training School	93%	41	NZ School of Outdoor Studies Limited		99%	41	BEST Pacific Institute of Education Ltd	
42	Mr Barber Training Centre	93%	42	Blueprint for Learning		99%	42	English Teaching College	
43	New Zealand College of Chinese Medicine	93%	43	Skills 4 Work Incorporated		99%	42	Raffles College of Design and Commerce	
44	Sir George Seymour College	93%	44	Good Shepherd College - Te Hepara Pai		97%	44	Avonmore Tertiary Institute	
45	Harrington\Vaughan Academy of Hairdress	92%	45	Sir George Seymour College		97%	45	Ministry Training College Of Nz	
46	CPS Training	92%	46	Toi Whakaari: NZ Drama School		96%	46	Agriculture New Zealand	
47	Whitecliffe College of Arts and Design	92%	47	NZ Inst of Electrolysis & Beauty Therapy		96%	47	Turanga Ararau	
48	South Seas Film & Television School Ltd	92%	48	Patricks School of Hairdressing Limited		96%	48	Evolution School of Holistic Therapies	

		Median:	77%
25	Blueprint for Learning		91%
26	The Hairdressing College		91%
27	NZ Inst of Electrolysis & Beauty Therapy		91%
28	School of Business Ltd		90%
29	Ministry Training College Of Nz		90%
30	The Sir Edmund Hillary Outdoor Pursuits		89%
31	Harrington\Vaughan Academy of Hairdress		89%
31	New Zealand School of Radio Limited		89%
33	Te Tari Puna Ora O Aotearoa/NZ Childcare		89%
34	Taruna College		89%
35	Queenstown Resort College		89%
36	Waikato School of Hairdressing Limited		88%
37	Animation College New Zealand Limited		88%
38	AMES Training and Resource Centre Ltd		88%
39	Alpha Training Centre		88%
40	ΙΠΤΙ		87%
41	Pathways Bible and Mission College		87%
42	Peter Minturn (NZ) Goldsmith School		86%
43	New Zealand Tertiary College Limited		86%
44	Rangi Ruru Early Childhood College		86%
45	Quantum Education Group QT Limited		86%
46	South Pacific Bible College		86%
47	South Pacific College of Natural Medicin		86%
48	Praxis		85%

Disclaimer: The results in this report are generated from data submitted by Tertiary Education Organisations. While efforts have been made to verify the information, the Tertiary Education Commission does not attest to the accuracy or completeness of the results.

The Performance of Tertiary Education Organisations www.tec.govt.nz





New Zealand Training Centre

Organisation Type: Private Training Establishment Year: 2013 Fund: Student Achievement Component



This measure shows the proportion of courses in a given year that are successfully completed.



Completion of Qualifications

This measure shows the proportion of students in a given year who complete a qualification.



This measure shows the proportion of students in a given year who progress to study at a higher level after completing a



This measure shows the proportion of students in a given year that complete a qualification or re-enrol at the same tertiary e following year.

Median: 77% 85% 85% 85% 85%

85%

84%

84% 84% 84%

83% 83% 83% 83%

83% 83% 83% 82% 82%

82%

82%

							quali	fication at levels 1 - 4.			edu	cation organisation in the following yea
	Median:	85%		Me	edian:	80%		N	/ledian:	23%		
49	New Zealand Inst of Fashion Tech Ltd	92%	49	Anamata PTE - Whakatane		95%	49	Harrington\Vaughan Academy of Hairdress		30%	49	Porse ECE Training (NZ) Limited
50	Land Based Training Limited	92%	50	The Learning Connexion Limited		95%	50	Academy of Diving Trust		30%	50	Te Wananga Takiura
51	Blueprint for Learning	91%	51	Alpha Training Centre		94%	51	New Zealand School of Education Limited		30%	51	Solomon Group
52	Good Shepherd College - Te Hepara Pai	91%	52	Wellpark College		93%	52	Tipu Ora		29%	51	Vineyard College
53	People Potential Limited	91%	53	ATC New Zealand		93%	53	The Hairdressing Academy & Col of Beauty		29%	53	International Pacific College NZ
54	Kyrewood Equestrian Centre Limited	91%	54	Mr Barber Training Centre		92%	54	Auckland City Training School		28%	54	The Cut Above Academy Limited
55	Air Hawke's Bay Ltd	91%	55	Manaakitanga Aotearoa Charitable Trust		91%	54	New Zealand Inst of Fashion Tech Ltd		28%	55	Ashton Warner Nanny Academy
56	New Zealand Tertiary College Limited	90%	56	Porse ECE Training (NZ) Limited		91%	56	Action Adventure		28%	56	Good Shepherd College - Te Hepara Pai
57	Te Kura Motuhake o Te Ataarangi Inc	90%	57	Land Based Training Limited		91%	57	Mara Marketing Limited		28%	57	Mahurangi Technical Institute
58	Academy of Diving Trust	90%	58	Te Ata Hou Trust		91%	58	EastBay Rural Education Activities Inc.		27%	58	Tipu Ora
59	Aperfield Montessori Trust	90%	59	Ashton Warner Nanny Academy		91%	59	New Zealand Institute of Sport		27%	59	New Zealand Inst of Fashion Tech Ltd
60	Animation College New Zealand Limited	89%	60	Harrington\Vaughan Academy of Hairdress		91%	60	DAS International Academy		27%	60	Servilles Academy Limited
61	New Zealand Management Academies	89%	61	Peter Minturn (NZ) Goldsmith School		90%	61	The Cut Above Academy Limited		27%	61	Hair to Train
62	Faith Bible College	89%	62	Auckland City Training School		90%	62	Quantum Education Group ES Ltd		27%	62	NZ Graduate School of Education Limited
63	South Pacific College of Natural Medicin	89%	63	NZ College of Early Childhood Education		90%	63	Training For You Limited		26%	63	ACG Yoobee School of Design.
64	NZ School of Food and Wine Ltd	89%	64	Community Colleges New Zealand Ltd		90%	64	NZ Institute of Education 2007 Limited		26%	64	Safety 'n Action Limited
65	Southern Wings Limited	89%	65	Advanced Training Academy Limited		88%	65	Onsite Education		25%	65	Palmerston North School of Design Ltd
66	New Zealand Career College Ltd	89%	66	People Potential Limited		88%	66	Anamata PTE - Whakatane		25%	66	International College of Camille
67	Academy Group (NZ) Limited	89%	67	International College of Camille		88%	67	Adventure Education		24%	67	AIS St Helens
68	EDENZ Colleges Ltd	89%	68	Academy Group (NZ) Limited		88%	68	NZ College of Massage		24%	68	Whitecliffe College of Arts and Design
69	Vineyard College	89%	69	School of Business Ltd		87%	69	The Professional Bar & Restaurant School		24%	69	Media Design School Limited
70	International Aviation Academy of NZ Ltd	89%	70	Carey Baptist College		87%	70	Corporate Academy Group		23%	70	People Potential Limited
71	Evolution School of Holistic Therapies	89%	71	Vineyard College		87%	71	ATC New Zealand		23%	71	New Zealand Career College Ltd
72	Action Adventure	89%	72	Waikato Institute for Leisure and Sport		87%	72	People Potential Limited		23%	72	AMS Group Training

Disclaimer: The results in this report are generated from data submitted by Tertiary Education Organisations. While efforts have been made to verify the information, the Tertiary Education Commission does not attest to the accuracy or completeness of the results.

Report Name: TEC-008972-2013-G001-Educational Performance Indicators-20140623 closed SAC.pdf Report Version: 2 Date Effective: 23 June, 2014 Page Title: Educational Performance & Contextual Information Asset ID: M0004v02 Date/Time Created: 20/07/2014 - 10:44

Cutoff Type: Closed





New Zealand Training Centre

Organisation Type: **Private Training Establishment**Year: **2013** Fund: **Student Achievement Component**



This measure shows the proportion of courses in a given year that are successfully completed.



Completion of **Qualifications**

This measure shows the proportion of students in a given year who complete a qualification.



This measure shows the proportion of students in a given year who progress to study at a higher level after completing a qualification at levels 1 - 4.



This measure shows the proportion of students in a given year that complete a qualification or re-enrol at the same tertiary education organisation in the following year.

lilai	are successiumy completed.		WIIC	complete a qualification.				fication at levels 1 - 4.	1		ucation organisation in the following year.	; leiliai y	
	Medi	an: 85%			Median:	80%		Media	n: 23	%	1	Median:	779
73	Crown Institute of Studies	89%	73	Excel Ministries - Performing Arts		86%	73	Auckland Hotel & Chefs Training School	229	6 73	MSL Training Ltd		82%
74	Ashton Warner Nanny Academy	89%	74	NZ School of Food and Wine Ltd		86%	73	MSL Training Ltd	229	6 73	NZ School of Food and Wine Ltd		82%
75	Bethlehem Institute Limited	88%	75	International Travel College of NZ		86%	73	New Zealand College of Chinese Medicine	229	6 73	Te Roopu A Iwi o Te Arawa		82%
76	Tipu Ora	88%	76	Academy of Diving Trust		86%	73	Te Roopu A Iwi o Te Arawa	229	6 76	NZ School of Acupuncture & TCM		82%
77	Queens Academic Group Limited	88%	77	Te Wananga Takiura		86%	73	Wellington Nannies College Limited	229	6 77	Construction Trade Training Unit		82%
78	The Cut Above Academy Limited	88%	78	New Zealand Career College Ltd		86%	78	Quantum Education Group Limited	229	6 78	Gestalt Institute of NZ		82%
79	Te Wananga Takiura	88%	79	Corporate Academy Group		86%	79	Hair to Train	229	6 79	Excel Ministries - Performing Arts		82%
80	Te Tari Puna Ora O Aotearoa/NZ Childcare	88%	80	Taruna College		86%	80	Ashton Warner Nanny Academy	219	6 80	Academy Group (NZ) Limited		82%
81	Sue's Computer Training Company	87%	81	Quantum Education Group ES Ltd		85%	81	Learning Post Ltd	209	6 81	Land Based Training Limited		81%
82	Praxis	87%	82	Aronui Technical Training Centre		85%	82	Netcor Campus (NZ Education & Tourism)	199	6 81	Pacific Int Hotel Management School Ltd		81%
83	International College of Camille	87%	83	South Seas Film & Television School Ltd		85%	83	PEI	199	6 83	Bethlehem Institute Limited		81%
84	Laidlaw College Incorporated	87%	84	Animation College New Zealand Limited		85%	84	Elliott Hairdressing Training Centre Ltd	189	6 83	Hungry Creek Art and Crafts School		81%
85	Waikato School of Hairdressing Limited	87%	85	Ministry Training College Of Nz		85%	85	Quantum Education Group QT Limited	189	6 85	Air New Zealand Aviation Institute		81%
86	New Zealand Skydiving School Ltd	86%	86	ACG Yoobee School of Design.		83%	86	Metro Training Services (MTS)	189	6 86	Wellcare Education Limited		80%
87	New Zealand Institute of Sport	86%	87	Faith Bible College		83%	87	North Shore Language School	189	6 87	Target Education		80%
88	Raffles College of Design and Commerce	86%	88	Sue's Computer Training Company		83%	88	Waikato School of Hairdressing Limited	179	6 88	Ag Challenge Limited		80%
89	Waikato Institute for Leisure and Sport	86%	89	The Hairdressing College		83%	89	Rapu Ki Rua Institute	169	6 89	Wellington Nannies College Limited		79%
90	Air New Zealand Aviation Institute	86%	90	Waikato School of Hairdressing Limited		83%	90	EDENZ Colleges Ltd	159	6 90	New Zealand Training Centre		79%
91	Carey Baptist College	86%	91	EastBay Rural Education Activities Inc.		81%	91	Te Kohanga Reo National Trust Board	159	6 91	Action Adventure		79%
92	Advanced Training Academy Limited	86%	92	New Zealand Skydiving School Ltd		81%	92	Tectra Limited	159	6 92	The National School of Aesthetics		79%
93	The Sir Edmund Hillary Outdoor Pursuits	86%	93	NZ Institute of Education 2007 Limited		81%	93	Taratahi Agricultural Training Centre	159	6 93	Wellpark College		78%
94	International Pacific College NZ	86%	94	New Zealand Institute of Sport		81%	94	Vineyard College	149	6 94	Lifeway College		78%
95	HLC	86%	95	Praxis		80%	95	Waikato Institute for Leisure and Sport	149	6 95	Faith Bible College		78%
96	Trinity Methodist Theological College	86%	96	G & H Training		80%	96	Aromaflex Academy	149	6 96	Anamata PTE - Whakatane		78%

Disclaimer: The results in this report are generated from data submitted by Tertiary Education Organisations. While efforts have been made to verify the information, the Tertiary Education Commission does not attest to the accuracy or completeness of the results.

Report Name: TEC-008972-2013-G001-Educational_Performance_Indicators-20140623_closed_SAC.pdf

Report Version: 2

Asset ID: M0004v02

Report Name: TEC-008972-2013-G001-Educational_Performance_Indicators-20140623_closed_SAC.pdf

Page Title: Educational Performance & Contextual Information





New Zealand Training Centre

Organisation Type: **Private Training Establishment**Year: **2013** Fund: **Student Achievement Component**



This measure shows the proportion of courses in a given year that are successfully completed.



Completion of **Qualifications**

This measure shows the proportion of students in a given year who complete a qualification.



This measure shows the proportion of students in a given year who progress to study at a higher level after completing a qualification at levels 1 - 4.



This measure shows the proportion of students in a given year that complete a qualification or re-enrol at the same tertiary education organisation in the following year.

	, , , , , , , , , , , , , , , , , , , ,			1			quali	ification at levels 1 - 4.	3		edu	ication organisation in the following year.		,
	Me	edian: 859	%	ı	Median:	80%			Median:	23%			Median:	77%
97	Catholic Institute of Aotearoa NZ	869	% 97	Taranaki Educare		80%	97	Crown Institute of Studies		13%	97	CPS Training		78%
98	AMS Group Training	869	% 98	Auckland Hotel & Chefs Training School		79%	98	Whitireia New Zealand Limited		13%	98	North Shore International Academy (NSIA)		78%
99	NZ School of Acupuncture & TCM	869	% 99	New Zealand Welding School		79%	99	Agribusiness Training Limited		12%	99	NZ Institute of Education 2007 Limited		78%
100	NZ Institute of Education 2007 Limited	869	% 100	Air New Zealand Aviation Institute		79%	100	National College of Security Personnel		11%	100	Rapu Ki Rua Institute		77%
101	Airways Training Centre	859	% 101	Advance Training Centres		79%	101	School of Business Ltd		11%	101	Auckland Hotel & Chefs Training School		77%
102	The Learning Connexion Limited	859	% 102	Bethlehem Institute Limited		79%	102	Nelson Technical Institute Ltd		11%	102	Quantum Education Group Limited		77%
103	Porse ECE Training (NZ) Limited	859	% 103	Waikato Institute of Education		79%	103	Samala Robinson Academy Ltd		10%	103	Laidlaw College Incorporated		77%
104	Servilles Academy Limited	859	% 104	MSL Training Ltd		79%	104	Polyethnic Institute of Studies		10%	104	Polyethnic Institute of Studies		76%
105	International Travel College of NZ	859	% 105	Quantum Education Group Limited		78%	104	Stotts Correspondence Education Ltd		10%	105	New Zealand Institute of Sport		76%
106	Taruna College	849	% 106	Avonmore Tertiary Institute		78%	106	Air New Zealand Aviation Institute		10%	106	ATC New Zealand		76%
107	Bay of Plenty College of Homeopathy Ltd	849	% 107	Servilles Academy Limited		78%	107	Waikato Institute of Education		10%	107	International Travel College of NZ		76%
108	Fairview Educational Services Limited	849	% 108	NZ Graduate School of Education Limited		77%	108	Kyrewood Equestrian Centre Limited		9%	108	Netcor Campus (NZ Education & Tourism)		76%
109	Ag Challenge Limited	849	% 109	Agriculture New Zealand		77%	108	NZ Inst of Electrolysis & Beauty Therapy		9%	109	The College of Future Learning NZ Ltd		76%
110	Maata Waka Enterprises	849	% 110	Martin-Hautus		77%	108	Solomon Group		9%	110	Tectra Limited		76%
111	MSL Training Ltd	849	% 111	SAE Institute		76%	111	New Zealand School of Radio Limited		8%	111	New Zealand College of Chinese Medicine		75%
112	Wellpark College	839	% 112	Adventure Education		75%	112	Ag Challenge Limited		8%	112	New Zealand Management Academies		75%
113	The Hairdressing College	839	% 113	Hungry Creek Art and Crafts School		75%	112	Elite Int School Of Beauty Therapy		8%	113	Corporate Academy Group		75%
114	Excel Ministries - Performing Arts	839	% 114	Turanga Ararau		75%	114	Mahurangi Technical Institute		8%	113	CTC Aviation Training (NZ) Limited		75%
115	New Zealand Playcentre Federation Inc	839	% 115	Catholic Institute of Aotearoa NZ		75%	115	Land Based Training Limited		7%	113	Martin-Hautus		75%
116	Queenstown Resort College	839	% 116	The National School of Aesthetics		75%	116	Trade Education Limited		7%	113	Trade Education Limited		75%
117	AIS St Helens	839	% 117	KAAT Trust		75%	117	Aronui Technical Training Centre		7%	117	Auckland City Training School		74%
118	Media Design School Limited	829	% 118	English Teaching College		75%	118	NZ School of Food and Wine Ltd		7%	118	Royal Business College Limited		74%
119	Hungry Creek Art and Crafts School	829	% 119	Polyethnic Institute of Studies		74%	119	Community Colleges New Zealand Ltd		6%	119	Turanga Ararau		74%
120	English Teaching College	829	% 120	Ag Challenge Limited		74%	120	Porse ECE Training (NZ) Limited		6%	120	New Zealand Skydiving School Ltd		73%

Disclaimer: The results in this report are generated from data submitted by Tertiary Education Organisations. While efforts have been made to verify the information, the Tertiary Education Commission does not attest to the accuracy or completeness of the results.

Cutoff Type: Closed
Date Effective: 23 June, 2014
Date/Time Created: 20/07/2014 - 10:44

Asset ID: M0004v02

The Performance of Tertiary Education Organisations www.tec.govt.nz





New Zealand Training Centre

Organisation Type: Private Training Establishment Year: 2013 Fund: Student Achievement Component



This measure shows the proportion of courses in a given year that are successfully completed.



Completion of Qualifications

This measure shows the proportion of students in a given year who complete a qualification.



This measure shows the proportion of students in a given year who progress to study at a higher level after completing a qualification at levels 1 - 4.



This measure shows the proportion of students in a given year that complete a qualification or re-enrol at the same tertiary education organisation in the following year

		Median:	85%			Median:	80%
121	Turanga Ararau		82%	121	Techtorium NZ Institute of IT Ltd		73%
122	NZ College of Massage		82%	122	Literacy Aotearoa		73%
123	Aromaflex Academy		82%	123	Te Roopu A Iwi o Te Arawa		73%
124	ACG Yoobee School of Design.		82%	124	Taratahi Agricultural Training Centre		72%
125	Auckland Hotel & Chefs Training School		82%	125	Construction Trade Training Unit		72%
126	The National School of Aesthetics		81%	126	Workforce Development Limited		71%
127	Target Education		81%	127	Fairview Educational Services Limited		71%
128	Advance Training Centres		81%	128	Premier Hairdressing Academy		71%
129	Skills 4 Work Incorporated		81%	129	Lotus Holistic Centre		71%
130	Corporate Academy Group		81%	130	Solomon Group		71%
131	NZ Graduate School of Education Limited		81%	131	Tectra Limited		70%
132	Taratahi Agricultural Training Centre		81%	132	The Sir Edmund Hillary Outdoor Pursuits		70%
133	Solomon Group		81%	133	Evolution School of Holistic Therapies		70%
134	Ministry Training College Of Nz		81%	134	Netcor Campus (NZ Education & Tourism)		70%
135	Nelson Technical Institute Ltd		81%	135	Onsite Education		70%
136	Agriculture New Zealand		81%	136	The Hairdressing Academy & Col of Beauty		69%
137	Design and Arts College of NZ Ltd		81%	137	Design and Arts College of NZ Ltd		68%
138	NZ College of Early Childhood Education		80%	138	Elite Int School Of Beauty Therapy		68%
139	Waikato Institute of Education		80%	139	New Zealand School of Education Limited		68%
140	Adventure Education		80%	140	Hair to Train		67%
141	Naturopathic College of New Zealand		80%	141	CPS Training		67%
142	New Zealand School of Education Limited		80%	142	Ardmore Flying School		66%
143	Te Roopu A Iwi o Te Arawa		80%	143	Whitireia New Zealand Limited		65%
144	Polyethnic Institute of Studies		80%	144	Safety N Action Limited		65%

	Me	edian:	23%		
121	Taruna College		5%	121	Premier
122	Blueprint for Learning		5%	122	Quantur
123	Target Education		5%	123	Design a
124	Premier Hairdressing Academy		5%	124	Aronui T
125	Safety 'n Action Limited		5%	125	NZ Colle
126	Mr Barber Training Centre		5%	126	Elliott Ha
127	Wellcare Education Limited		4%	127	Avonmo
128	AMS Group Training		4%	128	Agricult
129	International College of Camille		3%	129	Bay of F
130	Construction Trade Training Unit		3%	129	Onsite E
131	G & H Training		2%	129	Sue's C
132	Alpha Training Centre		0%	132	Carey B
132	Ellipse Institute		0%	133	Training
132	Fairview Educational Services Limited		0%	134	Patricks
132	Framework Solutions Limited		0%	134	Vet Nurs
132	HLC		0%	136	New Zea
132	New Zealand Tertiary College Limited		0%	137	Waikato
132	Pacific Training Institute (PTI)		0%	138	Samala
132	Plant & Food Research		0%	139	Raffles
132	Success Maker Education Centre		0%	140	G&HT
				141	Whitireia

edu	ication organisation in the following year.		
		Median:	77%
121	Premier Hairdressing Academy		73%
122	Quantum Education Group ES Ltd		73%
123	Design and Arts College of NZ Ltd		73%
124	Aronui Technical Training Centre		73%
125	NZ College of Massage		72%
126	Elliott Hairdressing Training Centre Ltd		72%
127	Avonmore Tertiary Institute		72%
128	Agriculture New Zealand		72%
129	Bay of Plenty College of Homeopathy Ltd		71%
129	Onsite Education		71%
129	Sue's Computer Training Company		71%
132	Carey Baptist College		71%
133	Training For You Limited		71%
134	Patricks School of Hairdressing Limited		71%
134	Vet Nurse plus Limited		71%
136	New Zealand Welding School		71%
137	Waikato Institute for Leisure and Sport		71%
138	Samala Robinson Academy Ltd		71%
139	Raffles College of Design and Commerce		71%
140	G & H Training		71%
141	Whitireia New Zealand Limited		70%
142	SAE Institute		69%
143	The Learning Connexion Limited		68%
144	Advanced Training Academy Limited		68%

Disclaimer: The results in this report are generated from data submitted by Tertiary Education Organisations. While efforts have been made to verify the information, the Tertiary Education Commission does not attest to the accuracy or completeness of the results.

Report Name: TEC-008972-2013-G001-Educational Performance Indicators-20140623 closed SAC.pdf Report Version: 2 Page Title: Educational Performance & Contextual Information Asset ID: M0004v02





New Zealand Training Centre

Median:

Organisation Type: **Private Training Establishment**Year: **2013** Fund: **Student Achievement Component**



This measure shows the proportion of courses in a given year that are successfully completed.

145 Elite Int School Of Beauty Therapy

152 Aronui Technical Training Centre

154 Samala Robinson Academy Ltd

The Hairdressing Academy & Col of Beauty

East Auckland Performing Arts Limited

National College of Security Personnel

Netcor Campus (NZ Education & Tourism)

146 New Zealand Welding School

147 Onsite Education

151 SAE Institute

ATC New Zealand

153 Lotus Holistic Centre

157 Training For You Limited

159 Anamata PTE - Whakatane

Avonmore Tertiary Institute

164 Workforce Development Limited165 DAS International Academy

167 Alphacrucis International College

Gestalt Institute of NZ

168 Vet Nurse plus Limited

155 Lifeway College

156 G & H Training

162 Hair to Train

149

160



Completion of **Qualifications**

This measure shows the proportion of students in a given year who complete a qualification.

85%			Median:	80%
80%	145	DAS International Academy		65%
80%	146	Gestalt Institute of NZ		65%
79%	147	SENZ Training and Employment Centre		65%
79%	148	International Pacific College NZ		65%
79%	149	Vet Nurse plus Limited		65%
78%	150	Crown Institute of Studies		64%
78%	151	VETEL		64%
78%	152	Action Adventure		62%
78%	153	Samala Robinson Academy Ltd		61%
78%	154	Wellcare Education Limited		61%
77%	155	Alphacrucis International College		59%
77%	156	The Professional Bar & Restaurant School		58%
77%	157	Nelson Technical Institute Ltd		58%
75%	158	East Auckland Performing Arts Limited		58%
75%	159	BEST Pacific Institute of Education Ltd		57%
75%	160	Te Kohanga Reo National Trust Board		57%
75%	161	Te Kura Motuhake o Te Ataarangi Inc		57%
74%	162	Pacific Training Institute (PTI)		56%
73%	163	National College of Security Personnel		55%
73%	164	Royal Business College Limited		55%
73%	165	Target Education		54%
72%	166	Future Skills Academy Limited		54%
72%	167	Elliott Hairdressing Training Centre Ltd		52%
71%	168	Lifeway College		52%



This measure shows the proportion of students in a given year who progress to study at a higher level after completing a qualification at levels 1 - 4.



This measure shows the proportion of students in a given year that complete a qualification or re-enrol at the same tertiary education organisation in the following year.

New Zealand School of Education Limited 66% Crown Institute of Studies 66% Taratahi Agricultural Training Centre 66% Fairview Educational Services Limited 65% The Hairdressing Academy & Col of Beauty 65% DAS International Academy Maata Waka Enterprises 65% Waikato Institute of Education 64% The Film School 64% Workforce Development Limited 63% Adventure Education 62% Te Kohanga Reo National Trust Board 62% NZ College of Early Childhood Education 62% Aromaflex Academy 60% East Auckland Performing Arts Limited 60% Te Ata Hou Trust 60% Elite Int School Of Beauty Therapy 59% Queens Academic Group Limited 59% Te Wananga Whare Tapere O Takitimu 59% Te Kura Motuhake o Te Ataarangi Inc EastBay Rural Education Activities Inc. 58% National College of Security Personnel ICL Business School 57% 168 The Professional Bar & Restaurant School

Disclaimer: The results in this report are generated from data submitted by Tertiary Education Organisations. While efforts have been made to verify the information, the Tertiary Education Commission does not attest to the accuracy or completeness of the results.

Report Name: TEC-008972-2013-G001-Educational_Performance_Indicators-20140623_closed_SAC.pdf
Report Version: 2
Asset ID: M0004v02

Report Name: TEC-008972-2013-G001-Educational_Performance_Indicators-20140623_closed_SAC.pdf

Page Title: Educational Performance & Contextual Information





New Zealand Training Centre

Organisation Type: **Private Training Establishment**Year: **2013** Fund: **Student Achievement Component**

Median: 23%



This measure shows the proportion of courses in a given year that are successfully completed.



Completion of **Qualifications**

This measure shows the proportion of students in a given year who complete a qualification.

		Median:	85%			Median:	80%
169	Community Colleges New Zealand Ltd		71%	169	Naturopathic College of New Zealand		51%
170	Premier Hairdressing Academy		71%	170	Queens Academic Group Limited		49%
171	Agribusiness Training Limited		70%	171	Aperfield Montessori Trust		49%
172	Te Kohanga Reo National Trust Board		70%	172	Trade Education Limited		46%
173	BEST Pacific Institute of Education Ltd		70%	173	Southern Wings Limited		42%
174	Waikato Aero Club (Inc)		69%	174	HLC		40%
175	The Professional Bar & Restaurant School		68%	175	Bay of Plenty College of Homeopathy Ltd		40%
176	EastBay Rural Education Activities Inc.		68%	176	Media Design School Limited		39%
177	Future Skills Academy Limited		67%	177	Maata Waka Enterprises		39%
178	Construction Trade Training Unit		67%	178	Success Maker Education Centre		39%
179	Wellcare Education Limited		67%	179	ITTI		38%
180	Success Maker Education Centre		67%	180	Mara Marketing Limited		37%
181	Whitireia New Zealand Limited		66%	181	Aromaflex Academy		31%
182	2 SENZ Training and Employment Centre		66%	182	New Zealand College of Chinese Medicine		26%
183	3 Trade Education Limited		65%	183	International Aviation Academy of NZ Ltd		23%
184	4 Mara Marketing Limited		65%	184	National Council of YMCAs of New Zealand		23%
185	VETEL		64%	185	Queenstown Resort College		17%
186	ICL Business School		62%	186	Te Wananga Whare Tapere O Takitimu		15%
187	Te Wananga Whare Tapere O Takitimu		61%	187	Travel Careers & Training Limited		4%
188	Elliott Hairdressing Training Centre Ltd		52%	188	Laidlaw College Incorporated		3%
189	Pacific Training Institute (PTI)		51%	189	New Zealand Playcentre Federation Inc		2%
190	KAAT Trust		50%	190	Airways Training Centre		
191	Alphacrucis Limited		43%	190	AMES Training and Resource Centre Ltd		
192	The Film School		42%	190	Computer Power (NZ) Ltd (Spherion)		



This measure shows the proportion of students in a given year who progress to study at a higher level after completing a qualification at levels 1 - 4.



This measure shows the proportion of students in a given year that complete a qualification or re-enrol at the same tertiary education organisation in the following year.

	oanon organioanon in the following your		
		Median:	77%
169	Catholic Institute of Aotearoa NZ		56%
170	Alphacrucis International College		56%
171	Aperfield Montessori Trust		53%
172	Agribusiness Training Limited		52%
173	Ardmore Flying School		52%
174	Lotus Holistic Centre		51%
175	Airways Training Centre		50%
176	Nelson Technical Institute Ltd		49%
177	BEST Pacific Institute of Education Ltd		48%
178	Community Colleges New Zealand Ltd		47%
179	English Teaching College		47%
180	Alphacrucis Limited		43%
181	Mara Marketing Limited		43%
182	North Shore Language School		43%
183	Pacific Training Institute (PTI)		42%
184	The NZ School of Travel & Tourism		40%
185	Naturopathic College of New Zealand		39%
186	Advance Training Centres		39%
187	Stotts Correspondence Education Ltd		37%
188	Literacy Aotearoa		36%
189	Success Maker Education Centre		35%
190	Metro Training Services (MTS)		32%
191	PEI		29%
192	EnterpriseMIT		20%

Disclaimer: The results in this report are generated from data submitted by Tertiary Education Organisations. While efforts have been made to verify the information, the Tertiary Education Commission does not attest to the accuracy or completeness of the results.

Report Name: TEC-008972-2013-G001-Educational_Performance_Indicators-20140623_closed_SAC.pdf

Report Version: 2
Asset ID: M0004v02

Page Title: Educational Performance & Contextual Information

Date/





New Zealand Training Centre

Organisation Type: **Private Training Establishment**Year: **2013** Fund: **Student Achievement Component**



This measure shows the proportion of courses in a given year that are successfully completed.



Completion of **Qualifications**

This measure shows the proportion of students in a given year who complete a qualification.

	Student Progresssion to Higher Level Study
--	--

This measure shows the proportion of students in a given year who progress to study at a higher level after completing a qualification at levels 1 - 4.



This measure shows the proportion of students in a given year that complete a qualification or re-enrol at the same tertiary education organisation in the following year.

Median: 77% New Zealand Playcentre Federation Inc 19% Ellipse Institute 19% 17% Framework Solutions Limited Computer Power (NZ) Ltd (Spherion) 9% 5% Te Whare Wananga O Te Pihopatanga Chubb Training Solutions Ecumenical Board of Theological Studies 0% Plant & Food Research 0% Taranaki Educare Waikato Aero Club (Inc) Workbase

	Medi	an: 8	85%		Med	ian:	80%
193	National Council of YMCAs of New Zealand	3	35%	190	CTC Aviation Training (NZ) Limited		
194	AMES Training and Resource Centre Ltd	3	33%	190	Ecumenical Board of Theological Studies		
195	Metro Training Services (MTS)	3	32%	190	Ellipse Institute		
196	The NZ School of Travel & Tourism	2	27%	190	Helicopter Flight Training Limited		
197	Ecumenical Board of Theological Studies	2	25%	190	Mahurangi Technical Institute		
198	Travel Careers & Training Limited		4%	190	Metro Training Services (MTS)		
199	Computer Power (NZ) Ltd (Spherion)		3%	190	New Zealand Inst of Fashion Tech Ltd		
200	Ellipse Institute		0%	190	Plant & Food Research		
200	Mahurangi Technical Institute		0%	190	Te Kotahitanga Training		
200	Plant & Food Research		0%	190	The Film School		
200	Te Kotahitanga Training		0%	190	The NZ School of Travel & Tourism		

Disclaimer: The results in this report are generated from data submitted by Tertiary Education Organisations. While efforts have been made to verify the information, the Tertiary Education Commission does not attest to the accuracy or completeness of the results.

Report Name: TEC-008972-2013-G001-Educational_Performance_Indicators-20140623_closed_SAC.pdf
Report Version: 2
Asset ID: M0004v02

Report Version: 2
Page Title: Educational Performance & Contextual Information
Page Title: Educational Performance & Contextual Information
Date/Time Created: 20/07/2014 - 10:44