

The Private Training Establishment sector




Level 1-2 72% Level 3-4 81% Level 5-6 82% Level 7-8

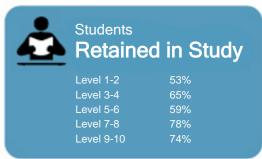
This measure shows the proportion of courses in a given year that are successfully completed.



This measure shows the proportion of students in a given year who complete a qualification.



This measure shows the proportion of students in a given year who progress to study at a higher level after completing a qualification at levels 1 - 4.



This measure shows the proportion of students in a given year that complete a qualification or re-enrol at the same tertiary education organisation in the following year.

About the Private Training Establishment sector Government expectations of the Private **Training Establishment sector**

In 2011, the TEC funded 200 individual Private Training Establishments (PTEs) through its Student Achievement Component fund, for fewer than 20 to over 1,500 equivalent full-time student places.

Comparing PTEs may be difficult due to additional funding for some PTEs, and also the different sizes of PTEs.

The nature of enrolments at a specific PTE will influence its performance as well as the quality of the provision. For example, part-time and extra-mural students often have work or family commitments and cannot devote as much time and energy to their studies. They may also have different study goals.

An increase in enrolments in lengthy qualifications in 2011 may lower some TEOs' qualification completion rate

The government expects PTEs to:

- Enable students to complete high-quality qualifications that lead to employment or higher-level education
- Deliver tailored learning opportunities, such as marae and iwi-based provision and Pasifika learning enviornments and training
- Provide speicalised qualifications and training

Tertiary Education Strategy

The Tertiary Education Strategy calls for better performance from the tertiary education sector as well as raising achievment for all learners under 25, and for Māori and Pacific learners.

Year: 2011

Number of students in total: 53.363 28.473 Number of equivalent full-time student places:

| Student ethnicity* | | Level of study | |
|--------------------|-----|----------------|-----|
| European | 52% | Level 1-2 | 1% |
| Maori | 28% | Level 3-4 | 52% |
| Pacific | 16% | Level 5-6 | 29% |
| Asian | 11% | Level 7-8 | 17% |
| Other | 3% | Level 9-10 | 0% |

*Total may exceed 100% as some students identify with more than one ethnicity.

Disclaimer: The results in this report are generated from data submitted by Tertiary Education Organisations. While efforts have been made to verify the information, the Tertiary Education Commission does not attest to the accuracy or completeness of the results

Report Version: 1 Asset ID: M0001v01 Cutoff Type: Closed

Report Name: TEC-008698-2011-G001-Educational Performance Indicators-20120727 closed.pdf

Date Effective: 27 July, 2012 Date/Time Created: 10/09/2012 - 18:43





The College of Future Learning NZ Ltd Organisation Type: Private Training Establishment Year: 2011




This measure shows the proportion of courses in a given year that are successfully completed.



This measure shows the proportion of students in a given year who complete a qualification.



This measure shows the proportion of students in a given year who progress to study at a higher level after completing a qualification at levels 1 - 4.



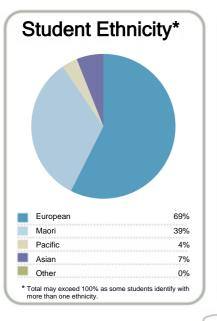
This measure shows the proportion of students in a given year that complete a qualification or re-enrol at the same tertiary education organisation in the following year.

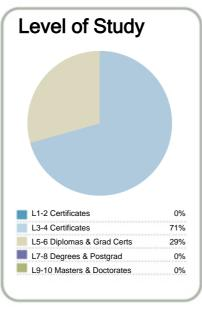
Context

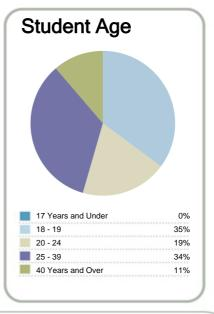
EFTS*: 24
Students: 33

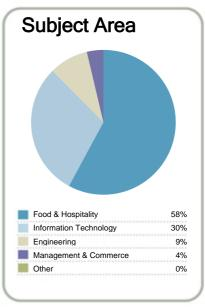
Further information about student characteristics may be available on the organisation's website.

* Number of equivalent full time students.











http://www.futurecol.co.nz

Disclaimer: The results in this report are generated from data submitted by Tertiary Education Organisations. While efforts have been made to verify the information, the Tertiary Education Commission does not attest to the accuracy or completeness of the results.

Cutoff Type: Closed Date Effective: 27 July, 2012 Date/Time Created: 10/09/2012 - 18:43





The College of Future Learning NZ Ltd

Organisation Type: **Private Training Establishment** Year: **2011**



This measure shows the proportion of courses in a given year that are successfully completed.



Completion of **Qualifications**

This measure shows the proportion of students in a given year who complete a qualification.



This measure shows the proportion of students in a given year who progress to study at a higher level after completing a qualification at levels 1 - 4.



This measure shows the proportion of students in a given year that complete a qualification or re-enrol at the same tertiary education organisation in the following year.

| | | | | | | | quan | iloation at levels 1 4. | | Cut | ication organisation in the following year. | | |
|----|---|--------|---|---|---------|------|------|---|-------------|-----|---|---------|------|
| | Media | n: 86% | | · | Median: | 80% | | | Median: 23% | | | Median: | 75% |
| 1 | EDENZ Colleges Ltd | 100% | 1 | Action Adventure | | 100% | 1 | Te Kura Motuhake o Te Ataarangi Inc | 100% | 1 | Air New Zealand Aviation Institute | | 100% |
| 1 | Manaakitanga Aotearoa Charitable Trust | 100% | 1 | Advance Training Centres | | 100% | 2 | Manaakitanga Aotearoa Charitable Trust | 94% | 1 | EDENZ Colleges Ltd | | 100% |
| 1 | North Shore Language School | 100% | 1 | Agribusiness Training Limited | | 100% | 3 | Yoobee School of Design. | 80% | 1 | Manaakitanga Aotearoa Charitable Trust | | 100% |
| 1 | NZ School of Outdoor Studies Limited | 100% | 1 | Agriculture New Zealand | | 100% | 4 | NZ School of Outdoor Studies Limited | 78% | 1 | New Zealand School of Radio Limited | | 100% |
| 1 | Occupational Safety Management (NZ) Ltd | 100% | 1 | AIS St Helens | | 100% | 5 | New Zealand Career College Ltd | 68% | 5 | NZ School of Outdoor Studies Limited | | 98% |
| 1 | Peter Minturn (NZ) Goldsmith School | 100% | 1 | AMES Training and Resource Centre Ltd | | 100% | 6 | Whitecliffe College of Arts and Design | 68% | 6 | College of Law NZ | | 98% |
| 1 | Solomon Group | 100% | 1 | AMS Group Training | | 100% | 7 | Hungry Creek Art and Crafts School | 67% | 7 | Corporate Academy Group | | 97% |
| 1 | Taranaki Educare | 100% | 1 | Ardmore Flying School | | 100% | 7 | The Sir Edmund Hillary Outdoor Pursuits | 67% | 8 | The Film School | | 97% |
| 1 | Trinity Methodist Theological College | 100% | 1 | College of Law NZ | | 100% | 9 | Peter Minturn (NZ) Goldsmith School | 64% | 9 | Institute of Professional Legal Studies | | 97% |
| 10 | Eastwest Coll of Intercultural Studies | 99% | 1 | Eastwest Coll of Intercultural Studies | | 100% | 10 | Raffles College of Design and Commerce | 64% | 10 | Elliott Hairdressing Training Centre Ltd | | 96% |
| 11 | Mr Barber Training Centre | 99% | 1 | EDENZ Colleges Ltd | | 100% | 11 | Martin-Hautus | 63% | 11 | Mr Barber Training Centre | | 96% |
| 12 | Literacy Aotearoa | 98% | 1 | Hungry Creek Art and Crafts School | | 100% | 12 | Pacific Training Institute (PTI) | 60% | 12 | Peter Minturn (NZ) Goldsmith School | | 95% |
| 13 | College of Law NZ | 98% | 1 | International College of Camille | | 100% | 12 | The NZ School of Travel & Tourism | 60% | 13 | New Zealand Training Centre | | 95% |
| 14 | New Zealand College of Chiropractic | 98% | 1 | New Zealand College of Chinese Medicine | | 100% | 14 | Te Wananga Takiura | 59% | 14 | NZ Inst of Electrolysis & Beauty Therapy | | 95% |
| 15 | Tipu Ora | 97% | 1 | New Zealand Tertiary College Limited | | 100% | 15 | Patricks School of Hairdressing Limited | 57% | 15 | New Zealand College of Chiropractic | | 95% |
| 16 | The College of Future Learning NZ Ltd | 97% | 1 | New Zealand Training Centre | | 100% | 16 | The Learning Connexion Limited | 52% | 16 | Pathways Bible and Mission College | | 93% |
| 17 | Ardmore Flying School | 97% | 1 | North Shore Language School | | 100% | 17 | Faith Bible College | 50% | 17 | Ashton Warner Nanny Academy | | 93% |
| 18 | Pathways Bible and Mission College | 95% | 1 | NZ College of Massage | | 100% | 17 | Taranaki Educare | 50% | 18 | Toi Whakaari: NZ Drama School | | 93% |
| 19 | Polyethnic Institute of Studies | 95% | 1 | NZ School of Outdoor Studies Limited | | 100% | 19 | Excel Ministries - Performing Arts | 49% | 19 | Travel Careers & Training Limited | | 92% |
| 20 | Pacific Int Hotel Management School Ltd | 95% | 1 | Pacific Int Hotel Management School Ltd | | 100% | 20 | Design and Arts College of NZ Ltd | 48% | 20 | Faith Bible College | | 92% |
| 21 | The Sir Edmund Hillary Outdoor Pursuits | 95% | 1 | Peter Minturn (NZ) Goldsmith School | | 100% | 21 | Hair to Train | 45% | 21 | Te Wananga Whare Tapere O Takitimu | | 91% |
| | | | | | | | | | | | | | |

Please note that the associated effects of the earthquakes may have had an impact on 2011 student performance for TEOs with provision in Canterbury. The following organisations have notified the TEC of an impact or have main campuses in Canterbury: Air New Zealand Aviation Institute, Airways Training Centre, Aperfield Montessori Trust, ATC New Zealand, Avonmore Tertiary Institute, Community Colleges New Zealand Ltd, Design and Arts College of NZ Ltd, Ecumenical Board of Theological Studies, Gestalt Institute of NZ, Maata Waka Enterprises, Yoobee (Natcoll Design School), NZ College of Early Childhood Education, NZ Graduate School of Food and Wine Ltd, New Zealand Chylidhood Education, Review School of Food and Wine Ltd, New Zealand Skydving School of Travel Careers & Training Limited.

Disclaimer: The results in this report are generated from data submitted by Tertiary Education Organisations. While efforts have been made to verify the information, the Tertiary Education Commission does not attest to the accuracy or completeness of the results.

Cutoff Type: Closed Date Effective: 27 July, 2012 Date/Time Created: 10/09/2012 - 18:43





The College of Future Learning NZ Ltd

Organisation Type: Private Training Establishment Year: 2011



This measure shows the proportion of courses in a given year that are successfully completed



Completion of Qualifications

This measure shows the proportion of students in a given year who complete a qualification.



This measure shows the proportion of students in a given year who progress to study at a higher level after completing a



This measure shows the proportion of students in a given year that complete a qualification or re-enrol at the same tertiary

| trice | are edecederally completed. | | | | | | qual | fication at levels 1 - 4. | _ | | edu | cation organisation in the following year. | • | |
|-------|--|----------|-----|--|---------|------|------|---|---------|-----|-----|--|---------|-----|
| | Med | dian: 86 | % | | Median: | 80% | | | Median: | 23% | | | Median: | 75% |
| 22 | Queenstown Resort College | 94 | % | 1 Royal Business College Limited | | 100% | 22 | International Travel College of NZ | | 45% | 22 | NZ Institute of Education 2007 Limited | | 91% |
| 23 | Institute of Professional Legal Studies | 94 | % | 1 Solomon Group | | 100% | 23 | Ministry Training College Of Nz | | 44% | 23 | Land Based Training Limited | | 90% |
| 24 | Royal Business College Limited | 94 | % | 1 Taranaki Educare | | 100% | 23 | New Zealand Tertiary College Limited | | 44% | 24 | Alpha Training Centre | | 90% |
| 25 | Travel Careers & Training Limited | 93 | % | 1 Te Wananga Whare Tapere O Takitimu | | 100% | 25 | Action Adventure | | 43% | 25 | Te Tari Puna Ora O Aotearoa/NZ Childcare | | 90% |
| 26 | English Teaching College | 93 | % | The College of Future Learning NZ Ltd | | 100% | 26 | Corporate Academy Group | | 42% | 26 | Blueprint for Learning | | 89% |
| 27 | Whitireia Performing Arts Company Ltd | 93 | % | The Learning Connexion Limited | | 100% | 27 | Rapu Ki Rua Institute | | 41% | 27 | South Seas Film & Television School Ltd | | 89% |
| 28 | New Zealand Training Centre | 93 | % | The Sir Edmund Hillary Outdoor Pursuits | | 100% | 28 | New Zealand Management Academies | | 40% | 28 | Construction Trade Training Unit | | 89% |
| 29 | Alpha Training Centre | 93 | % | 1 Trinity Methodist Theological College | | 100% | 29 | Palmerston North School of Design Ltd | | 40% | 29 | Sir George Seymour College | | 89% |
| 30 | Waikato Institute for Leisure and Sport | 92 | % | 1 Whitecliffe College of Arts and Design | | 100% | 30 | The Cut Above Academy Limited | | 40% | 30 | The Hairdressing College | | 88% |
| 31 | Techtorium NZ Institute of IT Ltd | 92 | % 3 | Good Shepherd College - Te Hepara Pai | | 99% | 31 | Ellipse Institute | | 40% | 31 | Queenstown Resort College | | 87% |
| 32 | NZ Inst of Electrolysis & Beauty Therapy | 92 | % 3 | New Zealand Skydiving School Ltd | | 99% | 32 | Academy Group (NZ) Limited | | 39% | 32 | Rangi Ruru Early Childhood College | | 87% |
| 33 | National College of Security Personnel | 92 | % 3 | Pacific Training Institute (PTI) | | 98% | 33 | Advance Training Centres | | 39% | 33 | Information Technology Training Inst. | | 86% |
| 34 | Nelson Technical Institute Ltd | 92 | % 3 | 4 Elliott Hairdressing Training Centre Ltd | | 98% | 34 | Alphacrucis Limited | | 38% | 34 | New Zealand College of Chinese Medicine | | 86% |
| 35 | North Shore International Academy (NSIA) | 92 | % 3 | Manaakitanga Aotearoa Charitable Trust | | 97% | 35 | New Zealand Welding School | | 38% | 35 | Good Shepherd College - Te Hepara Pai | | 86% |
| 36 | Te Wananga Whare Tapere O Takitimu | 92 | % 3 | Aromaflex Academy | | 96% | 36 | Sir George Seymour College | | 37% | 36 | AIS St Helens | | 86% |
| 37 | New Zealand School of Radio Limited | 92 | % 3 | Te Tari Puna Ora O Aotearoa/NZ Childcare | | 95% | 37 | Tipu Ora | | 37% | 37 | Ardmore Flying School | | 85% |
| 38 | Sir George Seymour College | 92 | % 3 | Sir George Seymour College | | 95% | 38 | ATC New Zealand | | 37% | 38 | Porse ECE Training (NZ) Limited | | 85% |
| 39 | Quantum Education Group QT Limited | 92 | % 3 | NZ Inst of Electrolysis & Beauty Therapy | | 95% | 39 | New Zealand College of Chinese Medicine | | 37% | 39 | Waikato Institute for Leisure and Sport | | 85% |
| 40 | Rangi Ruru Early Childhood College | 92 | % 4 | South Pacific College of Natural Medicin | | 95% | 40 | Metro Training Services (MTS) | | 36% | 40 | Bethlehem Institute Limited | | 84% |
| 41 | The Hairdressing College | 92 | % 4 | Institute of Professional Legal Studies | | 95% | 41 | Advanced Training Academy Limited | | 35% | 41 | Whitireia New Zealand Limited | | 84% |
| 42 | Evolution School of Holistic Therapies | 92 | % 4 | 2 Mr Barber Training Centre | | 94% | 41 | Computer Power (NZ) Ltd (Spherion) | | 35% | 42 | Electec National College of Tech Ltd | | 84% |
| | | | | | | | | | | | | | | |

Please note that the associated effects of the earthquakes may have had an impact on 2011 student performance for TEOs with provision in Canterbury. The following organisations have notified the TEC of an impact or have main campuses in Canterbury: Air New Zealand Aviation Institute, Airways Training Centre, Aperfield Montessori Trust, ATC New Zealand, Avonmore Tertiary Institute, Community Colleges New Zealand Ltd, Design and Arts College of NZ Ltd, Ecumenical Board of Theological Studies, Gestalt Institute of NZ, Maata Waka Enterprises, Yoobee (Natcoll Design School), NZ College of Early Childhood Education, NZ Graduate School of Education Limited, NZ School of Food and Wine Ltd, New Zealand College of Chinese Medicine, New Zealand Skydiving School Ltd, Occupational Safety Management (NZ) Ltd, Plant & Food Research, Rangi Ruru Early Childhood College, Royal Business College Limited, Tectra Limited, The NZ School of Travel & Tourism, The National School of Aesthetics, Travel Careers & Training Limited.

Disclaimer: The results in this report are generated from data submitted by Tertiary Education Organisations. While efforts have been made to verify the information, the Tertiary Education Commission does not attest to the accuracy or completeness of the results.

Cutoff Type: Closed Date Effective: 27 July, 2012 Date/Time Created: 10/09/2012 - 18:43





The College of Future Learning NZ Ltd

Organisation Type: Private Training Establishment Year: 2011



This measure shows the proportion of courses in a given year that are successfully completed.



Completion of Qualifications

This measure shows the proportion of students in a given year who complete a qualification.



This measure shows the proportion of students in a given year who progress to study at a higher level after completing a



This measure shows the proportion of students in a given year that complete a qualification or re-enrol at the same tertiary anisation in the following year.

| | | | | | | | C | quali | fication at levels 1 - 4. | | | edu | cation organ |
|----|---|-------|-----|----|--|-------|----|-------|---|---------|-----|-----|-----------------|
| | Med | dian: | 86% | | Media | n: 80 |)% | | | Median: | 23% | | |
| 43 | Vineyard College | | 91% | 43 | Pathways Bible and Mission College | 94 | 1% | 43 | Turanga Ararau | | 34% | 43 | Anamata PTE |
| 44 | Hungry Creek Art and Crafts School | | 91% | 44 | Evolution School of Holistic Therapies | 94 | 1% | 44 | NZ College of Massage | | 34% | 44 | Headquarters |
| 45 | Te Wananga Takiura | | 91% | 45 | Alpha Training Centre | 93 | 3% | 45 | Naturopathic College of New Zealand | | 34% | 44 | People Poten |
| 46 | Porse ECE Training (NZ) Limited | | 91% | 45 | The Film School | 93 | 3% | 46 | The National School of Aesthetics | | 33% | 44 | Solomon Gro |
| 47 | Animation College New Zealand Limited | | 91% | 47 | Carey Baptist College | 93 | 3% | 47 | Te Kohanga Reo National Trust Board | | 33% | 44 | Wellington Na |
| 48 | Lifeway College | | 91% | 48 | Lifeway College | 92 | 2% | 48 | Quantum Education Group ES Ltd | | 33% | 48 | The National |
| 49 | New Zealand College of Chinese Medicine | | 91% | 49 | Wellpark College | 92 | 2% | 48 | Workforce Development Limited | | 33% | 49 | National Colle |
| 50 | Bethlehem Institute Limited | | 91% | 50 | The Hairdressing College | 9 | 1% | 50 | Servilles Academy Limited | | 33% | 50 | Hungry Creek |
| 51 | New Zealand Tertiary College Limited | | 91% | 51 | Porse ECE Training (NZ) Limited | 9 | 1% | 51 | Headquarters Hairdressing Academy Ltd | | 32% | 51 | NZ School of |
| 52 | New Zealand Inst of Fashion Tech Ltd | | 91% | 52 | Design and Arts College of NZ Ltd | 9 | 1% | 52 | Information Technology Training Inst. | | 32% | 52 | Hair to Train |
| 53 | The Film School | | 90% | 53 | The Cut Above Academy Limited | 9 | 1% | 53 | Academy of Diving Trust | | 31% | 53 | Mahurangi Te |
| 54 | Taratahi Agricultural Training Centre | | 90% | 54 | Whitireia New Zealand Limited | 9 | 1% | 54 | MSL Training Ltd | | 31% | 54 | Premier Haird |
| 55 | Carey Baptist College | | 90% | 55 | Praxis | 90 | 0% | 55 | Whitireia Performing Arts Company Ltd | | 31% | 55 | Taruna Colleg |
| 56 | Ag Challenge Limited | | 90% | 56 | Ashton Warner Nanny Academy | 90 | 0% | 56 | Alphacrucis International College | | 29% | 56 | Pacific Int Ho |
| 57 | Good Shepherd College - Te Hepara Pai | | 89% | 57 | Mahurangi Technical Institute | 90 | 0% | 57 | Waikato Institute of Education | | 29% | 57 | New Zealand |
| 58 | Faith Bible College | | 89% | 58 | NZ School of Acupuncture & TCM | 89 | 9% | 58 | NZ Institute of Education 2007 Limited | | 28% | 58 | Gestalt Institu |
| 59 | People Potential Limited | | 89% | 59 | Academy of Diving Trust | 89 | 9% | 59 | PEI | | 28% | 59 | Ministry Train |
| 60 | Praxis | | 89% | 60 | Faith Bible College | 89 | 9% | 60 | Quantum Education Group Limited | | 27% | 60 | EastBay Rura |
| 61 | Te Ata Hou Trust | | 89% | 61 | Information Technology Training Inst. | 88 | 3% | 61 | BEST Pacific Institute of Education Ltd | | 27% | 60 | Tipu Ora |
| 62 | Air New Zealand Aviation Institute | | 89% | 62 | MSL Training Ltd | 88 | 3% | 62 | Fairview Educational Services Limited | | 27% | 60 | Vineyard Coll |
| 63 | Whitecliffe College of Arts and Design | | 89% | 63 | Ag Challenge Limited | 88 | 3% | 63 | Adventure Education | | 27% | 63 | Wellcare Edu |
| | | | | | | | | | | | | | |

Median: 75% PTE - Whakatane 84% ters Hairdressing Academy Ltd 83% tential Limited 83% 83% Group Nannies College Limited 83% nal School of Aesthetics 83% College of Security Personnel 83% eek Art and Crafts School 83% of Acupuncture & TCM 83% 82% Technical Institute 82% 82% airdressing Academy 81% Hotel Management School Ltd 81% and Tertiary College Limited 81% stitute of NZ 81% 81% aining College Of Nz Rural Education Activities Inc. 80% 80% College ducation Limited

Please note that the associated effects of the earthquakes may have had an impact on 2011 student performance for TEOs with provision in Canterbury. The following organisations have notified the TEC of an impact or have main campuses in Canterbury: Air New Zealand Aviation Institute, Airways Training Centre, Aperfield Montessori Trust, ATC New Zealand, Avonmore Tertiary Institute, Community Colleges New Zealand Ltd, Design and Arts College of NZ Ltd, Ecumenical Board of Theological Studies, Gestalt Institute of NZ, Maata Waka Enterprises, Yoobee (Natcoll Design School), NZ College of Early Childhood Education, NZ Graduate School of Education Limited, NZ School of Food and Wine Ltd, New Zealand College of Chinese Medicine, New Zealand Skydiving School Ltd, Occupational Safety Management (NZ) Ltd, Plant & Food Research, Rangi Ruru Early Childhood College, Royal Business College Limited, Tectra Limited, The NZ School of Travel & Tourism, The National School of Aesthetics, Travel Careers & Training Limited.

Disclaimer: The results in this report are generated from data submitted by Tertiary Education Organisations. While efforts have been made to verify the information, the Tertiary Education Commission does not attest to the accuracy or completeness of the results.

Cutoff Type: Closed Date Effective: 27 July, 2012 Date/Time Created: 10/09/2012 - 18:43





The College of Future Learning NZ Ltd

Organisation Type: Private Training Establishment Year: 2011



This measure shows the proportion of courses in a given year that are successfully completed.



Completion of Qualifications

This measure shows the proportion of students in a given year who complete a qualification.



This measure shows the proportion of students in a given year who progress to study at a higher level after completing a



This measure shows the proportion of students in a given year that complete a qualification or re-enrol at the same tertiary

| liial | are successfully completed. | | | | | | quali | ification at levels 1 - 4. | J | | edu | cation organisation in the following year. | , | |
|-------|--|--------|----|---|---------|-----|-------|--|---------|-----|-----|--|---------|-----|
| | Media | n: 86% | | | Median: | 80% | | | Median: | 23% | | | Median: | 75% |
| 64 | Quantum Education Group ES Ltd | 89% | 64 | Ministry Training College Of Nz | | 88% | 64 | New Zealand Institute of Sport | | 25% | 64 | Samala Robinson Academy Ltd | | 80% |
| 65 | AIS St Helens | 89% | 65 | Travel Careers & Training Limited | | 88% | 65 | Carey Baptist College | | 25% | 65 | Excel Ministries - Performing Arts | | 80% |
| 66 | Waikato School of Hairdressing Limited | 88% | 66 | New Zealand Career College Ltd | | 87% | 66 | New Zealand Inst of Fashion Tech Ltd | | 25% | 66 | AMES Training and Resource Centre Ltd | | 80% |
| 67 | Whitireia New Zealand Limited | 88% | 67 | New Zealand Management Academies | | 87% | 67 | Onsite Education | | 25% | 67 | The Cut Above Academy Limited | | 79% |
| 68 | Agriculture New Zealand | 88% | 68 | Hair to Train | | 87% | 68 | Auckland City Training School | | 25% | 68 | Servilles Academy Limited | | 79% |
| 69 | Servilles Academy Limited | 88% | 69 | English Teaching College | | 87% | 69 | The Hairdressing College | | 23% | 69 | Elite Int School Of Beauty Therapy | | 79% |
| 70 | MSL Training Ltd | 88% | 70 | Blueprint for Learning | | 86% | 70 | EastBay Rural Education Activities Inc. | | 23% | 70 | Yoobee School of Design. | | 79% |
| 71 | Media Design School Limited | 88% | 71 | Quantum Education Group QT Limited | | 86% | 71 | English Teaching College | | 23% | 71 | International Pacific College NZ | | 79% |
| 72 | Toi Whakaari: NZ Drama School | 88% | 72 | Vineyard College | | 86% | 72 | Quantum Education Group QT Limited | | 23% | 72 | Animation College New Zealand Limited | | 79% |
| 73 | Te Tari Puna Ora O Aotearoa/NZ Childcare | 88% | 73 | Techtorium NZ Institute of IT Ltd | | 86% | 73 | Te Roopu A Iwi o Te Arawa | | 22% | 73 | Media Design School Limited | | 78% |
| 74 | Academy of Diving Trust | 88% | 74 | Excel Ministries - Performing Arts | | 86% | 74 | Solomon Group | | 20% | 74 | New Zealand Career College Ltd | | 78% |
| 75 | HLC | 88% | 75 | Taratahi Agricultural Training Centre | | 85% | 75 | DAS International Academy | | 19% | 75 | Lifeway College | | 78% |
| 76 | EastBay Rural Education Activities Inc. | 88% | 76 | People Potential Limited | | 85% | 76 | EDENZ Colleges Ltd | | 19% | 76 | Action Adventure | | 78% |
| 77 | Ashton Warner Nanny Academy | 88% | 77 | Training For You Limited | | 84% | 76 | Mara Marketing Limited | | 19% | 77 | Royal Business College Limited | | 77% |
| 78 | Auckland City Training School | 88% | 78 | Media Design School Limited | | 84% | 78 | Taratahi Agricultural Training Centre | | 18% | 78 | Te Wananga Takiura | | 77% |
| 79 | The Cut Above Academy Limited | 87% | 79 | New Zealand School of Education Limited | | 84% | 79 | The Hairdressing Academy & Col of Beauty | | 18% | 79 | Whitecliffe College of Arts and Design | | 77% |
| 80 | South Seas Film & Television School Ltd | 87% | 80 | Patricks School of Hairdressing Limited | | 84% | 80 | Crown Institute of Studies | | 18% | 80 | BEST Pacific Institute of Education Ltd | | 77% |
| 81 | Martin-Hautus | 87% | 81 | Raffles College of Design and Commerce | | 83% | 81 | Waikato School of Hairdressing Limited | | 18% | 81 | Alphacrucis International College | | 76% |
| 82 | Corporate Academy Group | 87% | 82 | Te Ata Hou Trust | | 83% | 82 | North Shore International Academy (NSIA) | | 18% | 82 | The Sir Edmund Hillary Outdoor Pursuits | | 76% |
| 83 | NZ School of Acupuncture & TCM | 87% | 83 | EastBay Rural Education Activities Inc. | | 83% | 83 | Agriculture New Zealand | | 18% | 83 | Academy of Diving Trust | | 76% |
| 84 | Mahurangi Technical Institute | 87% | 84 | Bethlehem Institute Limited | | 83% | 84 | Tectra Limited | | 17% | 84 | Techtorium NZ Institute of IT Ltd | | 76% |

Please note that the associated effects of the earthquakes may have had an impact on 2011 student performance for TEOs with provision in Canterbury. The following organisations have notified the TEC of an impact or have main campuses in Canterbury: Air New Zealand Aviation Institute, Airways Training Centre, Aperfield Montessori Trust, ATC New Zealand, Avonmore Tertiary Institute, Community Colleges New Zealand Ltd, Design and Arts College of NZ Ltd, Ecumenical Board of Theological Studies, Gestalt Institute of NZ, Maata Waka Enterprises, Yoobee (Natcoll Design School), NZ College of Early Childhood Education, NZ Graduate School of Education Limited, NZ School of Food and Wine Ltd, New Zealand College of Chinese Medicine, New Zealand Skydiving School Ltd, Occupational Safety Management (NZ) Ltd, Plant & Food Research, Rangi Ruru Early Childhood College, Royal Business College Limited, Tectra Limited, The NZ School of Travel & Tourism, The National School of Aesthetics, Travel Careers & Training Limited.

Disclaimer: The results in this report are generated from data submitted by Tertiary Education Organisations. While efforts have been made to verify the information, the Tertiary Education Commission does not attest to the accuracy or completeness of the results.

Cutoff Type: Closed Date Effective: 27 July, 2012 Date/Time Created: 10/09/2012 - 18:43





The College of Future Learning NZ Ltd

Organisation Type: **Private Training Establishment** Year: **2011**



This measure shows the proportion of courses in a given year that are successfully completed.



Completion of **Qualifications**

This measure shows the proportion of students in a given year who complete a qualification.



This measure shows the proportion of students in a given year who progress to study at a higher level after completing a qualification at levels 1 - 4.



This measure shows the proportion of students in a given year that complete a qualification or re-enrol at the same tertiary education organisation in the following year.

| | | | | | qualification at levels 1 - 4. | | | education organisation in the following year. | | | | ŀ | | |
|-----|---------------------------------------|-----|-----|---|--------------------------------|-----|-----|---|---------|-----|-----|---|---------|-----|
| | Median: | 86% | | N | Median: | 80% | | | Median: | 23% | | , | Median: | 75% |
| 85 | International College of Camille | 87% | 85 | Academy Group (NZ) Limited | | 83% | 85 | Avonmore Tertiary Institute | | 17% | 85 | Advanced Training Academy Limited | | 76% |
| 86 | Land Based Training Limited | 86% | 86 | Premier Hairdressing Academy | | 83% | 86 | Electec National College of Tech Ltd | | 17% | 85 | The College of Future Learning NZ Ltd | | 76% |
| 87 | Blueprint for Learning | 86% | 87 | DAS International Academy | | 83% | 87 | Whitireia New Zealand Limited | | 16% | 87 | International College of Camille | | 76% |
| 88 | Ministry Training College Of Nz | 86% | 88 | Quantum Education Group Limited | | 82% | 88 | The Professional Bar & Restaurant School | | 15% | 88 | Agriculture New Zealand | | 75% |
| 89 | Pacific Training Institute (PTI) | 86% | 89 | Wellcare Education Limited | | 82% | 89 | Land Based Training Limited | | 14% | 89 | Carey Baptist College | | 75% |
| 90 | AMS Group Training | 86% | 90 | Corporate Academy Group | | 81% | 90 | School of Business Ltd | | 14% | 90 | New Zealand Inst of Fashion Tech Ltd | | 75% |
| 91 | Anamata PTE - Whakatane | 86% | 91 | Wellington Nannies College Limited | | 81% | 91 | Ashton Warner Nanny Academy | | 13% | 91 | Auckland Hotel & Chefs Training School | | 75% |
| 92 | Airways Training Centre | 86% | 92 | Palmerston North School of Design Ltd | | 81% | 92 | Aronui Technical Training Centre | | 12% | 92 | MSL Training Ltd | | 75% |
| 93 | Waikato Institute of Education | 86% | 93 | The National School of Aesthetics | | 81% | 93 | Travel Careers & Training Limited | | 12% | 93 | Pacific Training Institute (PTI) | | 75% |
| 94 | Laidlaw College Incorporated | 86% | 94 | Yoobee School of Design. | | 80% | 94 | Polyethnic Institute of Studies | | 12% | 93 | Turanga Ararau | | 75% |
| 95 | Advance Training Centres | 85% | 95 | Servilles Academy Limited | | 80% | 95 | Porse ECE Training (NZ) Limited | | 12% | 95 | Aronui Technical Training Centre | | 75% |
| 96 | International Travel College of NZ | 85% | 96 | South Seas Film & Television School Ltd | | 80% | 96 | Aromaflex Academy | | 11% | 96 | Te Ata Hou Trust | | 74% |
| 97 | Excel Ministries - Performing Arts | 85% | 97 | NZ College of Early Childhood Education | | 80% | 97 | Agribusiness Training Limited | | 11% | 97 | HLC | | 74% |
| 98 | Wellington Nannies College Limited | 85% | 98 | Community Colleges New Zealand Ltd | | 79% | 98 | Blueprint for Learning | | 10% | 98 | NZ Graduate School of Education Limited | | 74% |
| 99 | Action Adventure | 85% | 99 | Samala Robinson Academy Ltd | | 79% | 99 | Samala Robinson Academy Ltd | | 10% | 99 | Training For You Limited | | 74% |
| 100 | New Zealand Institute of Sport | 84% | 100 | Waikato Institute of Education | | 79% | 100 | Vineyard College | | 10% | 100 | DAS International Academy | | 74% |
| 101 | Information Technology Training Inst. | 84% | 101 | Land Based Training Limited | | 79% | 101 | AIS St Helens | | 10% | 101 | Waikato School of Hairdressing Limited | | 73% |
| 102 | New Zealand Career College Ltd | 84% | 102 | Auckland City Training School | | 79% | 101 | HLC | | 10% | 102 | New Zealand Management Academies | | 73% |
| 103 | Premier Hairdressing Academy | 83% | 103 | National College of Security Personnel | | 79% | 101 | Lotus Holistic Centre | | 10% | 103 | Academy Group (NZ) Limited | | 73% |
| 104 | Wellpark College | 82% | 104 | Waikato Institute for Leisure and Sport | | 79% | 101 | Taruna College | | 10% | 104 | Ellipse Institute | | 73% |
| 105 | CPS Training | 82% | 105 | NZ Institute of Education 2007 Limited | | 79% | 101 | Training For You Limited | | 10% | 105 | Praxis | | 72% |

Please note that the associated effects of the earthquakes may have had an impact on 2011 student performance for TEOs with provision in Canterbury. The following organisations have notified the TEC of an impact or have main campuses in Canterbury: Air New Zealand Aviation Institute, Airways Training Centre, Aperfield Montessori Trust, ATC New Zealand, Avonmore Tertiary Institute, Community Colleges New Zealand Ltd, Design and Arts College of NZ Ltd, Ecumenical Board of Theological Studies, Gestalt Institute of NZ, Maata Waka Enterprises, Yoobee (Natcoll Design School), NZ College of Early Childhood Education, NZ Graduate School of Food and Wine Ltd, New Zealand Chylidhood Education, Review School of Food and Wine Ltd, New Zealand Skydving School of Travel Careers & Training Limited.

Disclaimer: The results in this report are generated from data submitted by Tertiary Education Organisations. While efforts have been made to verify the information, the Tertiary Education Commission does not attest to the accuracy or completeness of the results.

Cutoff Type: Closed Date Effective: 27 July, 2012 Date/Time Created: 10/09/2012 - 18:43





The College of Future Learning NZ Ltd

Organisation Type: **Private Training Establishment** Year: **2011**



This measure shows the proportion of courses in a given year that are successfully completed.



Completion of **Qualifications**

This measure shows the proportion of students in a given year who complete a qualification.



This measure shows the proportion of students in a given year who progress to study at a higher level after completing a qualification at levels 1 - 4



This measure shows the proportion of students in a given year that complete a qualification or re-enrol at the same tertiary education organisation in the following year.

| | | | | | qualification at levels 1 - 4. | | | | | education organisation in the following year. | | | | |
|-----|--|-----|-----|--|--------------------------------|-----|-----|--|---------|---|-----|---|---------|-----|
| | Median | 86% | | | Median: | 80% | | | Median: | 23% | | | Median: | 75% |
| 106 | NZ College of Early Childhood Education | 82% | 106 | Toi Whakaari: NZ Drama School | | 79% | 106 | Auckland Hotel & Chefs Training School | | 10% | 106 | Eastwest Coll of Intercultural Studies | | 72% |
| 107 | Aperfield Montessori Trust | 82% | 107 | Tipu Ora | | 78% | 107 | Stotts Correspondence Education Ltd | | 10% | 107 | Wellpark College | | 72% |
| 108 | Quantum Education Group Limited | 82% | 108 | Waikato School of Hairdressing Limited | | 78% | 108 | Nelson Technical Institute Ltd | | 9% | 108 | New Zealand Institute of Sport | | 72% |
| 109 | International Pacific College NZ | 82% | 109 | HLC | | 78% | 109 | Wellington Nannies College Limited | | 9% | 109 | Avonmore Tertiary Institute | | 72% |
| 110 | The Learning Connexion Limited | 81% | 110 | SAE Institute | | 78% | 110 | National College of Security Personnel | | 8% | 110 | Auckland City Training School | | 70% |
| 111 | Yoobee School of Design. | 81% | 111 | Headquarters Hairdressing Academy Ltd | | 77% | 110 | Target Education | | 8% | 111 | Quantum Education Group QT Limited | | 70% |
| 112 | New Zealand Skydiving School Ltd | 81% | 112 | New Zealand Institute of Sport | | 77% | 112 | Elite Int School Of Beauty Therapy | | 8% | 112 | Airways Training Centre | | 70% |
| 113 | New Zealand Management Academies | 81% | 113 | CPS Training | | 77% | 112 | Elliott Hairdressing Training Centre Ltd | | 8% | 113 | Martin-Hautus | | 70% |
| 114 | Metro Training Services (MTS) | 81% | 114 | The Professional Bar & Restaurant School | | 77% | 114 | Air New Zealand Aviation Institute | | 8% | 114 | Palmerston North School of Design Ltd | | 70% |
| 115 | BEST Pacific Institute of Education Ltd | 80% | 115 | Gestalt Institute of NZ | | 77% | 115 | AMS Group Training | | 8% | 115 | Trade Education Limited | | 69% |
| 116 | Samala Robinson Academy Ltd | 80% | 116 | Auckland Hotel & Chefs Training School | | 77% | 115 | Community Colleges New Zealand Ltd | | 8% | 116 | Netcor Campus (NZ Education & Tourism) | | 69% |
| 117 | Catholic Institute of Aotearoa NZ | 80% | 117 | NZ Graduate School of Education Limited | | 77% | 117 | Waikato Institute for Leisure and Sport | | 7% | 117 | Design and Arts College of NZ Ltd | | 68% |
| 118 | AMES Training and Resource Centre Ltd | 80% | 118 | Laidlaw College Incorporated | | 76% | 118 | Ag Challenge Limited | | 7% | 118 | G & H Training | | 68% |
| 119 | Elite Int School Of Beauty Therapy | 80% | 119 | Taruna College | | 76% | 118 | NZ School of Food and Wine Ltd | | 7% | 119 | Laidlaw College Incorporated | | 68% |
| 120 | NZ Graduate School of Education Limited | 80% | 120 | New Zealand Inst of Fashion Tech Ltd | | 76% | 120 | Praxis | | 6% | 120 | New Zealand Welding School | | 67% |
| 121 | Palmerston North School of Design Ltd | 80% | 121 | Rangi Ruru Early Childhood College | | 76% | 121 | International College of Camille | | 6% | 121 | International Travel College of NZ | | 67% |
| 122 | Gestalt Institute of NZ | 79% | 122 | Queenstown Resort College | | 75% | 122 | Premier Hairdressing Academy | | 6% | 122 | Waikato Institute of Education | | 67% |
| 123 | The National School of Aesthetics | 79% | 123 | Adventure Education | | 75% | 123 | Trade Education Limited | | 6% | 123 | Advance Training Centres | | 67% |
| 124 | Academy Group (NZ) Limited | 79% | 124 | Rapu Ki Rua Institute | | 74% | 124 | People Potential Limited | | 5% | 123 | East Auckland Performing Arts Limited | | 67% |
| 125 | South Pacific College of Natural Medicin | 79% | 125 | International Travel College of NZ | | 74% | 125 | New Zealand School of Radio Limited | | 4% | 125 | Raffles College of Design and Commerce | | 66% |
| 126 | Auckland Hotel & Chefs Training School | 79% | 126 | Elite Int School Of Beauty Therapy | | 74% | 126 | Netcor Campus (NZ Education & Tourism) | | 3% | 126 | NZ College of Early Childhood Education | | 66% |
| | | | | | | | | | | | | | | |

Please note that the associated effects of the earthquakes may have had an impact on 2011 student performance for TEOs with provision in Canterbury. The following organisations have notified the TEC of an impact or have main campuses in Canterbury: Air New Zealand Aviation Institute, Airways Training Centre, Aperfield Montessori Trust, ATC New Zealand, Avonmore Tertiary Institute, Community Colleges New Zealand Ltd, Design and Arts College of NZ Ltd, Ecumenical Board of Theological Studies, Gestalt Institute of NZ, Maata Waka Enterprises, Yoobee (Natcoll Design School), NZ College of Early Childhood Education, NZ Graduate School of Food and Wine Ltd, New Zealand Chylidhood Education, Review School of Food and Wine Ltd, New Zealand Skydving School of Travel Careers & Training Limited.

Disclaimer: The results in this report are generated from data submitted by Tertiary Education Organisations. While efforts have been made to verify the information, the Tertiary Education Commission does not attest to the accuracy or completeness of the results.

Cutoff Type: Closed Date Effective: 27 July, 2012 Date/Time Created: 10/09/2012 - 18:43





The College of Future Learning NZ Ltd

Organisation Type: Private Training Establishment Year: 2011



This measure shows the proportion of courses in a given year that are successfully completed.



Completion of Qualifications

This measure shows the proportion of students in a given year who complete a qualification.

| | | Median: | 86% | | | Median: | 80% |
|-----|--|---------|-----|-----|--|---------|-----|
| 127 | Lotus Holistic Centre | | 78% | 127 | Nelson Technical Institute Ltd | | 73% |
| 128 | Rapu Ki Rua Institute | | 78% | 128 | Anamata PTE - Whakatane | | 72% |
| 129 | Construction Trade Training Unit | | 78% | 129 | Onsite Education | | 72% |
| 130 | Agribusiness Training Limited | | 78% | 130 | Whitireia Performing Arts Company Ltd | | 71% |
| 131 | SAE Institute | | 78% | 131 | Quantum Education Group ES Ltd | | 71% |
| 132 | Maata Waka Enterprises | | 78% | 132 | Te Wananga Takiura | | 71% |
| 133 | Bay of Plenty College of Homeopathy Ltd | | 78% | 133 | Avonmore Tertiary Institute | | 70% |
| 134 | Trade Education Limited | | 77% | 134 | The Hairdressing Academy & Col of Beauty | | 70% |
| 135 | Success Maker Education Centre | | 77% | 135 | Trade Education Limited | | 70% |
| 136 | New Zealand Playcentre Federation Inc | | 77% | 136 | G & H Training | | 69% |
| 137 | Raffles College of Design and Commerce | | 77% | 137 | BEST Pacific Institute of Education Ltd | | 69% |
| 138 | New Zealand Welding School | | 77% | 138 | Electec National College of Tech Ltd | | 69% |
| 139 | The Professional Bar & Restaurant School | | 76% | 139 | ATC New Zealand | | 68% |
| 140 | NZ College of Massage | | 76% | 140 | New Zealand Welding School | | 68% |
| 141 | Community Colleges New Zealand Ltd | | 76% | 141 | Turanga Ararau | | 68% |
| 142 | Hair to Train | | 75% | 142 | Tectra Limited | | 68% |
| 143 | DAS International Academy | | 75% | 143 | Metro Training Services (MTS) | | 67% |
| 144 | New Zealand School of Education Limited | | 75% | 144 | Ellipse Institute | | 66% |
| 145 | Patricks School of Hairdressing Limited | | 75% | 145 | School of Business Ltd | | 66% |
| 146 | Crown Institute of Studies | | 74% | 146 | Advanced Training Academy Limited | | 66% |
| 147 | Design and Arts College of NZ Ltd | | 74% | 147 | Martin-Hautus | | 65% |



qualification at levels 1 - 4.

This measure shows the proportion of students in a given year who progress to study at a higher level after completing a

| ò | | Median: | 23% |
|---|-----|--|-----|
| 6 | 127 | G & H Training | 3% |
| 6 | 128 | Wellcare Education Limited | 2% |
| 6 | 129 | Mahurangi Technical Institute | 2% |
| 6 | 130 | Alpha Training Centre | 0% |
| 6 | 130 | Anamata PTE - Whakatane | 0% |
| 6 | 130 | Construction Trade Training Unit | 0% |
| 6 | 130 | Laidlaw College Incorporated | 0% |
| 6 | 130 | Lifeway College | 0% |
| 6 | 130 | Mr Barber Training Centre | 0% |
| 6 | 130 | NZ Inst of Electrolysis & Beauty Therapy | 0% |
| 6 | 130 | Occupational Safety Management (NZ) Ltd | 0% |
| 6 | 130 | Success Maker Education Centre | 0% |
| 6 | 130 | TAFE | 0% |
| 6 | 130 | Te Ata Hou Trust | 0% |
| 6 | 130 | The College of Future Learning NZ Ltd | 0% |
| , | | | |



This measure shows the proportion of students in a given year that complete a qualification or re-enrol at the same tertiary education organisation in the following year.

| | | Median: | 75% |
|-----|--|---------|-----|
| 127 | ATC New Zealand | | 66% |
| 128 | Rapu Ki Rua Institute | | 65% |
| 129 | Community Colleges New Zealand Ltd | | 65% |
| 130 | Quantum Education Group Limited | | 65% |
| 131 | The Learning Connexion Limited | | 65% |
| 132 | SAE Institute | | 65% |
| 133 | CPS Training | | 64% |
| 134 | Ag Challenge Limited | | 64% |
| 135 | Lotus Holistic Centre | | 64% |
| 136 | Maata Waka Enterprises | | 64% |
| 136 | Patricks School of Hairdressing Limited | | 64% |
| 138 | NZ College of Massage | | 63% |
| 139 | New Zealand School of Education Limited | | 63% |
| 140 | Quantum Education Group ES Ltd | | 63% |
| 141 | Workforce Development Limited | | 62% |
| 142 | Te Kohanga Reo National Trust Board | | 62% |
| 143 | North Shore International Academy (NSIA) | | 61% |
| 144 | Whitireia Performing Arts Company Ltd | | 61% |
| 145 | The Hairdressing Academy & Col of Beauty | | 60% |
| 146 | Fairview Educational Services Limited | | 60% |
| 146 | School of Business Ltd | | 60% |
| | | | |

Please note that the associated effects of the earthquakes may have had an impact on 2011 student performance for TEOs with provision in Canterbury. The following organisations have notified the TEC of an impact or have main campuses in Canterbury: Air New Zealand Aviation Institute, Airways Training Centre, Aperfield Montessori Trust, ATC New Zealand, Avonmore Tertiary Institute, Community Colleges New Zealand Ltd, Design and Arts College of NZ Ltd, Ecumenical Board of Theological Studies, Gestalt Institute of NZ, Maata Waka Enterprises, Yoobee (Natcoll Design School), NZ College of Early Childhood Education, NZ Graduate School of Education Limited, NZ School of Food and Wine Ltd, New Zealand College of Chinese Medicine, New Zealand Skydiving School Ltd, Occupational Safety Management (NZ) Ltd, Plant & Food Research, Rangi Ruru Early Childhood College, Royal Business College Limited, Tectra Limited, The NZ School of Travel & Tourism, The National School of Aesthetics, Travel Careers & Training Limited.

Disclaimer: The results in this report are generated from data submitted by Tertiary Education Organisations. While efforts have been made to verify the information, the Tertiary Education Commission does not attest to the accuracy or completeness of the results.

Cutoff Type: Closed Date Effective: 27 July, 2012 Date/Time Created: 10/09/2012 - 18:43





The College of Future Learning NZ Ltd

Organisation Type: **Private Training Establishment** Year: **2011**



This measure shows the proportion of courses in a given year that are successfully completed.



Completion of **Qualifications**

This measure shows the proportion of students in a given year who complete a qualification.

| | | Median: | 86% | | N | Median: | 80% |
|-----|--|---------|-----|-----|--|---------|-----|
| 148 | Aromaflex Academy | | 74% | 148 | Occupational Safety Management (NZ) Ltd | | 65% |
| 149 | ATC New Zealand | | 74% | 149 | Fairview Educational Services Limited | | 64% |
| 150 | NZ Institute of Education 2007 Limited | | 74% | 150 | Sue's Computer Training Company | | 64% |
| 151 | Turanga Ararau | | 74% | 151 | Stotts Correspondence Education Ltd | | 63% |
| 152 | G & H Training | | 73% | 152 | North Shore International Academy (NSIA) | | 63% |
| 153 | Taruna College | | 73% | 153 | Crown Institute of Studies | | 62% |
| 154 | Target Education | | 73% | 154 | Alphacrucis International College | | 60% |
| 155 | Workforce Development Limited | | 73% | 155 | Netcor Campus (NZ Education & Tourism) | | 60% |
| 156 | Fairview Educational Services Limited | | 73% | 156 | Air New Zealand Aviation Institute | | 59% |
| 157 | Stotts Correspondence Education Ltd | | 73% | 157 | Te Kura Motuhake o Te Ataarangi Inc | | 59% |
| 158 | Alphacrucis International College | | 73% | 158 | Bay of Plenty College of Homeopathy Ltd | | 59% |
| 159 | Te Roopu A Iwi o Te Arawa | | 72% | 159 | Te Roopu A Iwi o Te Arawa | | 58% |
| 160 | Ecumenical Board of Theological Studies | | 72% | 160 | Airways Training Centre | | 57% |
| 161 | East Auckland Performing Arts Limited | | 72% | 161 | International Pacific College NZ | | 57% |
| 162 | Wellcare Education Limited | | 72% | 162 | Workforce Development Limited | | 56% |
| 163 | Tectra Limited | | 71% | 163 | Lotus Holistic Centre | | 53% |
| 164 | Advanced Training Academy Limited | | 71% | 164 | Computer Power (NZ) Ltd (Spherion) | | 53% |
| 165 | School of Business Ltd | | 71% | 165 | Naturopathic College of New Zealand | | 52% |
| 166 | Ellipse Institute | | 71% | 166 | Catholic Institute of Aotearoa NZ | | 51% |
| 167 | Netcor Campus (NZ Education & Tourism) | | 70% | 167 | Te Kohanga Reo National Trust Board | | 50% |
| 168 | Elliott Hairdressing Training Centre Ltd | | 70% | 168 | Construction Trade Training Unit | | 50% |



This measure shows the proportion of students in a given year who progress to study at a higher level after completing a qualification at levels 1 - 4.



This measure shows the proportion of students in a given year that complete a qualification or re-enrol at the same tertiary education organisation in the following year.

| | | Median: | 75% |
|-----|--|---------|-----|
| 148 | Stotts Correspondence Education Ltd | | 59% |
| 149 | NZ School of Food and Wine Ltd | | 59% |
| 150 | Polyethnic Institute of Studies | | 59% |
| 151 | Bay of Plenty College of Homeopathy Ltd | | 58% |
| 152 | Success Maker Education Centre | | 57% |
| 152 | Trinity Methodist Theological College | | 57% |
| 154 | Adventure Education | | 57% |
| 155 | English Teaching College | | 57% |
| 156 | Sue's Computer Training Company | | 56% |
| 157 | Te Roopu A Iwi o Te Arawa | | 56% |
| 158 | Taratahi Agricultural Training Centre | | 56% |
| 159 | Te Kura Motuhake o Te Ataarangi Inc | | 56% |
| 160 | New Zealand Skydiving School Ltd | | 55% |
| 161 | Mara Marketing Limited | | 55% |
| 162 | The Professional Bar & Restaurant School | | 55% |
| 163 | Metro Training Services (MTS) | | 54% |
| 164 | Ecumenical Board of Theological Studies | | 52% |
| 165 | Computer Power (NZ) Ltd (Spherion) | | 52% |
| 166 | Crown Institute of Studies | | 51% |
| 167 | Te Whare Wananga O Te Pihopatanga | | 51% |
| 168 | Agribusiness Training Limited | | 50% |
| | | | |

Please note that the associated effects of the earthquakes may have had an impact on 2011 student performance for TEOs with provision in Canterbury. The following organisations have notified the TEC of an impact or have main campuses in Canterbury: Air New Zealand Aviation Institute, Airways Training Centre, Aperfield Montessori Trust, ATC New Zealand, Avonmore Tertiary Institute, Community Colleges New Zealand Ltd, Design and Arts College of NZ Ltd, Ecumenical Board of Theological Studies, Gestalt Institute of NZ, Maata Waka Enterprises, Yoobee (Natcoll Design School), NZ College of Early Childhood Education, NZ Graduate School of Food and Wine Ltd, New Zealand College of Chinese Medicine, New Zealand Skydiving School Ltd, Occupational Safety Management (NZ) Ltd, Plant & Food Research, Rangi Ruru Early Childhood College, Royal Business College Limited, The NZ School of Travel & Tourism, The National School of Aesthetics, Travel Careers & Training Limited.

Disclaimer: The results in this report are generated from data submitted by Tertiary Education Organisations. While efforts have been made to verify the information, the Tertiary Education Commission does not attest to the accuracy or completeness of the results.

Cutoff Type: Closed Date Effective: 27 July, 2012 Date/Time Created: 10/09/2012 - 18:43





The College of Future Learning NZ Ltd

Median:

Organisation Type: **Private Training Establishment** Year: **2011**



This measure shows the proportion of courses in a given year that are successfully completed.

169 Onsite Education
170 Avonmore Tertiary Institute
171 Naturopathic College of New Zealand
172 The Hairdressing Academy & Col of Beauty
173 Te Kohanga Reo National Trust Board

174 Adventure Education

177 Mara Marketing Limited

Alphacrucis Limited

182

Headquarters Hairdressing Academy LtdTe Kura Motuhake o Te Ataarangi Inc

178 Computer Power (NZ) Ltd (Spherion)
 179 Sue's Computer Training Company
 180 Training For You Limited

Te Whare Wananga O Te Pihopatanga

The NZ School of Travel & Tourism Aronui Technical Training Centre NZ School of Food and Wine Ltd Electec National College of Tech Ltd



Completion of **Qualifications**

This measure shows the proportion of students in a given year who complete a qualification.

| 86% | | | Median: | 80% |
|-----|-----|---|---------|-----|
| 70% | 169 | Aperfield Montessori Trust | | 49% |
| 69% | 170 | Polyethnic Institute of Studies | | 49% |
| 69% | 171 | Success Maker Education Centre | | 47% |
| 69% | 172 | The NZ School of Travel & Tourism | | 47% |
| 69% | 173 | Aronui Technical Training Centre | | 46% |
| 68% | 174 | Mara Marketing Limited | | 44% |
| 68% | 175 | NZ School of Food and Wine Ltd | | 42% |
| 68% | 176 | Maata Waka Enterprises | | 40% |
| 67% | 177 | PEI | | 37% |
| 66% | 178 | New Zealand College of Chiropractic | | 36% |
| 66% | 179 | Alphacrucis Limited | | 34% |
| 66% | 180 | Target Education | | 32% |
| 60% | 181 | Literacy Aotearoa | | 32% |
| 60% | 182 | Ecumenical Board of Theological Studies | | 29% |
| 59% | 183 | Animation College New Zealand Limited | | 21% |
| 58% | 184 | East Auckland Performing Arts Limited | | 17% |
| 53% | 185 | Te Whare Wananga O Te Pihopatanga | | 12% |
| 48% | 186 | New Zealand Playcentre Federation Inc | | 1% |



This measure shows the proportion of students in a given year who progress to study at a higher level after completing a qualification at levels 1 - 4.



This measure shows the proportion of students in a given year that complete a qualification or re-enrol at the same tertiary education organisation in the following year.

| | Median | : 75% |
|-----|--|-------|
| 169 | Aromaflex Academy | 49% |
| 170 | Target Education | 49% |
| 171 | Tectra Limited | 48% |
| 172 | Onsite Education | 48% |
| 173 | South Pacific College of Natural Medicin | 46% |
| 174 | Catholic Institute of Aotearoa NZ | 46% |
| 175 | Alphacrucis Limited | 45% |
| 176 | Aperfield Montessori Trust | 44% |
| 177 | Taranaki Educare | 42% |
| 178 | Nelson Technical Institute Ltd | 39% |
| 179 | Naturopathic College of New Zealand | 39% |
| 180 | AMS Group Training | 38% |
| 181 | The NZ School of Travel & Tourism | 32% |
| 182 | PEI | 31% |
| 183 | Occupational Safety Management (NZ) Ltd | 24% |
| 184 | Literacy Aotearoa | 22% |
| 185 | New Zealand Playcentre Federation Inc | 21% |

Please note that the associated effects of the earthquakes may have had an impact on 2011 student performance for TEOs with provision in Canterbury. The following organisations have notified the TEC of an impact or have main campuses in Canterbury: Air New Zealand Aviation Institute, Airways Training Centre, Aperfield Montessori Trust, ATC New Zealand, Avonmore Tertiary Institute, Community Colleges New Zealand Ltd, Design and Arts College of NZ Ltd, Ecumenical Board of Theological Studies, Gestalt Institute of NZ, Maata Waka Enterprises, Yoobee (Natcoll Design School), NZ College of Early Childhood Education, NZ Graduate School of Education Limited, NZ School of Food and Wine Ltd, New Zealand College of China & Food Research, Rangi Ruru Early Childhood College, Royal Business College Limited, Tectra Limited, The NZ School of Travel & Tourism, The NZ School of Favel & Tourism, The NZ School of Packethetics, Nature 1972 (School of Packethetics, Nature 1972) (Nature 197

Disclaimer: The results in this report are generated from data submitted by Tertiary Education Organisations. While efforts have been made to verify the information, the Tertiary Education Commission does not attest to the accuracy or completeness of the results.

Cutoff Type: Closed Date Effective: 27 July, 2012 Date/Time Created: 10/09/2012 - 18:43