

## The Private Training Establishment sector



Level 1-2 81% Level 3-4 76% Level 5-6 77% Level 7-8 84%

This measure shows the proportion of courses in a given year that are successfully completed.

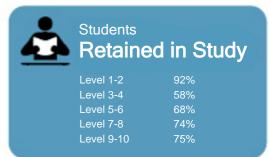


This measure shows the proportion of students in a given year who complete a qualification.

Level 9-10



This measure shows the proportion of students in a given year who progress to study at a higher level after completing a qualification at levels 1 - 4.



This measure shows the proportion of students in a given year that complete a qualification or re-enrol at the same tertiary education organisation in the following year.

## About the Private Training Establishment sector Government expectations of the Private Training Establishment sector

In 2010, the TEC funded 196 individual Private Training Establishments (PTEs) through its Student Achievement Component fund, for fewer than 20 to over 1,500 equivalent full-time student places.

Comparing PTEs may be difficult due to additional funding for some PTEs, and also the different sizes of PTEs.

The nature of enrolments at a specific PTE will influence its performance as well as the quality of the provision. For example, part-time and extra-mural students often have work or family commitments and cannot devote as much time and energy to their studies. They may also have different study goals.

An increase in enrolments in lengthy qualifications in 2010 may lower some TEOs' gualification completion rate.

The government expects PTEs to:

- Enable students to complete high-quality qualifications that lead to employment or higher-level education
- Deliver tailored learning opportunities, such as marae and iwi-based provision and Pasifika learning enviornments and training
- Provide speicalised qualifications and training

#### **Tertiary Education Strategy**

The Tertiary Education Strategy calls for better performance from the tertiary education sector as well as raising achievment for all learners under 25, and for Māori and Pacific learners.

#### Context

Year: 2010

Number of students in total: 46,984

Number of equivalent full- time student places: 26,677

Student ethnicity*		Level of study	
European	52%	Level 1-2	0%
Maori	25%	Level 3-4	55%
Pacific	17%	Level 5-6	30%
Asian	13%	Level 7-8	14%
Other	4%	Level 9-10	1%

\*Total may exceed 100% as some students identify with more than one ethnicity.

Disclaimer: The results in this report are generated from data submitted by Tertiary Education Organisations. While efforts have been made to verify the information, the Tertiary Education Commission does not attest to the accuracy or completeness of the results.

Report Version: 1
Asset ID: M0001v01






## **New Zealand Career College Ltd**

Organisation Type: Private Training Establishment Year: 2010



	lifications	
All Levels of Study	Level 1-2	
	Level 3-4	83%
070/	Level 5-6	88%
87%	Level 7-8	
	Level 9-10	

This measure shows the proportion of students in a given year who complete a qualification.



This measure shows the proportion of students in a given year who progress to study at a higher level after completing a qualification at levels 1 - 4.



This measure shows the proportion of students in a given year that complete a qualification or re-enrol at the same tertiary education organisation in the following year.

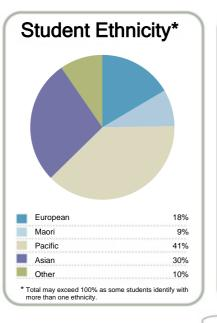
# Context

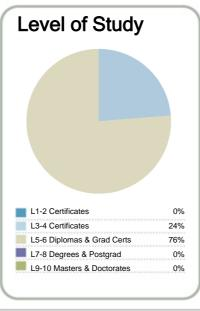
EFTS\*: 212 Students: 319

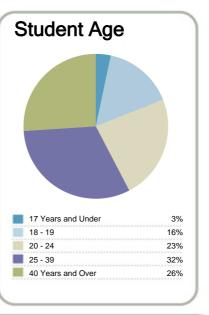
that are successfully completed.

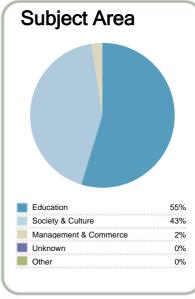
Further information about student characteristics may be available on the organisation's website.

\* Number of equivalent full time students











A Website is not available for this organisation

Disclaimer: The results in this report are generated from data submitted by Tertiary Education Organisations. While efforts have been made to verify the information, the Tertiary Education Commission does not attest to the accuracy or completeness of the results





## **New Zealand Career College Ltd**

Organisation Type: **Private Training Establishment** Year: **2010** 



This measure shows the proportion of courses in a given year that are successfully completed.



# Completion of **Qualifications**

This measure shows the proportion of students in a given year who complete a qualification.



# Student Progresssion to Higher Level Study

This measure shows the proportion of students in a given year who progress to study at a higher level after completing a qualification at levels 1 - 4.



This measure shows the proportion of students in a given year that complete a qualification or re-enrol at the same tertiary education organisation in the following year.

							quan	noution at levele 1		out	oation organication in the following year.		
	Media	n: 819	6		Median:	75%			Median: 22%			Median:	69%
1	EDENZ Colleges Ltd	1009	6	Action Adventure		100%	1	Eastwest Coll of Intercultural Studies	100%	1	Air New Zealand Aviation Institute		100%
1	Manaakitanga Aotearoa Charitable Trust	1009	6	AIS St Helens		100%	1	ICA	100%	1	Horowhenua Learning Centre		100%
1	New Zealand School of Radio Limited	1009	6	AMES Training and Resource Centre Ltd		100%	3	Natcoll Design Technology	83%	1	KAAT Trust		100%
1	Occupational Safety Management (NZ) Ltd	1009	6	Anamata PTE - Whakatane		100%	4	Hungry Creek Art and Crafts School	74%	1	Land Based Training Limited		100%
1	Peter Minturn (NZ) Goldsmith School	1009	6	Ardmore Flying School		100%	5	AMES Training and Resource Centre Ltd	74%	1	Manaakitanga Aotearoa Charitable Trust		100%
1	The Film School	1009	6	Aromaflex Academy		100%	6	Whitecliffe College of Arts and Design	69%	1	South Pacific Bible College		100%
1	Tipu Ora	1009	6	Bay of Plenty College of Homeopathy Ltd		100%	7	English Teaching College	67%	1	Trade Education Limited		100%
8	Corporate Academy Group	999	6	Canterbury College of Natural Medicine		100%	7	New Zealand Tertiary College Limited	67%	8	The Film School		98%
9	NZ Inst of Electrolysis & Beauty Therapy	999	6	Carey Baptist College		100%	9	Advance Training Centres	65%	9	Elliott Hairdressing Training Centre Ltd		97%
10	College of Law NZ	999	6	College of Law NZ		100%	10	Raffles College of Design and Commerce	64%	10	Ruraltec Limited		97%
11	NZ School of Outdoor Studies Limited	989	6	Corporate Academy Group		100%	11	Te Kura Motuhake o Te Ataarangi Inc	60%	11	NZ School of Outdoor Studies Limited		96%
12	New Zealand College of Chiropractic	979	6	Eastwest Coll of Intercultural Studies		100%	12	Learning Post Ltd	60%	12	Eastwest Coll of Intercultural Studies		95%
13	Success Maker Education Centre	979	6	EDENZ Colleges Ltd		100%	13	Ministry Training College Of Nz	60%	13	NZ Inst of Electrolysis & Beauty Therapy		95%
14	Eastwest Coll of Intercultural Studies	969	6	English Teaching College		100%	14	Action Adventure	58%	14	Mahurangi Technical Institute		95%
15	New Zealand Training Centre	959	6	Faith Bible College		100%	15	International Travel College of NZ	58%	15	Blueprint for Learning		93%
16	Mr Barber Training Centre	959	6	Manaakitanga Aotearoa Charitable Trust		100%	16	Te Wananga Takiura	58%	16	New Zealand Radio Training School		92%
17	Queenstown Resort College	959	6	New Zealand College of Chinese Medicine		100%	17	Alphacrucis Limited	55%	17	New Zealand College of Chiropractic		91%
18	Pathways Bible and Mission College	959	6	New Zealand School of Radio Limited		100%	18	Faith Bible College	55%	18	NZ Institute of Education 2007 Limited		91%
19	Good Shepherd College - Te Hepara Pai	959	6	NZ School of Acupuncture & TCM		100%	19	Manaakitanga Aotearoa Charitable Trust	52%	19	South Seas Film & Television School Ltd		91%
20	ACE Development	949	6	Pacific Int Hotel Management School Ltd		100%	20	Martin-Hautus	51%	20	AMES Training and Resource Centre Ltd		90%
21	Travel Careers & Training Limited	939	6	Pathways Bible and Mission College		100%	21	Design and Arts College of NZ Ltd	51%	21	EDENZ Colleges Ltd		90%

Disclaimer: The results in this report are generated from data submitted by Tertiary Education Organisations. While efforts have been made to verify the information, the Tertiary Education Commission does not attest to the accuracy or completeness of the results.





## **New Zealand Career College Ltd**

Organisation Type: **Private Training Establishment** Year: **2010** 



This measure shows the proportion of courses in a given year that are successfully completed.



# Completion of **Qualifications**

This measure shows the proportion of students in a given year who complete a qualification.



This measure shows the proportion of students in a given year who progress to study at a higher level after completing a qualification at levels 1 - 4.



This measure shows the proportion of students in a given year that complete a qualification or re-enrol at the same tertiary education organisation in the following year.

uiai	are successfully completed.						quali	ification at levels 1 - 4.			edu	cation organisation in the following year.	,	
	Media	ın: 81%	, b		Median:	75%			Median:	22%			Median:	69%
22	Mahurangi Technical Institute	93%	5 1	Peter Minturn (NZ) Goldsmith School		100%	22	Information Technology Training Inst.		50%	22	Mr Barber Training Centre		89%
23	National College of Security Personnel	93%	5 1	Rangi Ruru Early Childhood College		100%	22	Metro Training Services (MTS)		50%	23	Sir George Seymour College		88%
24	Carey Baptist College	93%	5 1	Stott's Cengage Education		100%	22	NZIH		50%	24	Queenstown Resort College		88%
25	Ashton Warner Nanny Academy	93%	5 1	Taranaki Educare		100%	22	Peter Minturn (NZ) Goldsmith School		50%	25	New Zealand School of Radio Limited		88%
26	South Seas Film & Television School Ltd	93%	5 1	Te Wananga Whare Tapere O Takitimu		100%	22	Taranaki Educare		50%	26	New Zealand Training Centre		87%
27	Nelson Technical Institute Ltd	92%	5 1	The Film School		100%	27	Sir George Seymour College		49%	27	Faith Bible College		86%
28	NZ Institute of Education 2007 Limited	92%	5 1	The Hairdressing College		100%	28	Fashion and Faces International		49%	28	Solomon Group		86%
29	Airways Training Centre	92%	5 1	Tipu Ora		100%	29	Rapu Ki Rua Institute		48%	29	The National School of Aesthetics		85%
30	Target Education	92%	5 1	Whitecliffe College of Arts and Design		100%	30	Land Based Training Limited		44%	30	Excel Ministries - Performing Arts		85%
31	Te Wananga Whare Tapere O Takitimu	91%	5 1	Whitireia Performing Arts Company Ltd		100%	30	Waikato School of Hairdressing Limited		44%	31	The Hairdressing College		85%
32	Pacific Int Hotel Management School Ltd	91%	32	Agriculture New Zealand		99%	32	ATC New Zealand		44%	32	Rangi Ruru Early Childhood College		85%
33	Faith Bible College	91%	33	NZ Inst of Electrolysis & Beauty Therapy		99%	33	Fairview Educational Services Limited		43%	33	New Zealand College of Chinese Medicine		85%
34	Sir George Seymour College	90%	34	New Zealand School of Education Limited		99%	34	New Zealand Management Academies		43%	34	Design and Arts College of NZ Ltd		84%
35	Porse ECE Training (NZ) Limited	90%	35	Alpha Training Centre		97%	35	Hair to Train		43%	35	Alpha Training Centre		84%
36	Bethlehem Institute Limited	90%	36	Ministry Training College Of Nz		96%	36	Excel Ministries - Performing Arts		41%	36	Peter Minturn (NZ) Goldsmith School		83%
37	Alpha Training Centre	90%	37	Elliott Hairdressing Training Centre Ltd		96%	37	NZ Institute of Education 2007 Limited		40%	37	NZ School of Acupuncture & TCM		83%
38	New Zealand College of Chinese Medicine	89%	38	Mr Barber Training Centre		96%	38	The Hairdressing College		40%	38	Rapu Ki Rua Institute		82%
39	Techtorium NZ Institute of IT Ltd	89%	39	People Potential Limited		95%	39	Winters School of Hairdressing 2008		39%	39	Ardmore Flying School		82%
40	English Teaching College	89%	40	NZ School of Outdoor Studies Limited		95%	40	New Zealand Welding School		39%	40	Kyrewood Equestrian Centre Limited		82%
41	New Zealand Tertiary College Limited	88%	41	Sir George Seymour College		95%	41	Headquarters Hairdressing Academy Ltd		38%	41	Lifeway College		81%
42	Taruna College	88%	42	The Learning Connexion Limited		94%	42	Academy Group (NZ) Limited		36%	42	Wellington Nannies College Limited		81%

Disclaimer: The results in this report are generated from data submitted by Tertiary Education Organisations. While efforts have been made to verify the information, the Tertiary Education Commission does not attest to the accuracy or completeness of the results.





## **New Zealand Career College Ltd**

Organisation Type: Private Training Establishment Year: 2010



This measure shows the proportion of courses in a given year that are successfully completed.



#### Completion of Qualifications

This measure shows the proportion of students in a given year who complete a qualification.



This measure shows the proportion of students in a given year who progress to study at a higher level after completing a qualification at levels 1 4



This measure shows the proportion of students in a given year that complete a qualification or re-enrol at the same tertiary education organisation in the following year.

Median: 69%

81% 80% 80% 79%

79% 79% 79%

78%

78% 78%

77% 77% 77%

							quali	fication at levels 1 - 4.			edu	cation organisation in the following
	Media	an: 81%		N	Median:	75%			Median:	22%		
43	South Pacific Bible College	88%	43	Mahurangi Technical Institute		93%	43	New Zealand Institute of Sport		36%	43	Wellcare Education Limited
44	Land Based Training Limited	88%	44	Travel Careers & Training Limited		92%	44	Workforce Development Limited		36%	44	Academy Group (NZ) Limited
45	Trinity Methodist Theological College	88%	45	Land Based Training Limited		91%	45	Pacific Training Institute (PTI)		33%	45	Ashton Warner Nanny Academy
46	Praxis	88%	46	Ashton Warner Nanny Academy		91%	45	Palmerston North School of Design Ltd		33%	46	Media Design School Limited
47	Blueprint for Learning	88%	47	The College of Future Learning NZ Ltd		90%	45	Patricks School of Hairdressing Limited		33%	47	ACE Development
48	New Zealand Inst of Fashion Tech Ltd	88%	48	Porse ECE Training (NZ) Limited		90%	48	The Cut Above Academy Limited		32%	48	Taruna College
49	NZ School of Acupuncture & TCM	87%	49	Airways Training Centre		90%	49	Adventure Education		32%	49	Samala Robinson Academy Ltd
50	Lifeway College	87%	50	Hungry Creek Art and Crafts School		88%	50	BEST Pacific Institute of Education Ltd		30%	50	Natcoll Design Technology
51	Air New Zealand Aviation Institute	87%	51	Information Technology Training Inst.		88%	51	New Zealand Career College Ltd		28%	51	Advance Training Centres
52	Information Technology Training Inst.	87%	52	Blueprint for Learning		88%	52	Mara Marketing Limited		28%	52	International Pacific College NZ
53	North Shore International Academy (NSIA)	87%	53	South Seas Film & Television School Ltd		88%	53	Agribusiness Training Limited		28%	53	AIS St Helens
54	Canterbury College of Natural Medicine	87%	54	Waikato Institute for Leisure and Sport		87%	54	Quantum Education Group Limited		28%	54	Phlair International College
55	Ardmore Flying School	87%	55	New Zealand Management Academies		87%	55	Agriculture New Zealand		27%	55	Travel Careers & Training Limited
56	NZ College of Early Childhood Education	86%	56	New Zealand Career College Ltd		87%	56	PEI		27%	56	Agriculture New Zealand
57	Netcor Campus (NZ Education & Tourism)	86%	57	South Pacific Bible College		87%	57	Tectra Limited		27%	57	Pathways Bible and Mission College
58	Tectra Limited	86%	58	Taruna College		86%	58	Lifeway College		27%	58	Bethlehem Institute Limited
59	Electec National College of Tech Ltd	86%	59	National College of Security Personnel		86%	59	Quantum Education Group ES Ltd		27%	59	Hair to Train
60	Rangi Ruru Early Childhood College	86%	60	Air New Zealand Aviation Institute		85%	60	New Zealand Inst of Fashion Tech Ltd		27%	60	Corporate Academy Group
61	People Potential Limited	86%	61	The Cut Above Academy Limited		85%	61	Institute of Applied Learning Limited		27%	61	Te Wananga Whare Tapere O Takitimu
62	Freelance Animation School Limited	86%	62	Tectra Limited		85%	62	Auckland City Training School		25%	62	Whitecliffe College of Arts and Design
63	The Cut Above Academy Limited	86%	63	Avonmore Tertiary Institute		84%	63	Quantum Education Group QT Limited		25%	63	BEST Pacific Institute of Education Ltd

Disclaimer: The results in this report are generated from data submitted by Tertiary Education Organisations. While efforts have been made to verify the information, the Tertiary Education Commission does not attest to the accuracy or completeness of the results.





## **New Zealand Career College Ltd**

Organisation Type: Private Training Establishment Year: 2010



This measure shows the proportion of courses in a given year that are successfully completed.



### Completion of Qualifications

This measure shows the proportion of students in a given year who complete a qualification.



This measure shows the proportion of students in a given year who progress to study at a higher level after completing a



This measure shows the proportion of students in a given year that complete a qualification or re-enrol at the same tertiary

tnat	are successfully completed.		******	complete a qualification.				fication at levels 1 - 4.			cation organisation in the following year.	tortiary	
	Median	: 81%			Median:	75%		Media	n: 22%		M	ledian:	69%
64	Ministry Training College Of Nz	86%	64	New Zealand Radio Training School		84%	64	Aronui Technical Training Centre	25%	64	Porse ECE Training (NZ) Limited		77%
65	Auckland City Training School	85%	65	Solomon Group		83%	65	Advanced Training Academy Limited	25%	65	New Zealand Tertiary College Limited		76%
66	New Zealand Skydiving School Ltd	85%	66	Wellington Nannies College Limited		83%	65	The Hairdressing Academy & Col of Beauty	25%	66	Te Wananga Takiura		76%
67	Wellcare Education Limited	85%	67	Freelance Animation School Limited		83%	65	Turanga Ararau	25%	67	Premier Hairdressing College Limited		75%
68	NZ Graduate School of Education Limited	85%	68	Advanced Training Academy Limited		83%	65	Whitireia Performing Arts Company Ltd	25%	68	Pacific Int Hotel Management School Ltd		75%
69	Te Wananga Takiura	84%	69	Construction Trade Training Unit		82%	69	Avonmore Tertiary Institute	24%	69	Elite Int School Of Beauty Therapy		74%
70	Ellipse Institute	84%	70	The National School of Aesthetics		82%	70	Onsite Education	24%	70	College of Law NZ		74%
71	Aperfield Montessori Trust	84%	71	Aronui Technical Training Centre		82%	71	Aromaflex Academy	24%	71	Te Kura Motuhake o Te Ataarangi Inc		74%
72	Media Design School Limited	84%	72	New Zealand Training Centre		82%	72	Polyethnic Institute of Studies	23%	72	New Zealand Inst of Fashion Tech Ltd		74%
73	The National School of Aesthetics	84%	73	NZ College of Early Childhood Education		82%	73	The NZ School of Travel & Tourism	22%	73	Academy of Diving Trust		74%
74	Premier Hairdressing College Limited	83%	74	Wellpark College		82%	74	North Shore International Academy (NSIA)	22%	74	Community Colleges New Zealand Ltd		73%
75	Solomon Group	83%	75	NZ College of Massage		82%	75	NZ College of Massage	21%	75	Aronui Technical Training Centre		73%
76	AIS St Helens	83%	76	Headquarters Hairdressing Academy Ltd		81%	76	Going Places Education Ltd	21%	76	Turanga Ararau		73%
77	Whitecliffe College of Arts and Design	83%	77	Ruraltec Limited		80%	77	Ruraltec Limited	21%	77	Carey Baptist College		73%
78	Laidlaw College Incorporated	83%	78	NZ Institute of Education 2007 Limited		80%	78	MSL Training Ltd	21%	78	The Nanny Centre NZ		72%
79	Vineyard College	83%	79	Hair to Train		80%	79	Academy of Diving Trust	20%	79	Techtorium NZ Institute of IT Ltd		72%
80	Action Adventure	82%	80	Lifeway College		80%	80	Naturopathic College of New Zealand	20%	80	Te Ata Hou Trust		72%
81	New Zealand Career College Ltd	82%	81	Media Design School Limited		80%	81	New Zealand College of Chinese Medicine	19%	81	New Zealand School of Education Limited		72%
82	The Sir Edmund Hillary Outdoor Pursuits	82%	82	Kyrewood Equestrian Centre Limited		80%	82	Anamata PTE - Whakatane	19%	82	Canterbury College of Natural Medicine		72%
83	Anamata PTE - Whakatane	82%	83	Premier Hairdressing College Limited		79%	82	Success Maker Education Centre	19%	83	Wellpark College		71%
84	The Hairdressing College	82%	84	Techtorium NZ Institute of IT Ltd		79%	84	Framework Solutions Limited	18%	84	Freelance Animation School Limited		71%

Disclaimer: The results in this report are generated from data submitted by Tertiary Education Organisations. While efforts have been made to verify the information, the Tertiary Education Commission does not attest to the accuracy or completeness of the results.





## **New Zealand Career College Ltd**

Organisation Type: Private Training Establishment Year: 2010



This measure shows the proportion of courses in a given year that are successfully completed.



### Completion of Qualifications

This measure shows the proportion of students in a given year who complete a qualification.



This measure shows the proportion of students in a given year who progress to study at a higher level after completing a



This measure shows the proportion of students in a given year that complete a qualification or re-enrol at the same tertiary

	•						quali	fication at levels 1 - 4.			edu	cation organisation in the following year.		
	Median:	81%		M	edian: 7	5%		M	ledian:	22%			Median:	69%
85	Academy of Diving Trust	82%	85	Winters School of Hairdressing 2008	7	8%	85	Wellington Nannies College Limited		18%	85	The College of Future Learning NZ Ltd		71%
86	Agriculture New Zealand	82%	86	Good Shepherd College - Te Hepara Pai	7	8%	86	Stott's Cengage Education		18%	86	International Travel College of NZ		71%
87	AMES Training and Resource Centre Ltd	81%	87	International College of Camille	7	8%	87	Vineyard College		17%	87	NZ College of Early Childhood Education		71%
88	Martin-Hautus	81%	88	Samala Robinson Academy Ltd	7	8%	88	Pathways Bible and Mission College		17%	88	DAS International Academy		71%
89	Waikato Institute for Leisure and Sport	81%	89	MSL Training Ltd	7	8%	88	Solomon Group		17%	89	Headquarters Hairdressing Academy Ltd		71%
90	Ruraltec Limited	81%	90	Wellcare Education Limited	7	7%	90	NZ School of Food and Wine Ltd		16%	90	Auckland Hotel & Chefs Training School		70%
91	The College of Future Learning NZ Ltd	81%	91	KAAT Trust	7	7%	91	Computer Power (NZ) Ltd (Spherion)		16%	91	Netcor Campus (NZ Education & Tourism)		70%
92	Wellington Nannies College Limited	81%	92	Academy of Diving Trust	7	6%	92	Elliott Hairdressing Training Centre Ltd		15%	92	Computer Power (NZ) Ltd (Spherion)		70%
93	The Professional Bar & Restaurant School	81%	93	Waikato Institute of Education	7	6%	92	Phlair International College		15%	93	NZ Graduate School of Education Limited		70%
94	New Zealand Management Academies	81%	94	Auckland City Training School	7	6%	94	Corporate Academy Group		15%	94	Anamata PTE - Whakatane		70%
95	Winters School of Hairdressing 2008	81%	95	New Zealand Inst of Fashion Tech Ltd	7	5%	95	AIS St Helens		14%	95	The Cut Above Academy Limited		70%
96	Palmerston North School of Design Ltd	81%	96	Auckland Hotel & Chefs Training School	7	5%	95	Electec National College of Tech Ltd		14%	96	Laidlaw College Incorporated		70%
97	New Zealand Radio Training School	81%	97	Horowhenua Learning Centre	7	5%	95	Nelson Technical Institute Ltd		14%	97	Lotus Holistic Centre		69%
98	Samala Robinson Academy Ltd	80%	98	Ag Challenge Limited	7	4%	95	Te Roopu A Iwi o Te Arawa		14%	98	Electec National College of Tech Ltd		69%
99	Waikato School of Hairdressing Limited	80%	99	Natcoll Design Technology	7	4%	99	National College of Security Personnel		14%	99	Airways Training Centre		69%
100	Maata Waka Enterprises	80%	100	ATC New Zealand	7	4%	100	Netcor Campus (NZ Education & Tourism)		14%	99	NZ School of Food and Wine Ltd		69%
101	New Zealand School of Education Limited	79%	101	Adventure Education	7	4%	101	Crown Institute of Studies		14%	101	Ag Challenge Limited		69%
102	Excel Ministries - Performing Arts	79%	102	The Sir Edmund Hillary Outdoor Pursuits	7	4%	102	Ag Challenge Limited		14%	102	New Zealand Institute of Sport		69%
103	International Pacific College NZ	79%	103	Netcor Campus (NZ Education & Tourism)	7	4%	103	Elite Int School Of Beauty Therapy		13%	103	Ministry Training College Of Nz		68%
104	Catholic Institute of Aotearoa NZ	79%	104	Advance Training Centres	7	4%	103	Waikato Institute of Education		13%	104	New Zealand Welding School		67%
105	Turanga Ararau	79%	105	Going Places Education Ltd	7	4%	105	Samala Robinson Academy Ltd		13%	105	Gestalt Institute of NZ		67%

Disclaimer: The results in this report are generated from data submitted by Tertiary Education Organisations. While efforts have been made to verify the information, the Tertiary Education Commission does not attest to the accuracy or completeness of the results.





## **New Zealand Career College Ltd**

Organisation Type: Private Training Establishment Year: 2010



This measure shows the proportion of courses in a given year that are successfully completed



### Completion of Qualifications

This measure shows the proportion of students in a given year who complete a qualification.



### Student Progresssion to Higher Level Study

This measure shows the proportion of students in a given year who progress to study at a higher level after completing a



This measure shows the proportion of students in a given year that complete a qualification or re-enrol at the same tertiary

triat	are successfully completed.			•			quali	fication at levels 1 - 4.	J		edu	cation organisation in the following year.	,	
	Median:	81%			Median:	75%		M	edian:	22%			Median:	69%
106	Hungry Creek Art and Crafts School	78%	106	International Travel College of NZ		74%	106	New Zealand Radio Training School		13%	105	Sue's Computer Training Company		67%
107	Whitireia Performing Arts Company Ltd	78%	107	Design and Arts College of NZ Ltd		73%	107	Training For You Limited		12%	107	New Zealand Management Academies		66%
108	MSL Training Ltd	78%	108	Royal Business College Limited		73%	108	Travel Careers & Training Limited		12%	108	Information Technology Training Inst.		66%
109	Ecumenical Board of Theological Studies	78%	109	The Professional Bar & Restaurant School		73%	109	EDENZ Colleges Ltd		12%	109	International College of Camille		66%
110	Bay of Plenty College of Homeopathy Ltd	78%	110	Ellipse Institute		73%	109	School of Business Ltd		12%	110	Winters School of Hairdressing 2008		65%
111	Quantum Education Group QT Limited	77%	111	Turanga Ararau		73%	111	The Professional Bar & Restaurant School		11%	111	Te Whare Wananga O Te Pihopatanga		65%
112	New Zealand Institute of Sport	77%	112	Vineyard College		72%	112	The College of Future Learning NZ Ltd		11%	112	English Teaching College		65%
113	Royal Business College Limited	77%	113	Waikato School of Hairdressing Limited		72%	113	Ruben Blades Hairdressing Academy		11%	113	G & H Training		65%
114	AMS Group Training	77%	114	New Zealand Institute of Sport		71%	114	DAS International Academy		10%	114	MSL Training Ltd		65%
115	The Learning Connexion Limited	77%	115	NZ Graduate School of Education Limited		71%	115	Blueprint for Learning		10%	115	ATC New Zealand		64%
116	Sue's Computer Training Company	77%	116	Excel Ministries - Performing Arts		71%	116	Kyrewood Equestrian Centre Limited		10%	116	Advanced Training Academy Limited		64%
117	Kyrewood Equestrian Centre Limited	77%	117	DAS International Academy		71%	116	Te Ata Hou Trust		10%	117	Hungry Creek Art and Crafts School		64%
118	Gestalt Institute of NZ	77%	118	G & H Training		71%	116	The National School of Aesthetics		10%	118	Aromaflex Academy		64%
119	Raffles College of Design and Commerce	76%	119	School of Business Ltd		70%	119	Waikato Institute for Leisure and Sport		10%	119	North Shore International Academy (NSIA)		63%
120	New Zealand Welding School	76%	120	North Shore International Academy (NSIA)		70%	120	Porse ECE Training (NZ) Limited		9%	120	National College of Security Personnel		63%
121	Phlair International College	76%	121	Praxis		69%	121	AMS Group Training		9%	121	New Zealand Career College Ltd		63%
122	Te Kura Motuhake o Te Ataarangi Inc	76%	122	Sue's Computer Training Company		69%	122	Taruna College		8%	122	CPS Training		63%
123	Avonmore Tertiary Institute	76%	123	Maata Waka Enterprises		69%	123	Air New Zealand Aviation Institute		8%	123	Target Education		62%
124	Wellpark College	76%	124	SAE Institute		68%	124	Premier Hairdressing College Limited		7%	124	Fashion and Faces International		62%
125	Agribusiness Training Limited	76%	125	Community Colleges New Zealand Ltd		68%	125	Horowhenua Learning Centre		7%	125	Action Adventure		62%
126	Quantum Education Group ES Ltd	75%	126	New Zealand Welding School		68%	125	NZ Inst of Electrolysis & Beauty Therapy		7%	126	SAE Institute		62%

Disclaimer: The results in this report are generated from data submitted by Tertiary Education Organisations. While efforts have been made to verify the information, the Tertiary Education Commission does not attest to the accuracy or completeness of the results.





## **New Zealand Career College Ltd**

Organisation Type: Private Training Establishment Year: 2010



This measure shows the proportion of courses in a given year that are successfully completed.

127 Design and Arts College of NZ Ltd 128 DAS International Academy 129 Advance Training Centres 130 Natcoll Design Technology Academy Group (NZ) Limited

133 Going Places Education Ltd Aronui Technical Training Centre 135 Te Roopu A Iwi o Te Arawa

ATC New Zealand

139 G & H Training

146 Alphacrucis Limited 147 Lotus Holistic Centre

137

Auckland Hotel & Chefs Training School

Quantum Education Group Limited

Pacific Training Institute (PTI) 141 Horowhenua Learning Centre Metro Training Services (MTS) Advanced Training Academy Limited 144 Elite Int School Of Beauty Therapy Elliott Hairdressing Training Centre Ltd



#### Completion of Qualifications

This measure shows the proportion of students in a given year who complete a qualification.

Median:	81%		N	ledian:	75%
	75%	127	New Zealand Tertiary College Limited		68%
	75%	128	Gestalt Institute of NZ		68%
	75%	129	Queenstown Resort College		68%
	75%	130	Mara Marketing Limited		67%
	75%	131	Success Maker Education Centre		67%
	75%	132	Patricks School of Hairdressing Limited		65%
	74%	133	The Hairdressing Academy & Col of Beauty		65%
	74%	134	BEST Pacific Institute of Education Ltd		65%
	74%	135	Academy Group (NZ) Limited		64%
	74%	136	New Zealand Skydiving School Ltd		64%
	74%	137	Trade Education Limited		64%
	74%	138	Learning Post Ltd		64%
	74%	139	Quantum Education Group QT Limited		63%
	74%	140	CPS Training		63%
	73%	141	Fairview Educational Services Limited		63%
	73%	142	Te Kura Motuhake o Te Ataarangi Inc		62%
	73%	143	Te Ata Hou Trust		62%
	73%	144	Fashion and Faces International		61%
	71%	145	Quantum Education Group Limited		61%
	71%	146	NZ School of Food and Wine Ltd		60%
	71%	147	Raffles College of Design and Commerce		60%



This measure shows the proportion of students in a given year who progress to study at a higher level after completing a qualification at levels 1 - 4.

)		M	ledian:	22%	
Ď	127	Mr Barber Training Centre		6%	
Ď	128	Chubb Training Solutions		6%	
Ď	129	Wellcare Education Limited		6%	
Ď	130	Auckland Hotel & Chefs Training School		5%	
Ď	131	Ashton Warner Nanny Academy		5%	
Ď	132	The Nanny Centre NZ		4%	
Ď	133	Community Colleges New Zealand Ltd		4%	
Ď	134	NZ School of Outdoor Studies Limited		4%	
Ď	135	Mahurangi Technical Institute		4%	
Ď	136	Ellipse Institute		3%	
Ď	137	Alpha Training Centre		0%	
Ď	137	Carey Baptist College		0%	
Ď	137	Construction Trade Training Unit		0%	
Ď	137	G & H Training		0%	
Ď	137	International College of Camille		0%	
Ď	137	KAAT Trust		0%	
Ď	137	New Zealand School of Radio Limited		0%	
Ď	137	The Sir Edmund Hillary Outdoor Pursuits		0%	
Ď	137	Trade Education Limited		0%	



This measure shows the proportion of students in a given year that complete a qualification or re-enrol at the same tertiary education organisation in the following year.

-	cation organication in the following years		
		Median:	69%
127	New Zealand Skydiving School Ltd		62%
128	Vineyard College		61%
129	Trinity Methodist Theological College		61%
130	Auckland City Training School		61%
131	Maata Waka Enterprises		60%
132	Waikato Institute for Leisure and Sport		60%
133	Training For You Limited		60%
134	The Learning Connexion Limited		60%
135	Raffles College of Design and Commerce		60%
136	Palmerston North School of Design Ltd		59%
137	Adventure Education		59%
138	NZ College of Massage		58%
139	Waikato School of Hairdressing Limited		58%
140	Mara Marketing Limited		58%
141	Tectra Limited		57%
142	Avonmore Tertiary Institute		57%
143	Construction Trade Training Unit		57%
144	Quantum Education Group QT Limited		56%
145	Fairview Educational Services Limited		56%
146	Polyethnic Institute of Studies		56%
147	School of Business Ltd		54%

Disclaimer: The results in this report are generated from data submitted by Tertiary Education Organisations. While efforts have been made to verify the information, the Tertiary Education Commission does not attest to the accuracy or completeness of the results.





## **New Zealand Career College Ltd**

Organisation Type: Private Training Establishment Year: 2010

Median: 22%



This measure shows the proportion of courses in a given year that are successfully completed.



#### Completion of Qualifications

This measure shows the proportion of students in a given year who complete a qualification.

		Median:	81%			Median:	75%
148	Hair to Train		70%	148	Quantum Education Group ES Ltd		59%
149	Te Ata Hou Trust		70%	149	Bethlehem Institute Limited		59%
150	Ag Challenge Limited		70%	150	Elite Int School Of Beauty Therapy		59%
151	Patricks School of Hairdressing Limited		69%	151	Workforce Development Limited		59%
152	KAAT Trust		69%	152	Te Roopu A Iwi o Te Arawa		59%
153	BEST Pacific Institute of Education Ltd		69%	153	Metro Training Services (MTS)		58%
154	NZ School of Food and Wine Ltd		69%	154	Pacific Training Institute (PTI)		58%
155	Rapu Ki Rua Institute		69%	155	Target Education		58%
156	Learning Post Ltd		69%	156	ACE Development		56%
157	Naturopathic College of New Zealand		69%	157	Institute of Applied Learning Limited		56%
158	Workforce Development Limited		68%	158	Laidlaw College Incorporated		56%
159	Community Colleges New Zealand Ltd		68%	159	Training For You Limited		55%
160	South Pacific College of Nat Therapies		67%	160	Polyethnic Institute of Studies		55%
161	Headquarters Hairdressing Academy Ltd		67%	161	Rapu Ki Rua Institute		54%
162	Construction Trade Training Unit		66%	162	Catholic Institute of Aotearoa NZ		54%
163	International College of Camille		65%	163	Naturopathic College of New Zealand		54%
164	School of Business Ltd		65%	164	Martin-Hautus		53%
165	Adventure Education		65%	165	International Pacific College NZ		50%
166	Polyethnic Institute of Studies		65%	166	Te Wananga Takiura		50%
167	Crown Institute of Studies		65%	167	Palmerston North School of Design Ltd		50%
168	Fairview Educational Services Limited		64%	168	Phlair International College		49%



This measure shows the proportion of students in a given year who progress to study at a higher level after completing a qualification at levels 1 - 4.



This measure shows the proportion of students in a given year that complete a qualification or re-enrol at the same tertiary education organisation in the following year.

		Median:	69%
148	Pacific Training Institute (PTI)		54%
148	Taranaki Educare		54%
150	Martin-Hautus		53%
151	Workforce Development Limited		53%
152	Bay of Plenty College of Homeopathy Ltd		53%
153	Quantum Education Group Limited		52%
154	Royal Business College Limited		52%
155	Alphacrucis Limited		51%
156	Going Places Education Ltd		51%
157	Te Roopu A lwi o Te Arawa		50%
157	Whitireia Performing Arts Company Ltd		50%
159	The Professional Bar & Restaurant School		49%
160	Aperfield Montessori Trust		49%
161	South Pacific College of Nat Therapies		49%
162	Patricks School of Hairdressing Limited		48%
163	Ecumenical Board of Theological Studies		48%
164	Quantum Education Group ES Ltd		47%
165	Good Shepherd College - Te Hepara Pai		47%
166	Metro Training Services (MTS)		45%
167	Agribusiness Training Limited		45%
168	AMS Group Training		45%

Disclaimer: The results in this report are generated from data submitted by Tertiary Education Organisations. While efforts have been made to verify the information, the Tertiary Education Commission does not attest to the accuracy or completeness of the results

Cutoff Type: Closed Date Effective: 16 July, 2011 Date/Time Created: 24/08/2011 - 03:54





## **New Zealand Career College Ltd**

Organisation Type: Private Training Establishment Year: 2010



This measure shows the proportion of courses in a given year that are successfully completed.



#### Completion of Qualifications

This measure shows the proportion of students in a given year who complete a qualification.

		Median:	81%		Me	edian:	75%
169	International Travel College of NZ		64%	169	Computer Power (NZ) Ltd (Spherion)		49%
170	Taranaki Educare		63%	170	Agribusiness Training Limited		48%
171	NZ College of Massage		63%	171	Lotus Holistic Centre		48%
172	Training For You Limited		61%	172	Crown Institute of Studies		47%
173	The Hairdressing Academy & Col of Beauty		60%	173	Alphacrucis Limited		46%
174	Te Whare Wananga O Te Pihopatanga		60%	174	South Pacific College of Nat Therapies		46%
175	Fashion and Faces International		59%	175	New Zealand College of Chiropractic		43%
176	Aromaflex Academy		58%	176	Onsite Education		42%
177	Mara Marketing Limited		57%	177	PEI		42%
178	CPS Training		55%	178	Electec National College of Tech Ltd		41%
179	Computer Power (NZ) Ltd (Spherion)		53%	179	Nelson Technical Institute Ltd		40%
180	PEI		52%	180	Framework Solutions Limited		36%
181	The NZ School of Travel & Tourism		50%	181	Aperfield Montessori Trust		35%
182	Ruben Blades Hairdressing Academy		50%	182	AMS Group Training		26%
183	Waikato Institute of Education		47%	183	Ecumenical Board of Theological Studies		23%
184	Onsite Education		47%	184	Ruben Blades Hairdressing Academy		22%
185	Institute of Applied Learning Limited		46%	185	Waikato Centre for Herbal Medicine Ltd		17%
186	Stott's Cengage Education		46%	186	Te Whare Wananga O Te Pihopatanga		16%
187	Waikato Centre for Herbal Medicine Ltd		45%	187	The NZ School of Travel & Tourism		16%
188	Framework Solutions Limited		44%	188	Chubb Training Solutions		15%
189	ICA		43%	189	Auckland College of Classical Homeopathy		0%



This measure shows the proportion of students in a given year who progress to study at a higher level after completing a qualification at levels 1 - 4.



This measure shows the proportion of students in a given year that complete a qualification or re-enrol at the same tertiary education organisation in the following year.

		Median:	69%
169	The Hairdressing Academy & Col of Beauty		43%
170	Waikato Centre for Herbal Medicine Ltd		43%
171	NZIH		43%
172	Catholic Institute of Aotearoa NZ		41%
173	Waikato Institute of Education		40%
174	Ruben Blades Hairdressing Academy		40%
175	Crown Institute of Studies		40%
176	Success Maker Education Centre		40%
177	Onsite Education		38%
178	Naturopathic College of New Zealand		35%
179	Stott's Cengage Education		33%
180	Nelson Technical Institute Ltd		33%
181	Institute of Applied Learning Limited		31%
182	Learning Post Ltd		30%
183	The Sir Edmund Hillary Outdoor Pursuits		30%
184	Framework Solutions Limited		29%
185	Chubb Training Solutions		29%
186	Ellipse Institute		28%
187	PEI		27%
188	Tipu Ora		24%
189	The NZ School of Travel & Tourism		17%

Disclaimer: The results in this report are generated from data submitted by Tertiary Education Organisations. While efforts have been made to verify the information, the Tertiary Education Commission does not attest to the accuracy or completeness of the results.

Cutoff Type: Closed Date Effective: 16 July, 2011 Date/Time Created: 24/08/2011 - 03:54





## **New Zealand Career College Ltd**

Organisation Type: Private Training Establishment

Year: 2010



This measure shows the proportion of courses in a given year that are successfully completed.

	Median	: 81%
190	Trade Education Limited	38%
191	Auckland College of Classical Homeopathy	33%
192	NZ Career College (2010) Limited	32%
193	Chubb Training Solutions	15%



This measure shows the proportion of students in a given year who complete a qualification.

%		Median:	75%
%	189	ICA	0%
%	189	NZ Career College (2010) Limited	0%
%	189	Occupational Safety Management (NZ) Ltd	0%
%	189	Trinity Methodist Theological College	0%



This measure shows the proportion of students in a given year who progress to study at a higher level after completing a qualification at levels 1 - 4.



This measure shows the proportion of students in a given year that complete a qualification or re-enrol at the same tertiary education organisation in the following year.

	Wedan	. 69%
190	ICA	4%
191	Auckland College of Classical Homeopathy	1%
192	Directions Appearance Technology Trainin	0%
192	MASTERS Institute	0%
192	NZ Career College (2010) Limited	0%
192	Occupational Safety Management (NZ) Ltd	0%
192	Wellington Performing Arts Centre Limite	0%

Disclaimer: The results in this report are generated from data submitted by Tertiary Education Organisations. While efforts have been made to verify the information, the Tertiary Education Commission does not attest to the accuracy or completeness of the results.