

The Private Training Establishment sector



Level 1-2 81% Level 3-4 76% Level 5-6 77% Level 7-8 84%

This measure shows the proportion of courses in a given year that are successfully completed.



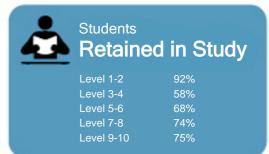
This measure shows the proportion of students in a given year who complete a qualification.

Level 9-10



This measure shows the proportion of students in a given year who progress to study at a higher level after completing a qualification at levels 1 - 4.

Level 4



This measure shows the proportion of students in a given year that complete a qualification or re-enrol at the same tertiary education organisation in the following year.

About the Private Training Establishment sector Government expectations of the Private Training Establishment sector

In 2010, the TEC funded 196 individual Private Training Establishments (PTEs) through its Student Achievement Component fund, for fewer than 20 to over 1,500 equivalent full-time student places.

Comparing PTEs may be difficult due to additional funding for some PTEs, and also the different sizes of PTEs.

The nature of enrolments at a specific PTE will influence its performance as well as the quality of the provision. For example, part-time and extra-mural students often have work or family commitments and cannot devote as much time and energy to their studies. They may also have different study goals.

An increase in enrolments in lengthy qualifications in 2010 may lower some TEOs' gualification completion rate.

The government expects PTEs to:

- Enable students to complete high-quality qualifications that lead to employment or higher-level education
- Deliver tailored learning opportunities, such as marae and iwi-based provision and Pasifika learning enviornments and training
- Provide speicalised qualifications and training

Tertiary Education Strategy

The Tertiary Education Strategy calls for better performance from the tertiary education sector as well as raising achievment for all learners under 25, and for Māori and Pacific learners.

Context

Year: 2010

Number of students in total: 46,984

Number of equivalent full- time student places: 26,677

Student ethnicity*		Level of study	
European	52%	Level 1-2	0%
Maori	25%	Level 3-4	55%
Pacific	17%	Level 5-6	30%
Asian	13%	Level 7-8	14%
Other	4%	Level 9-10	1%

*Total may exceed 100% as some students identify with more than one ethnicity.

Disclaimer: The results in this report are generated from data submitted by Tertiary Education Organisations. While efforts have been made to verify the information, the Tertiary Education Commission does not attest to the accuracy or completeness of the results.

Report Version: 1
Asset ID: M0001v01





Lotus Holistic Centre

Organisation Type: **Private Training Establishment** Year: 2010




This measure shows	s the proportion	of courses	in a given year
that are successfully	completed.		



This measure shows the proportion of students in a given year who complete a qualification.



This measure shows the proportion of students in a given year who progress to study at a higher level after completing a qualification at levels 1 - 4.



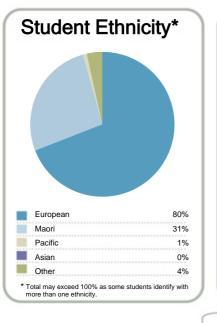
This measure shows the proportion of students in a given year that complete a qualification or re-enrol at the same tertiary education organisation in the following year.

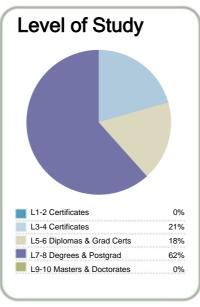
Context

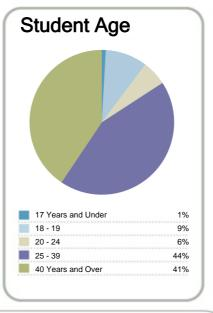
EFTS*: 55 Students: 72

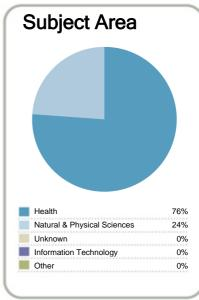
Further information about student characteristics may be available on the organisation's website.

* Number of equivalent full time students











http://www.lotusmassage.co.nz

Disclaimer: The results in this report are generated from data submitted by Tertiary Education Organisations. While efforts have been made to verify the information, the Tertiary Education Commission does not attest to the accuracy or completeness of the results





Lotus Holistic Centre

Organisation Type: **Private Training Establishment** Year: **2010**



This measure shows the proportion of courses in a given year that are successfully completed.



Completion of **Qualifications**

This measure shows the proportion of students in a given year who complete a qualification.



Student Progresssion to Higher Level Study

This measure shows the proportion of students in a given year who progress to study at a higher level after completing a qualification at levels 1 - 4.



This measure shows the proportion of students in a given year that complete a qualification or re-enrol at the same tertiary education organisation in the following year.

							quan	noution at levele 1		out	oation organication in the following year.		
	Media	n: 819	6		Median:	75%			Median: 22%			Median:	69%
1	EDENZ Colleges Ltd	1009	6	Action Adventure		100%	1	Eastwest Coll of Intercultural Studies	100%	1	Air New Zealand Aviation Institute		100%
1	Manaakitanga Aotearoa Charitable Trust	1009	6	AIS St Helens		100%	1	ICA	100%	1	Horowhenua Learning Centre		100%
1	New Zealand School of Radio Limited	1009	6	AMES Training and Resource Centre Ltd		100%	3	Natcoll Design Technology	83%	1	KAAT Trust		100%
1	Occupational Safety Management (NZ) Ltd	1009	6	Anamata PTE - Whakatane		100%	4	Hungry Creek Art and Crafts School	74%	1	Land Based Training Limited		100%
1	Peter Minturn (NZ) Goldsmith School	1009	6	Ardmore Flying School		100%	5	AMES Training and Resource Centre Ltd	74%	1	Manaakitanga Aotearoa Charitable Trust		100%
1	The Film School	1009	6	Aromaflex Academy		100%	6	Whitecliffe College of Arts and Design	69%	1	South Pacific Bible College		100%
1	Tipu Ora	1009	6	Bay of Plenty College of Homeopathy Ltd		100%	7	English Teaching College	67%	1	Trade Education Limited		100%
8	Corporate Academy Group	999	6	Canterbury College of Natural Medicine		100%	7	New Zealand Tertiary College Limited	67%	8	The Film School		98%
9	NZ Inst of Electrolysis & Beauty Therapy	999	6	Carey Baptist College		100%	9	Advance Training Centres	65%	9	Elliott Hairdressing Training Centre Ltd		97%
10	College of Law NZ	999	6	College of Law NZ		100%	10	Raffles College of Design and Commerce	64%	10	Ruraltec Limited		97%
11	NZ School of Outdoor Studies Limited	989	6	Corporate Academy Group		100%	11	Te Kura Motuhake o Te Ataarangi Inc	60%	11	NZ School of Outdoor Studies Limited		96%
12	New Zealand College of Chiropractic	979	6	Eastwest Coll of Intercultural Studies		100%	12	Learning Post Ltd	60%	12	Eastwest Coll of Intercultural Studies		95%
13	Success Maker Education Centre	979	6	EDENZ Colleges Ltd		100%	13	Ministry Training College Of Nz	60%	13	NZ Inst of Electrolysis & Beauty Therapy		95%
14	Eastwest Coll of Intercultural Studies	969	6	English Teaching College		100%	14	Action Adventure	58%	14	Mahurangi Technical Institute		95%
15	New Zealand Training Centre	959	6	Faith Bible College		100%	15	International Travel College of NZ	58%	15	Blueprint for Learning		93%
16	Mr Barber Training Centre	959	6	Manaakitanga Aotearoa Charitable Trust		100%	16	Te Wananga Takiura	58%	16	New Zealand Radio Training School		92%
17	Queenstown Resort College	959	6	New Zealand College of Chinese Medicine		100%	17	Alphacrucis Limited	55%	17	New Zealand College of Chiropractic		91%
18	Pathways Bible and Mission College	959	6	New Zealand School of Radio Limited		100%	18	Faith Bible College	55%	18	NZ Institute of Education 2007 Limited		91%
19	Good Shepherd College - Te Hepara Pai	959	6	NZ School of Acupuncture & TCM		100%	19	Manaakitanga Aotearoa Charitable Trust	52%	19	South Seas Film & Television School Ltd		91%
20	ACE Development	949	6	Pacific Int Hotel Management School Ltd		100%	20	Martin-Hautus	51%	20	AMES Training and Resource Centre Ltd		90%
21	Travel Careers & Training Limited	939	6	Pathways Bible and Mission College		100%	21	Design and Arts College of NZ Ltd	51%	21	EDENZ Colleges Ltd		90%

Disclaimer: The results in this report are generated from data submitted by Tertiary Education Organisations. While efforts have been made to verify the information, the Tertiary Education Commission does not attest to the accuracy or completeness of the results.





Lotus Holistic Centre

Organisation Type: Private Training Establishment Year: 2010



This measure shows the proportion of courses in a given year



Completion of Qualifications

This measure shows the proportion of students in a given year who complete a qualification.



This measure shows the proportion of students in a given year who progress to study at a higher level after completing a



This measure shows the proportion of students in a given year that complete a qualification or re-enrol at the same tertiary

tha	t are successfully completed.		vv	no complete a qualification.			o progress to study at a fligher level after completing alification at levels 1 - 4.	y a	education organisation in the following year.	tertiary
	Me	dian: 8	1%		Median: 75%		Me	dian: 22%	M	Median: 69%
22	Mahurangi Technical Institute	93	3%	1 Peter Minturn (NZ) Goldsmith School	100%	22	2 Information Technology Training Inst.	50%	22 Mr Barber Training Centre	89%
23	National College of Security Personnel	93	3%	1 Rangi Ruru Early Childhood College	100%	22	Metro Training Services (MTS)	50%	23 Sir George Seymour College	88%
24	Carey Baptist College	93	3%	1 Stott's Cengage Education	100%	22	2 NZIH	50%	24 Queenstown Resort College	88%
25	Ashton Warner Nanny Academy	93	3%	1 Taranaki Educare	100%	22	Peter Minturn (NZ) Goldsmith School	50%	25 New Zealand School of Radio Limited	88%
26	South Seas Film & Television School Ltd	93	3%	1 Te Wananga Whare Tapere O Takitimu	100%	22	2 Taranaki Educare	50%	26 New Zealand Training Centre	87%
27	Nelson Technical Institute Ltd	92	2%	1 The Film School	100%	27	7 Sir George Seymour College	49%	27 Faith Bible College	86%
28	NZ Institute of Education 2007 Limited	92	2%	1 The Hairdressing College	100%	28	B Fashion and Faces International	49%	28 Solomon Group	86%
29	Airways Training Centre	92	2%	1 Tipu Ora	100%	29	Rapu Ki Rua Institute	48%	29 The National School of Aesthetics	85%
30	Target Education	92	2%	1 Whitecliffe College of Arts and Design	100%	30	Land Based Training Limited	44%	30 Excel Ministries - Performing Arts	85%
31	Te Wananga Whare Tapere O Takitimu	9.	1%	1 Whitireia Performing Arts Company Ltd	100%	30	Waikato School of Hairdressing Limited	44%	31 The Hairdressing College	85%
32	Pacific Int Hotel Management School Ltd	9.	1%	32 Agriculture New Zealand	99%	32	2 ATC New Zealand	44%	32 Rangi Ruru Early Childhood College	85%
33	Faith Bible College	9	1%	NZ Inst of Electrolysis & Beauty Therapy	99%	33	B Fairview Educational Services Limited	43%	33 New Zealand College of Chinese Medicine	85%
34	Sir George Seymour College	90)%	New Zealand School of Education Limited	99%	34	New Zealand Management Academies	43%	34 Design and Arts College of NZ Ltd	84%
35	Porse ECE Training (NZ) Limited	90)%	35 Alpha Training Centre	97%	38	5 Hair to Train	43%	35 Alpha Training Centre	84%
36	Bethlehem Institute Limited	90)%	Ministry Training College Of Nz	96%	36	Excel Ministries - Performing Arts	41%	36 Peter Minturn (NZ) Goldsmith School	83%
37	Alpha Training Centre	90)%	37 Elliott Hairdressing Training Centre Ltd	96%	37	NZ Institute of Education 2007 Limited	40%	37 NZ School of Acupuncture & TCM	83%
38	New Zealand College of Chinese Medicine	89	9%	38 Mr Barber Training Centre	96%	38	B The Hairdressing College	40%	38 Rapu Ki Rua Institute	82%
39	Techtorium NZ Institute of IT Ltd	89	9%	39 People Potential Limited	95%	39	Winters School of Hairdressing 2008	39%	39 Ardmore Flying School	82%
40	English Teaching College	89	9%	40 NZ School of Outdoor Studies Limited	95%	40	New Zealand Welding School	39%	40 Kyrewood Equestrian Centre Limited	82%
41	New Zealand Tertiary College Limited	88	3%	41 Sir George Seymour College	95%	4	Headquarters Hairdressing Academy Ltd	38%	41 Lifeway College	81%
42	Taruna College	88	3%	The Learning Connexion Limited	94%	42	2 Academy Group (NZ) Limited	36%	42 Wellington Nannies College Limited	81%

Disclaimer: The results in this report are generated from data submitted by Tertiary Education Organisations. While efforts have been made to verify the information, the Tertiary Education Commission does not attest to the accuracy or completeness of the results.





Lotus Holistic Centre

Organisation Type: **Private Training Establishment** Year: **2010**



This measure shows the proportion of courses in a given year that are successfully completed.



Completion of **Qualifications**

This measure shows the proportion of students in a given year who complete a qualification.



This measure shows the proportion of students in a given year who progress to study at a higher level after completing a qualification at levels 1 - 4.



This measure shows the proportion of students in a given year that complete a qualification or re-enrol at the same tertiary education organisation in the following year.

	,						quali	fication at levels 1 - 4.			edu	cation organisation in the following year.		
	Median	: 81%			Median:	75%			Median:	22%			Median:	69%
43	South Pacific Bible College	88%	43	Mahurangi Technical Institute		93%	43	New Zealand Institute of Sport		36%	43	Wellcare Education Limited		81%
44	Land Based Training Limited	88%	44	Travel Careers & Training Limited		92%	44	Workforce Development Limited		36%	44	Academy Group (NZ) Limited		81%
45	Trinity Methodist Theological College	88%	45	Land Based Training Limited		91%	45	Pacific Training Institute (PTI)		33%	45	Ashton Warner Nanny Academy		80%
46	Praxis	88%	46	Ashton Warner Nanny Academy		91%	45	Palmerston North School of Design Ltd		33%	46	Media Design School Limited		80%
47	Blueprint for Learning	88%	47	The College of Future Learning NZ Ltd		90%	45	Patricks School of Hairdressing Limited		33%	47	ACE Development		79%
48	New Zealand Inst of Fashion Tech Ltd	88%	48	Porse ECE Training (NZ) Limited		90%	48	The Cut Above Academy Limited		32%	48	Taruna College		79%
49	NZ School of Acupuncture & TCM	87%	49	Airways Training Centre		90%	49	Adventure Education		32%	49	Samala Robinson Academy Ltd		79%
50	Lifeway College	87%	50	Hungry Creek Art and Crafts School		88%	50	BEST Pacific Institute of Education Ltd		30%	50	Natcoll Design Technology		79%
51	Air New Zealand Aviation Institute	87%	51	Information Technology Training Inst.		88%	51	New Zealand Career College Ltd		28%	51	Advance Training Centres		79%
52	Information Technology Training Inst.	87%	52	Blueprint for Learning		88%	52	Mara Marketing Limited		28%	52	International Pacific College NZ		79%
53	North Shore International Academy (NSIA)	87%	53	South Seas Film & Television School Ltd		88%	53	Agribusiness Training Limited		28%	53	AIS St Helens		78%
54	Canterbury College of Natural Medicine	87%	54	Waikato Institute for Leisure and Sport		87%	54	Quantum Education Group Limited		28%	54	Phlair International College		78%
55	Ardmore Flying School	87%	55	New Zealand Management Academies		87%	55	Agriculture New Zealand		27%	55	Travel Careers & Training Limited		78%
56	NZ College of Early Childhood Education	86%	56	New Zealand Career College Ltd		87%	56	PEI		27%	56	Agriculture New Zealand		78%
57	Netcor Campus (NZ Education & Tourism)	86%	57	South Pacific Bible College		87%	57	Tectra Limited		27%	57	Pathways Bible and Mission College		78%
58	Tectra Limited	86%	58	Taruna College		86%	58	Lifeway College		27%	58	Bethlehem Institute Limited		78%
59	Electec National College of Tech Ltd	86%	59	National College of Security Personnel		86%	59	Quantum Education Group ES Ltd		27%	59	Hair to Train		77%
60	Rangi Ruru Early Childhood College	86%	60	Air New Zealand Aviation Institute		85%	60	New Zealand Inst of Fashion Tech Ltd		27%	60	Corporate Academy Group		77%
61	People Potential Limited	86%	61	The Cut Above Academy Limited		85%	61	Institute of Applied Learning Limited		27%	61	Te Wananga Whare Tapere O Takitimu		77%
62	Freelance Animation School Limited	86%	62	Tectra Limited		85%	62	Auckland City Training School		25%	62	Whitecliffe College of Arts and Design		77%
63	The Cut Above Academy Limited	86%	63	Avonmore Tertiary Institute		84%	63	Quantum Education Group QT Limited		25%	63	BEST Pacific Institute of Education Ltd		77%

Disclaimer: The results in this report are generated from data submitted by Tertiary Education Organisations. While efforts have been made to verify the information, the Tertiary Education Commission does not attest to the accuracy or completeness of the results.





Lotus Holistic Centre

Organisation Type: **Private Training Establishment** Year: **2010**



This measure shows the proportion of courses in a given year that are successfully completed.



Completion of **Qualifications**

This measure shows the proportion of students in a given year who complete a qualification.



This measure shows the proportion of students in a given year who progress to study at a higher level after completing a qualification at levels 1 - 4.



This measure shows the proportion of students in a given year that complete a qualification or re-enrol at the same tertiary education organisation in the following year.

	,p						quali	fication at levels 1 - 4.			edu	cation organisation in the following year.		
	Median	81%			Median:	75%			Median:	22%			Median:	69%
64	Ministry Training College Of Nz	86%	64	New Zealand Radio Training School		84%	64	Aronui Technical Training Centre		25%	64	Porse ECE Training (NZ) Limited		77%
65	Auckland City Training School	85%	65	Solomon Group		83%	65	Advanced Training Academy Limited		25%	65	New Zealand Tertiary College Limited		76%
66	New Zealand Skydiving School Ltd	85%	66	Wellington Nannies College Limited		83%	65	The Hairdressing Academy & Col of Beauty		25%	66	Te Wananga Takiura		76%
67	Wellcare Education Limited	85%	67	Freelance Animation School Limited		83%	65	Turanga Ararau		25%	67	Premier Hairdressing College Limited		75%
68	NZ Graduate School of Education Limited	85%	68	Advanced Training Academy Limited		83%	65	Whitireia Performing Arts Company Ltd		25%	68	Pacific Int Hotel Management School Ltd		75%
69	Te Wananga Takiura	84%	69	Construction Trade Training Unit		82%	69	Avonmore Tertiary Institute		24%	69	Elite Int School Of Beauty Therapy		74%
70	Ellipse Institute	84%	70	The National School of Aesthetics		82%	70	Onsite Education		24%	70	College of Law NZ		74%
71	Aperfield Montessori Trust	84%	71	Aronui Technical Training Centre		82%	71	Aromaflex Academy		24%	71	Te Kura Motuhake o Te Ataarangi Inc		74%
72	Media Design School Limited	84%	72	New Zealand Training Centre		82%	72	Polyethnic Institute of Studies		23%	72	New Zealand Inst of Fashion Tech Ltd		74%
73	The National School of Aesthetics	84%	73	NZ College of Early Childhood Education		82%	73	The NZ School of Travel & Tourism		22%	73	Academy of Diving Trust		74%
74	Premier Hairdressing College Limited	83%	74	Wellpark College		82%	74	North Shore International Academy (NSIA)		22%	74	Community Colleges New Zealand Ltd		73%
75	Solomon Group	83%	75	NZ College of Massage		82%	75	NZ College of Massage		21%	75	Aronui Technical Training Centre		73%
76	AIS St Helens	83%	76	Headquarters Hairdressing Academy Ltd		81%	76	Going Places Education Ltd		21%	76	Turanga Ararau		73%
77	Whitecliffe College of Arts and Design	83%	77	Ruraltec Limited		80%	77	Ruraltec Limited		21%	77	Carey Baptist College		73%
78	Laidlaw College Incorporated	83%	78	NZ Institute of Education 2007 Limited		80%	78	MSL Training Ltd		21%	78	The Nanny Centre NZ		72%
79	Vineyard College	83%	79	Hair to Train		80%	79	Academy of Diving Trust		20%	79	Techtorium NZ Institute of IT Ltd		72%
80	Action Adventure	82%	80	Lifeway College		80%	80	Naturopathic College of New Zealand		20%	80	Te Ata Hou Trust		72%
81	New Zealand Career College Ltd	82%	81	Media Design School Limited		80%	81	New Zealand College of Chinese Medicine		19%	81	New Zealand School of Education Limited		72%
82	The Sir Edmund Hillary Outdoor Pursuits	82%	82	Kyrewood Equestrian Centre Limited		80%	82	Anamata PTE - Whakatane		19%	82	Canterbury College of Natural Medicine		72%
83	Anamata PTE - Whakatane	82%	83	Premier Hairdressing College Limited		79%	82	Success Maker Education Centre		19%	83	Wellpark College		71%
84	The Hairdressing College	82%	84	Techtorium NZ Institute of IT Ltd		79%	84	Framework Solutions Limited		18%	84	Freelance Animation School Limited		71%

Disclaimer: The results in this report are generated from data submitted by Tertiary Education Organisations. While efforts have been made to verify the information, the Tertiary Education Commission does not attest to the accuracy or completeness of the results.





Lotus Holistic Centre

Organisation Type: Private Training Establishment

Year: 2010



This measure shows the proportion of courses in a given year that are successfully completed.



Completion of Qualifications

This measure shows the proportion of students in a given year who complete a qualification.



This measure shows the proportion of students in a given year who progress to study at a higher level after completing a qualification at levels 1 - 4



This measure shows the proportion of students in a given year that complete a qualification or re-enrol at the same tertiary education organisation in the following year

							quali	fication at levels 1 - 4.			eau	ication organisation in the following year.		
	Median:	81%		M	edian: 7	5%		Me	edian:	22%			Median:	69%
85	Academy of Diving Trust	82%	85	Winters School of Hairdressing 2008	7	8%	85	Wellington Nannies College Limited		18%	85	The College of Future Learning NZ Ltd		71%
86	Agriculture New Zealand	82%	86	Good Shepherd College - Te Hepara Pai	7	8%	86	Stott's Cengage Education		18%	86	International Travel College of NZ		71%
87	AMES Training and Resource Centre Ltd	81%	87	International College of Camille	7	8%	87	Vineyard College		17%	87	NZ College of Early Childhood Education		71%
88	Martin-Hautus	81%	88	Samala Robinson Academy Ltd	7	8%	88	Pathways Bible and Mission College		17%	88	DAS International Academy		71%
89	Waikato Institute for Leisure and Sport	81%	89	MSL Training Ltd	7	8%	88	Solomon Group		17%	89	Headquarters Hairdressing Academy Ltd		71%
90	Ruraltec Limited	81%	90	Wellcare Education Limited	7	7%	90	NZ School of Food and Wine Ltd		16%	90	Auckland Hotel & Chefs Training School		70%
91	The College of Future Learning NZ Ltd	81%	91	KAAT Trust	7	7%	91	Computer Power (NZ) Ltd (Spherion)		16%	91	Netcor Campus (NZ Education & Tourism)		70%
92	Wellington Nannies College Limited	81%	92	Academy of Diving Trust	7	6%	92	Elliott Hairdressing Training Centre Ltd		15%	92	Computer Power (NZ) Ltd (Spherion)		70%
93	The Professional Bar & Restaurant School	81%	93	Waikato Institute of Education	7	6%	92	Phlair International College		15%	93	NZ Graduate School of Education Limited		70%
94	New Zealand Management Academies	81%	94	Auckland City Training School	7	6%	94	Corporate Academy Group		15%	94	Anamata PTE - Whakatane		70%
95	Winters School of Hairdressing 2008	81%	95	New Zealand Inst of Fashion Tech Ltd	7	5%	95	AIS St Helens		14%	95	The Cut Above Academy Limited		70%
96	Palmerston North School of Design Ltd	81%	96	Auckland Hotel & Chefs Training School	7	5%	95	Electec National College of Tech Ltd		14%	96	Laidlaw College Incorporated		70%
97	New Zealand Radio Training School	81%	97	Horowhenua Learning Centre	7	5%	95	Nelson Technical Institute Ltd		14%	97	Lotus Holistic Centre		69%
98	Samala Robinson Academy Ltd	80%	98	Ag Challenge Limited	7	4%	95	Te Roopu A Iwi o Te Arawa		14%	98	Electec National College of Tech Ltd		69%
99	Waikato School of Hairdressing Limited	80%	99	Natcoll Design Technology	7	4%	99	National College of Security Personnel		14%	99	Airways Training Centre		69%
100	Maata Waka Enterprises	80%	100	ATC New Zealand	7	4%	100	Netcor Campus (NZ Education & Tourism)		14%	99	NZ School of Food and Wine Ltd		69%
101	New Zealand School of Education Limited	79%	101	Adventure Education	7	4%	101	Crown Institute of Studies		14%	101	Ag Challenge Limited		69%
102	Excel Ministries - Performing Arts	79%	102	The Sir Edmund Hillary Outdoor Pursuits	7	4%	102	Ag Challenge Limited		14%	102	New Zealand Institute of Sport		69%
103	International Pacific College NZ	79%	103	Netcor Campus (NZ Education & Tourism)	7	4%	103	Elite Int School Of Beauty Therapy		13%	103	Ministry Training College Of Nz		68%
104	Catholic Institute of Aotearoa NZ	79%	104	Advance Training Centres	7	4%	103	Waikato Institute of Education		13%	104	New Zealand Welding School		67%
105	Turanga Ararau	79%	105	Going Places Education Ltd	7	4%	105	Samala Robinson Academy Ltd		13%	105	Gestalt Institute of NZ		67%

Disclaimer: The results in this report are generated from data submitted by Tertiary Education Organisations. While efforts have been made to verify the information, the Tertiary Education Commission does not attest to the accuracy or completeness of the results.





Lotus Holistic Centre

Organisation Type: **Private Training Establishment**

Year: 2010



This measure shows the proportion of courses in a given year that are successfully completed.



Completion of **Qualifications**

This measure shows the proportion of students in a given year who complete a qualification.



This measure shows the proportion of students in a given year who progress to study at a higher level after completing a qualification at levels 1 - 4



This measure shows the proportion of students in a given year that complete a qualification or re-enrol at the same tertiary education organisation in the following year.

							quali	ification at levels 1 - 4.			edu	cation organisation in the following year.		
	Median	81%			Median:	75%			Median:	22%			Median:	69%
106	Hungry Creek Art and Crafts School	78%	106	International Travel College of NZ		74%	106	New Zealand Radio Training School		13%	105	Sue's Computer Training Company		67%
107	Whitireia Performing Arts Company Ltd	78%	107	Design and Arts College of NZ Ltd		73%	107	Training For You Limited		12%	107	New Zealand Management Academies		66%
108	MSL Training Ltd	78%	108	Royal Business College Limited		73%	108	Travel Careers & Training Limited		12%	108	Information Technology Training Inst.		66%
109	Ecumenical Board of Theological Studies	78%	109	The Professional Bar & Restaurant School		73%	109	EDENZ Colleges Ltd		12%	109	International College of Camille		66%
110	Bay of Plenty College of Homeopathy Ltd	78%	110	Ellipse Institute		73%	109	School of Business Ltd		12%	110	Winters School of Hairdressing 2008		65%
111	Quantum Education Group QT Limited	77%	111	Turanga Ararau		73%	111	The Professional Bar & Restaurant School		11%	111	Te Whare Wananga O Te Pihopatanga		65%
112	New Zealand Institute of Sport	77%	112	Vineyard College		72%	112	The College of Future Learning NZ Ltd		11%	112	English Teaching College		65%
113	Royal Business College Limited	77%	113	Waikato School of Hairdressing Limited		72%	113	Ruben Blades Hairdressing Academy		11%	113	G & H Training		65%
114	AMS Group Training	77%	114	New Zealand Institute of Sport		71%	114	DAS International Academy		10%	114	MSL Training Ltd		65%
115	The Learning Connexion Limited	77%	115	NZ Graduate School of Education Limited		71%	115	Blueprint for Learning		10%	115	ATC New Zealand		64%
116	Sue's Computer Training Company	77%	116	Excel Ministries - Performing Arts		71%	116	Kyrewood Equestrian Centre Limited		10%	116	Advanced Training Academy Limited		64%
117	Kyrewood Equestrian Centre Limited	77%	117	DAS International Academy		71%	116	Te Ata Hou Trust		10%	117	Hungry Creek Art and Crafts School		64%
118	Gestalt Institute of NZ	77%	118	G & H Training		71%	116	The National School of Aesthetics		10%	118	Aromaflex Academy		64%
119	Raffles College of Design and Commerce	76%	119	School of Business Ltd		70%	119	Waikato Institute for Leisure and Sport		10%	119	North Shore International Academy (NSIA)		63%
120	New Zealand Welding School	76%	120	North Shore International Academy (NSIA)		70%	120	Porse ECE Training (NZ) Limited		9%	120	National College of Security Personnel		63%
121	Phlair International College	76%	121	Praxis		69%	121	AMS Group Training		9%	121	New Zealand Career College Ltd		63%
122	Te Kura Motuhake o Te Ataarangi Inc	76%	122	Sue's Computer Training Company		69%	122	Taruna College		8%	122	CPS Training		63%
123	Avonmore Tertiary Institute	76%	123	Maata Waka Enterprises		69%	123	Air New Zealand Aviation Institute		8%	123	Target Education		62%
124	Wellpark College	76%	124	SAE Institute		68%	124	Premier Hairdressing College Limited		7%	124	Fashion and Faces International		62%
125	Agribusiness Training Limited	76%	125	Community Colleges New Zealand Ltd		68%	125	Horowhenua Learning Centre		7%	125	Action Adventure		62%
126	Quantum Education Group ES Ltd	75%	126	New Zealand Welding School		68%	125	NZ Inst of Electrolysis & Beauty Therapy		7%	126	SAE Institute		62%

Disclaimer: The results in this report are generated from data submitted by Tertiary Education Organisations. While efforts have been made to verify the information, the Tertiary Education Commission does not attest to the accuracy or completeness of the results.





Lotus Holistic Centre

Organisation Type: Private Training Establishment Year: 2010



This measure shows the proportion of courses in a given year that are successfully completed.



Completion of Qualifications

This measure shows the proportion of students in a given year who complete a qualification.

Median: 75%

	Student Pr	ogresss	ion to
~	Higher	Level	Study

This measure shows the proportion of students in a given year who progress to study at a higher level after completing a qualification at levels 1 - 4.



This measure shows the proportion of students in a given year that complete a qualification or re-enrol at the same tertiary education organisation in the following year.

		Median:	81%
		ouium	
127	Design and Arts College of NZ Ltd		75%
128	DAS International Academy		75%
129	Advance Training Centres		75%
130	Natcoll Design Technology		75%
131	Academy Group (NZ) Limited		75%
132	SAE Institute		75%
133	Going Places Education Ltd		74%
134	Aronui Technical Training Centre		74%
135	Te Roopu A Iwi o Te Arawa		74%
136	Auckland Hotel & Chefs Training School		74%
137	ATC New Zealand		74%
138	Quantum Education Group Limited		74%
139	G & H Training		74%
140	Pacific Training Institute (PTI)		74%
141	Horowhenua Learning Centre		73%
142	Metro Training Services (MTS)		73%
143	Advanced Training Academy Limited		73%
144	Elite Int School Of Beauty Therapy		73%
145	Elliott Hairdressing Training Centre Ltd		71%
146	Alphacrucis Limited		71%

%			wedian:	75%
%	127	New Zealand Tertiary College Limited		68%
%	128	Gestalt Institute of NZ		68%
%	129	Queenstown Resort College		68%
%	130	Mara Marketing Limited		67%
%	131	Success Maker Education Centre		67%
%	132	Patricks School of Hairdressing Limited		65%
%	133	The Hairdressing Academy & Col of Beauty		65%
%	134	BEST Pacific Institute of Education Ltd		65%
%	135	Academy Group (NZ) Limited		64%
%	136	New Zealand Skydiving School Ltd		64%
%	137	Trade Education Limited		64%
%	138	Learning Post Ltd		64%
%	139	Quantum Education Group QT Limited		63%
%	140	CPS Training		63%
%	141	Fairview Educational Services Limited		63%
%	142	Te Kura Motuhake o Te Ataarangi Inc		62%
%	143	Te Ata Hou Trust		62%
%	144	Fashion and Faces International		61%
%	145	Quantum Education Group Limited		61%
%	146	NZ School of Food and Wine Ltd		60%
%	147	Raffles College of Design and Commerce		60%

		Median:	22%
127	Mr Barber Training Centre		6%
128	Chubb Training Solutions		6%
129	Wellcare Education Limited		6%
130	Auckland Hotel & Chefs Training School		5%
131	Ashton Warner Nanny Academy		5%
132	The Nanny Centre NZ		4%
133	Community Colleges New Zealand Ltd		4%
134	NZ School of Outdoor Studies Limited		4%
135	Mahurangi Technical Institute		4%
136	Ellipse Institute		3%
137	Alpha Training Centre		0%
137	Carey Baptist College		0%
137	Construction Trade Training Unit		0%
137	G & H Training		0%
137	International College of Camille		0%
137	KAAT Trust		0%
137	New Zealand School of Radio Limited		0%
137	The Sir Edmund Hillary Outdoor Pursuits		0%
137	Trade Education Limited		0%

		Median:	69%
127	New Zealand Skydiving School Ltd		62%
128	Vineyard College		61%
129	Trinity Methodist Theological College		61%
130	Auckland City Training School		61%
131	Maata Waka Enterprises		60%
132	Waikato Institute for Leisure and Sport		60%
133	Training For You Limited		60%
134	The Learning Connexion Limited		60%
135	Raffles College of Design and Commerce		60%
136	Palmerston North School of Design Ltd		59%
137	Adventure Education		59%
138	NZ College of Massage		58%
139	Waikato School of Hairdressing Limited		58%
140	Mara Marketing Limited		58%
141	Tectra Limited		57%
142	Avonmore Tertiary Institute		57%
143	Construction Trade Training Unit		57%
144	Quantum Education Group QT Limited		56%
145	Fairview Educational Services Limited		56%
146	Polyethnic Institute of Studies		56%
147	School of Business Ltd		54%

Disclaimer: The results in this report are generated from data submitted by Tertiary Education Organisations. While efforts have been made to verify the information, the Tertiary Education Commission does not attest to the accuracy or completeness of the results.

Cutoff Type: Closed Date Effective: 16 July, 2011 Date/Time Created: 24/08/2011 - 03:59

Report Name: TEC-008308-2010-G001-Educational_Performance_Indicators-20110716_closed.pdf Report Version: 2

Page Title: Educational Performance & Contextual Information

147 Lotus Holistic Centre





Lotus Holistic Centre

Organisation Type: Private Training Establishment Year: 2010



This measure shows the proportion of courses in a given year that are successfully completed

Median:



Completion of Qualifications

This measure shows the proportion of students in a given year who complete a qualification.

81%		Median:	75%
70%	148	Quantum Education Group ES Ltd	59%
70%	149	Bethlehem Institute Limited	59%
70%	150	Elite Int School Of Beauty Therapy	59%
69%	151	Workforce Development Limited	59%
69%	152	Te Roopu A Iwi o Te Arawa	59%
69%	153	Metro Training Services (MTS)	58%
69%	154	Pacific Training Institute (PTI)	58%
69%	155	Target Education	58%
69%	156	ACE Development	56%
69%	157	Institute of Applied Learning Limited	56%
68%	158	Laidlaw College Incorporated	56%
68%	159	Training For You Limited	55%
67%	160	Polyethnic Institute of Studies	55%
67%	161	Rapu Ki Rua Institute	54%
66%	162	Catholic Institute of Aotearoa NZ	54%
65%	163	Naturopathic College of New Zealand	54%
65%	164	Martin-Hautus	53%
65%	165	International Pacific College NZ	50%
65%	166	Te Wananga Takiura	50%
65%	167	Palmerston North School of Design Ltd	50%
64%	168	Phlair International College	49%



This measure shows the proportion of students in a given year who progress to study at a higher level after completing a qualification at levels 1 - 4.



This measure shows the proportion of students in a given year that complete a qualification or re-enrol at the same tertiary education organisation in the following year.

Median: 69% Pacific Training Institute (PTI) 54% Taranaki Educare 54% Martin-Hautus 53% Workforce Development Limited 53% Bay of Plenty College of Homeopathy Ltd 53% Quantum Education Group Limited Royal Business College Limited 52% Alphacrucis Limited 51% Going Places Education Ltd 51% Te Roopu A lwi o Te Arawa 50% Whitireia Performing Arts Company Ltd 50% The Professional Bar & Restaurant School 49% Aperfield Montessori Trust 49% South Pacific College of Nat Therapies 49% Patricks School of Hairdressing Limited 48% Ecumenical Board of Theological Studies 48% Quantum Education Group ES Ltd 47% Good Shepherd College - Te Hepara Pai 47% Metro Training Services (MTS) 45% Agribusiness Training Limited AMS Group Training

Disclaimer: The results in this report are generated from data submitted by Tertiary Education Organisations. While efforts have been made to verify the information, the Tertiary Education Commission does not attest to the accuracy or completeness of the results.

Cutoff Type: Closed Report Name: TEC-008308-2010-G001-Educational Performance Indicators-20110716 closed.pdf Page Title: Educational Performance & Contextual Information Date Effective: 16 July, 2011 Date/Time Created: 24/08/2011 - 03:59

148 Hair to Train

152 KAAT Trust

149 Te Ata Hou Trust

150 Ag Challenge Limited

151 Patricks School of Hairdressing Limited

154 NZ School of Food and Wine Ltd

157 Naturopathic College of New Zealand

159 Community Colleges New Zealand Ltd South Pacific College of Nat Therapies

Headquarters Hairdressing Academy Ltd

158 Workforce Development Limited

162 Construction Trade Training Unit

164 School of Business Ltd Adventure Education

167 Crown Institute of Studies

International College of Camille

Polyethnic Institute of Studies

168 Fairview Educational Services Limited

Rapu Ki Rua Institute

156 Learning Post Ltd

BEST Pacific Institute of Education Ltd





Lotus Holistic Centre

Organisation Type: Private Training Establishment Year: 2010



This measure shows the proportion of courses in a given year that are successfully completed.

169 International Travel College of NZ

The Hairdressing Academy & Col of Beauty

174 Te Whare Wananga O Te Pihopatanga

179 Computer Power (NZ) Ltd (Spherion)

181 The NZ School of Travel & Tourism

Waikato Institute of Education

Ruben Blades Hairdressing Academy

Institute of Applied Learning Limited

Waikato Centre for Herbal Medicine Ltd

175 Fashion and Faces International

170 Taranaki Educare

171 NZ College of Massage

172 Training For You Limited

176 Aromaflex Academy

178 CPS Training

180 PEI

189 ICA

177 Mara Marketing Limited

Onsite Education

186 Stott's Cengage Education

188 Framework Solutions Limited



Completion of Qualifications

This measure shows the proportion of students in a given year who complete a qualification.

Median:	81%		Median:	75%
	64%	169	Computer Power (NZ) Ltd (Spherion)	49%
	63%	170	Agribusiness Training Limited	48%
	63%	171	Lotus Holistic Centre	48%
	61%	172	Crown Institute of Studies	47%
	60%	173	Alphacrucis Limited	46%
	60%	174	South Pacific College of Nat Therapies	46%
	59%	175	New Zealand College of Chiropractic	43%
	58%	176	Onsite Education	42%
	57%	177	PEI	42%
	55%	178	Electec National College of Tech Ltd	41%
	53%	179	Nelson Technical Institute Ltd	40%
	52%	180	Framework Solutions Limited	36%
	50%	181	Aperfield Montessori Trust	35%
	50%	182	AMS Group Training	26%
	47%	183	Ecumenical Board of Theological Studies	23%
	47%	184	Ruben Blades Hairdressing Academy	23%
	46%	185	Waikato Centre for Herbal Medicine Ltd	17%
	46%	186	Te Whare Wananga O Te Pihopatanga	16%
	45%	187	The NZ School of Travel & Tourism	16%
	45%	188		
	44%	108	Chubb Training Solutions	15%

Auckland College of Classical Homeopathy



This measure shows the proportion of students in a given year who progress to study at a higher level after completing a qualification at levels 1 - 4.



This measure shows the proportion of students in a given year that complete a qualification or re-enrol at the same tertiary education organisation in the following year.

The Hairdressing Academy & Col of Beauty 43% Waikato Centre for Herbal Medicine Ltd 43% 43% 171 NZIH Catholic Institute of Aotearoa NZ 41% Waikato Institute of Education 40% Ruben Blades Hairdressing Academy Crown Institute of Studies 40% Success Maker Education Centre 40% Onsite Education 38% Naturopathic College of New Zealand 35% Stott's Cengage Education 33% Nelson Technical Institute Ltd 33% Institute of Applied Learning Limited 31% Learning Post Ltd 30% The Sir Edmund Hillary Outdoor Pursuits 30% Framework Solutions Limited 29% Chubb Training Solutions 29% Ellipse Institute 28% 187 27%

189 The NZ School of Travel & Tourism

Disclaimer: The results in this report are generated from data submitted by Tertiary Education Organisations. While efforts have been made to verify the information, the Tertiary Education Commission does not attest to the accuracy or completeness of the results.

Cutoff Type: Closed Date Effective: 16 July, 2011 Date/Time Created: 24/08/2011 - 03:59

24%





Lotus Holistic Centre

Organisation Type: Private Training Establishment

Year: 2010



This measure shows the proportion of courses in a given year that are successfully completed.

		Median:	81%
190	Trade Education Limited		38%
191	Auckland College of Classical Homeopathy		33%
192	NZ Career College (2010) Limited		32%
193	Chubb Training Solutions		15%



This measure shows the proportion of students in a given year who complete a qualification.

Ď			Median:	75%
ó	189	ICA		0%
ó	189	NZ Career College (2010) Limited		0%
ó	189	Occupational Safety Management (NZ) Ltd		0%
ó	189	Trinity Methodist Theological College		0%



This measure shows the proportion of students in a given year who progress to study at a higher level after completing a qualification at levels 1 - 4.



This measure shows the proportion of students in a given year that complete a qualification or re-enrol at the same tertiary education organisation in the following year.

	Median	: 69%
190	ICA	4%
191	Auckland College of Classical Homeopathy	1%
192	Directions Appearance Technology Trainin	0%
192	MASTERS Institute	0%
192	NZ Career College (2010) Limited	0%
192	Occupational Safety Management (NZ) Ltd	0%
192	Wellington Performing Arts Centre Limite	0%

Disclaimer: The results in this report are generated from data submitted by Tertiary Education Organisations. While efforts have been made to verify the information, the Tertiary Education Commission does not attest to the accuracy or completeness of the results.